IQ ModularTM The most comprehensive range of infrastructure for your broadcast or media business



Introduction

IQ Modular

SAM's IQ Modular technology is ideally placed to offer the future proof solution that you require. As the HD and UHD digital rollout gathers pace, customers are looking to protect their investments by ensuring they are capable of supporting not only the HD 1.5Gbps standards of today, but future progressive video formats such as 1080p50/59 3Gbps standards.

By introducing a broader range of 3G/HD/SD products based on the latest audio and video process interfacing technology IQ

Modular is ideally placed to offer the future proof solution that you require.

Plus the added choice of multi-channel fiber optic or integrated fiber solutions frees you from the limitations of copper infrastructure and enables you to work with coax and fiber in planning cost effective HD expansion and 3G signal delivery.

Including a host of video processing features such as format conversion, synchronization, agile input switching and metadata handling along with the comprehensive monitoring and control offered by RollCall, IQ provides a reliable, cost-effective base for all infrastructure requirements.

Audio is also comprehensively handled with standard features such as embedding, de-embedding, channel routing, downmixing and delay catered for alongside more advanced multichannel functions such as Dolby E/D encoding or decoding, stereo to 5.1 surround sound upmixing and loudness control to CALM and EBU-R128 standards.



Designed to support the most demanding mission critical applications in the media and broadcast industry, and built on more than 20 years of engineering excellence the IQ Modular range from SAM comprises more than 400 modules which boast:

- Fully hot swappable, flexible architecture
- 3G & UHD-4K integration
- · Advanced audio handling
- Integrated fiber
- Facility wide control, monitoring and QC
- 16 Modules in 3RU with full redundancy
- Over 250,000 modules in service globally



Range Overview

Capable of performing a wide range of video and audio processing tasks from synchronization, audio embedding / de-embedding through to high quality format conversion for HD/ SD-SDI signals, or Dolby Encoding / Decoding for audio signals the IQ Modular range offers you an expandable feature set with the versatility to adapt to your changing business demands.

Cross Compatible Architecture

Available in 1RU and 3RU the IQ Modular frames provide excellent product power density and enable complete redundancy from power, to cooling, to communications. All IQ Modular enclosures and modules are cross compatible, protecting your investment throughout the life of your media and broadcast infrastructure.

Built in Intelligence

All card settings are stored on-board the module, so once set up they can be used in any part of the system without further adjustment. SAMs RollMechanic application enables further set-up simplicity through it's use of cloning module settings to multiple modules of the same type in the system.

3G Ready

Not yet ready to go 3G but want to protect your investment? No problem all 3G compatible modules are available for the same price as their HD predecessors ensuring a seamless transition to 1080p operations when your schedule demands it.

Advanced Audio Processing

Audio is comprehensively handled with standard features - such as embedding, de-embedding, channel routing, downmixing and delay – alongside more advanced multi-channel functions such as Dolby E/D encoding or decoding, stereo to 5.1 surround sound upmixing, and loudness.

Integrated Fiber

In addition to a wide range of high density multi-channel 1080p / 3Gbps fiber modules the IQ Modular range also offers integrated fiber solutions freeing you from the limitations of copper infrastructure and enabling you to work with coax and fiber in planning cost effective HD expansion and 1080p / 3Gbps signal delivery.




Advanced Control and Monitoring

Not only does the IQ Modular range include built in control and monitoring as standard, it is also the only modular solution on the market to offer full SNMP control and monitoring compliance on every module, delivering the most advanced control and monitoring solution across your entire media and broadcast workflow.

Automated QC

Hyperion is a new generation of monitoring and control designed to assist operators monitor content more efficiently and ensure contractual and legal obligations are met. Hyperion's content monitoring aspects of Stillish & Blackish are measuring whether the content is viewable and contains enough motion to be valid. These parameters combined with audiomonitoring and metadata validation provide an automated means of content QC allowing true monitoring by exception.



Apperion QC on screen monitoring display

Contents

IQ Modular Introduction	2 2
IQ Applications	9
Frames & Hardware	15
IQH3B IQ 3U Modular Enclosure	16
IQH1A IQ 1U Modular Enclosure	18
IQH1P IQ 1U Passive Modular Enclosure	19
RPAN Router Control Panel	21
RollPod 3U Configurable Control Panel	22
RollPod 1U Configurable Control Panel	24
IQSPI00 Serial Port Interface with RollNet	26
IQGP100-04 Configurable General Purpose Interface	27
RollUSB RollCall USB Interface Unit	28
Network Management Solutions	29
Control & Monitoring Bringing Peace of Mind to Broadcast Operations	30
RollMap Infrastructure Management System for Broadcast Operations	34
RollSNMP Monitor SNMP Compliant Agents from other Vendors within RollMap	36
RollMIDSRV RollCall Middleware Services - System Logging and Monitoring Services for RollCall	38
RollCall Control Panel - Windows PC Based Configuration and Control	40
RollMechanic RollCall Network Managment Tool	41
Intelligent Monitoring	43
Hyperion - Bringing Human Intelligence to Automated Broadcast Monitoring	44
IQHIP10 3G/HD/SD-SDI Hyperion Intelligent Processor Module	48
Media Biometrics - Tracking Content – The Power Of Media Biometrics	52
IQSAM00 3G/HD/SD-SDI Signal Assurance Module	56
IQMBG80 8 Channel 3G/HD/SD-SDI Media Biometrics Generator	60
IQQSM00 3G/HD/SD-SDI Quad Split Monitor	62
IQASI82 Dual ASI Transport Stream Monitor and Switch	64
IQDBT105 DVB-T2 & DVB-T Monitoring Receiver	66
SD-HD Conversion	69
IQMCC30 3G/HD/SD-SDI Motion Compensated Frame Rate Converter	70
IQUDC34 3G/HD/SD-SDI Universal Up, Down and Cross Converter	74
IQQMD00 Quad-link-SDI Down Converter for Ultra HD Signals	79
IQDNC30 3G/HD-SDI Down Converter with Frame Synchronizer	81
IQDNC00 3G/HD/SD-SDI Down Converter with Synchronizer	85
IQDNC31 Dual Channel 3G/HD-SDI Down Converter with Frame Synchronizer	89
IQDNC32 3G/HD/SD-SDI Down Converter with AES I/O	93
IQDNC33 3G/HD/SD-SDI Dual Down Converter with AES I/O IQDNC34 Dual Channel 3G/HD-SDI Down Converter with Analog Outputs	97
IQDNC34 Dual Charmer 3G/HD-3DI Down Converter with Analog Monitoring Outputs	102 106
IQUPC30 SDI Upconverter with Frame Synchronizer	110
IQUPC00 HD/SD-SDI Up Converter with Synchronizer	114
IQUPC31 Dual Channel SDI Upconverter with Frame Synchronizer	118
IQUPC32 3G/HD/SD-SDI Up Converter with AES I/O	122
IQUPC33 3G/HD/SD-SDI Dual Up Converter with AES I/O	126
IQUPC01 HD/SD-SDI Up Converter with Synchronizer and Analog Interfacing	131
IQUDC30 3G/HD/SD-SDI Up, Down and Cross Converter	135
IQUDC10 3G/HD/SD-SDI Up, Down and Cross Converter with Synchronizer	139
IQUDC12 3G/HD/SD-SDI Up, Down and Cross Converter with Sync and AES I/O	143
IQUDC31 Dual Channel 3G/HD/SD-SDI Up, Down and Cross Converter	147
IQUDC32 3G/HD/SD-SDI Up, Down and Cross Converter with AES I/O	151
IQUDC33 3G/HD/SD-SDI Dual Up, Down and Cross Converter with AES I/O	155

Contents

Fiber		16
IG	GBE40/80 Ethernet Fiber Converter with 4/8 Port Switch	162
	OSY10 3G/HD/SD-SDI Utility Frame Synchronizer with Fiber Interfacing	164
IG	OSY30 3G/HD/SD-SDI Frame Synchronizer with Fiber Interfacing	169
IG	OTR32 3G/HD/SD-SDI Flexible Fiber Optic Interfacing Module	173
IG	RFDA30 3G/HD/SD-SDI Re-clocking Distribution Amplifier with Fiber I/O	17
IG	RFDA31 Dual Channel 3G/HD/SD-SDI Re-clocking Distribution Amplifier with Fiber I/O	179
IG	OTX80-84 3G/HD/SD-SDI Multi-Channel Fiber Transmitter	182
IG	ORX80 3G/HD/SD-SDI Multi-Channel Fiber Receiver	184
IG	OTR40-45 3G/HD/SD-SDI Multi-Channel Fiber Transceiver	18
	CWM09-16 Fiber Optic Coarse Wave Division Multiplexer Module	189
IG	PFS22/24 Dual and Quad 1 x 2 Fiber Optic Splitter Modules	19
	RPFS41-43 Single, Dual and Triple 1 x 4 Fiber Optic Splitter Modules	193
IG	NPFC21-23 Single, Dual and Triple 2 x 2 Fiber Optic Coupler Modules	19
Synchro	onizers	19
	SYN33 3G/HD/SD-SDI Frame Synchronizer with advanced audio processing	198
	SYN30 3G/HD/SD-SDI Frame Synchronizer with Embedded Audio Processing	202
	SYN10 3G/HD/SD-SDI Frame Synchronizer	20
	SYN31 Dual 3G/HD/SD-SDI Frame Synchronizer with Embedded Audio Processing	208
	SYN11 3G/HD/SD-SDI Dual Channel Frame Synchronizer	212
IG	SYN00 SDI Frame Synchronizer with Embedded Audio Processing	21
IG	MUX10/12 8 Channel Digital Audio Embedder with Synchronizer	217
IG	DMX10/12 SDI Synchronizer and 8 Channel AES De-embedder	22
IG	DMX20 Frame Synchronizer with 4 Channel Analog Audio De-embedder	22
Embed	ded Audio	22
	MUX33 3G/HD/SD-SDI Embedder and Frame Synchronizer with AES/EBU and Analog Audio Inputs	228
	MUX30 3G/HD/SD-SDI Embedder for 8 AES/EBU Audio Streams	232
	MUX31 3G/HD/SD-SDI Embedder for 4 AES/EBU Audio Streams	23
	MUX32 Dual 3G/HD/SD-SDI Embedder for 4 AES/EBU Audio Streams	238
	MUX34 3G/HD/SD-SDI Embedder for 8 Analog Audio Channels	242
	MUX60/61 Universal Audio Embedder	24
IG	DMX33 3G/HD/SD-SDI De-embedder and Frame Sync with AES/EBU and Analog Audio Outputs	248
IG	DMX30 3G/HD/SD-SDI De-embedder for 8 AES/EBU Audio Streams	252
IG	DMX31 3G/HD/SD-SDI De-embedder for 4 AES/EBU Audio Streams	25
IG	DMX32 Dual 3G/HD/SD-SDI De-embedder for 4 AES/EBU Audio Streams	258
IG	DMX34 3G/HD/SD-SDI De-embedder for 8 Analog Audio Channels	262
IG	RBRK30 3G/HD/SD-SDI Re-embedder for 4 AES/EBU Audio Streams	26
Distribu	tion	269
IG	MDA00 HD/SD-SDI Monitoring Down Converter & Distribution Amplifier	270
	SDA35 Dual Channel 3G/HD/SD-SDI Reclocking Distribution Amplifier with selectable outputs	272
	SDA30 Dual Channel 3G/HD/SD-SDI Re-clocking Distribution Amplifier with RollCall	27
IG	SDA32 3G/HD/SD-SDI Re-clocking Distribution Amplifier with RollCall	27
IG	SDA31 Dual Channel 3G/HD/SD-SDI Equalizing Distribution Amplifier	278
IG	SDA33 3G/HD/SD-SDI Fan-out Distribution Amplifier	279
IG	SDA34 Triple Channel 3G/HD/SD-SDI Reclocking Distribution Amplifier with RollCall	280
IG	SDA10/11 Reclocking SD-SDI Distribution Amplifier	282
IG	VDA00/01 Analog Video Distribution Amplifier with RollCall Control	28
	VDA02/03 Analog Video Distribution Amplifier	28
	AES00 Single/Dual Stream AES/EBU Distribution Amplifier	289
	ADA00 Single/Dual Channel Analog Audio Distribution Amplifier	292
	ADA01 Analog Audio Distribution Amplifier - 2 x 7 Outputs	294
IG	ADBBG Multi-standard Analog Black Burst Generator with Genlock	29

Contents

Video Processing	299
IQDLY30 3G/HD/SD-SDI Video Delay Module	300
IQLOG00 HD/SD-SDI Logo Inserter	302
IQDSK00 HD/SD-SDI Linear Keyer	305
Audio Processing	309
IQDBD00/01 HD/SD-SDI 16 Channel AES/EBU Re-embedder with Dolby E/D Decoder	310
IQDBE00-03 HD/SD-SDI 16 Channel AES/EBU Re-embedder with Dolby E/D Encoder	314
IQEAS00 3G/HD/SD-SDI Embedded Audio Shuffler and Processor	317
IQDLY20/21 AES and Analog Audio Delay and Shuffler Module	320
Analog/Digital Conversion	323
IQDEC02 Golden Gate Decoder, Sync, Audio Embedder with Noise Reduction and Aux SDI Input	
– 12 bit	324
IQDEC04 Golden Gate Decoder, Synchronizer with Noise Reduction – 12 bit	328
IQDMSES Multi-standard (PAL/PAL-N/ PAL-M/NTSC/SECAM) Encoder with Synchronizer - 12 bit	331
IQDAVM Video and Audio Monitoring Encoder	333
IQDSDES Monitoring Encoder and Distribution Amplifier	336
IQAAD00 4 Channel Audio Analog to Digital Converter	338
IQDAA00 4 Channel Digital to Analog Audio Converter	340
Routing	343
IQHCO30 3G/HD/SD-SDI Signal Protection Module	344
IQHCO31 3G/HD/SD-SDI Synchronized Signal Protection Module	347
IQASI25 ASI Transport Stream Switch and DA	350
IQDCO SDI Changeover Switch	352
IQACO Analog Video Changeover Switch	354
IQSRT00 HD/SD-SDI 5 x 2 Router	356
IQSRT10 HD/SD-SDI 8 x 2 Router	358

Blank Page

IQ Applications

An elegant solution to modern day content workflow and control.

Addressing your needs:

SAM offers a range of over 400 IQ modules with different levels of functionality at price points to suit every application:

Multi-feature integration

These modules incorporate many common features on a single card. Resulting in the need for a reduced number of cards per installation as well as the benefits of the associated overhead savings.

Single function

Simple to operate, well featured with an excellent cost /performance ratio.

Cost sensitive

Offering basic functionality in either single channel format or dual channel for space constrained applications.

Advanced Audio Processing

Providing multi-channel audio signal processing and manipulation

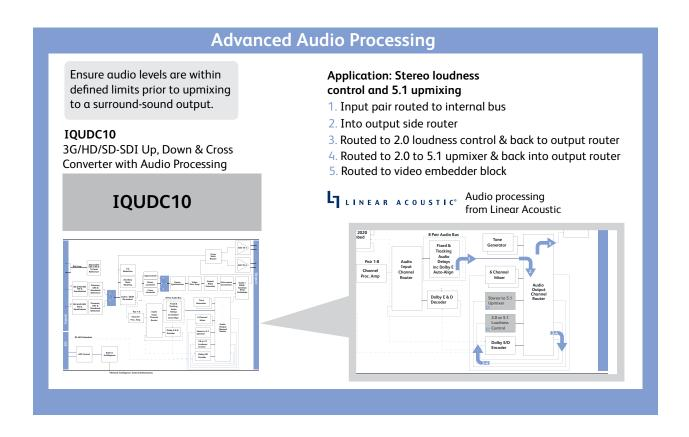
The best HDTV broadcasts combine great picture quality with high resolution audio in order to bring those pictures to life. To this end, providing tools for repurposing content to maximize it's future value and potential is a key focus of the new IQ range of video and audio processing modules.

Based around a set of flexible audio routers, SAM uses proven technology developed by Linear Acoustic, a leader in this field, to enable audio upmixing and loudness control to ensure your HD transmissions contain the best high quality surround-sound at the correct levels.

Variations in loudness between programs and stations is a well known issue. Not only is the problem found during programs – the issue of loud commercials, where volume levels jump during commercial breaks, is a common complaint amongst digital television viewers and can even drive them away from a channel.

The solution is monitoring of channel output, however in today's cost-concious business environment there is little scope to provide appropriate levels of staffing to monitor and control audio levels manually. There exists a requirement for intelligent technologies that can address the issue as part of a wider scale transmission system.

In addition, there is the question of stereo versus multichannel sound. Most SD programs contain stereo audio channels and so when upconverting this video content to HD, to provide the best viewing experience, the audio should also be converted (or upmixed) to provide a 5.1 surround sound mix.



In this example we have an embedded feed that has a stereo audio source which we need to ensure remains below our house loudness limit, but as we are upconverting the feed to HD we want to transmit in 5.1 surround sound to give our viewers that high quality video and audio experience.

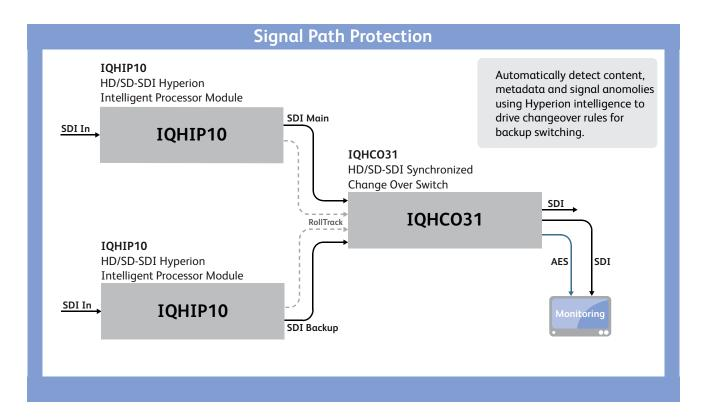
Using the IQUDC10 module, we can route the audio through the unit to the output side router, then round to the stereo loudness block where we can monitor and control the loudness level (loudness values can be monitored and reported over the RollCall network to a Centra monitoring system if required).

From the loudness block we can route the signal to the upmixing block where it will be detected as a stereo source and upmixed to surround sound 5.1 signals. This output can then be routed to the audio embedders for re-embedding into the video signal.

This is just one example of many applications where the IQUDC10 platform provides an effective solution. There are currently 12 products on the IQUDC10 platform including synchronizers, embedders, de-embedders and a host of format converters.

Signal Protection Solutions

Ensuring your valuable content stays on-air



For a broadcaster or service provider keeping the content on-air regardless of any issues that may occur is of the utmost importance. Both customer satisfaction and revenue can depend on it and in some cases penalty charges may apply if content is offline for more than a certain amount of time. Ensuring that these critical signals are adequately protected becomes a fundamental part of every system design and SAM provides a range of products that not only meet these requirments but can take them to the next level.

This application shows how the IQHIP10 Hyperion content monitoring module can be used in conjunction with the IQHCO31 signal protection module to provide an increased level of signal quality assurance (QA) and an automated changeover trigger via background intelligence from RollTrack messaging.

The IQHCO31 module uses a powerful automated rules engine to monitor both the main and backup inputs for signal integrity.

It will perform either an instant or time delayed change over to the back up source should an error or failure occur in the main signal.

This delayed change over feature can be very important for customers who want to ignore glitches and only change over when a serious signal problem occurs. Timings can be independently set for failure and error conditions, meaning that the operator can change instantly on an input loss condition but delay if there are CRC errors, for example.

When combined with the IQHIP10 module much more subtle signal parameters such as video levels and motion, audio level and phase or type, and metadata values such as wide screen signalling, closed caption or timecode can be monitored. The IQHCO31 module can then be triggered by Rolltrack events to enable automated back up control. This function is included within the rules engine and so can run side-by-side with the on-board automated operation or GPI trigger inputs.

The IQHCO31 features a clean switching operation with independent input signal delays. This enables the operator to delay the back up path in order to allow for any extra processing on the main signal.

SDI and AES monitoring outputs are available to either monitor the main path selection, or to check the integrity and suitability of the back up chain.

A cost-effective basic switching version called IQHCO30 is also available for emergency switching applications.

Flexible Fiber Infrastructure

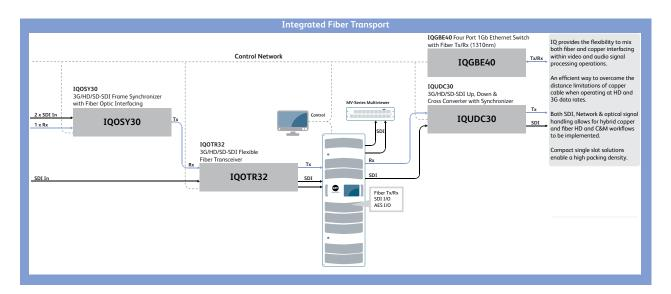
Ideally suited to multi-format workflows

As facilities are re-designed for HD workflows efforts are made to ensure that future standards and signal types can be catered for, such as 3Gbps SDI, Dolby compressed audio and 3D, and the additional metadata requirements that go along with these.

With HD and 3G signals, transport over standard copper cabling is limited to fairly short distances and so moving to a fiber based infrastructure provides an efficient way of alleviating these limitations both within a facility and for more remote operations.

This has resulted in the development of hybrid coax (copper) and fiber infrastructures along the broadcast signal chain leading to more demanding interfacing requirements. At SAM, this application area is a focus for our drive to integrate and include fiber optic signal handling in the IQ range.

To this end, the new IQ processing platforms have the option to add fiber interfacing with the inclusion of a submodule that allows connection with a fiber SFP rear panel. This alleviates the need for a dedicated fiber conversion module and so saves infrastructure space and cost.



The first example of this is the IQOSY30 frame synchronizer. Based on the SAMs proven synchronizer technology, this module provides the same video and audio processing feature set with the additional flexibility of fiber inputs and/or outputs.

Intelligent re-profiling of the PCB has allowed this unit to retain it's single slot width whilst adding the new fiber interfacing functionality.

Another example is our new flexible fiber optic transceiver - the IQOTR32. Designed to fit around SDI routers, it enables the flexibility to provide either copper or fiber inputs to be switched to both copper and fiber outputs. This means that local signals can be sent over copper, to/from the existing router, whilst more remote areas can be reached or received over the fiber network.

For all these IQ modules, various types of fiber SFP plugin can be installed in the rear panel to provide fiber transmitting, receiving, or both in order to provide our customers with maximum flexibility.

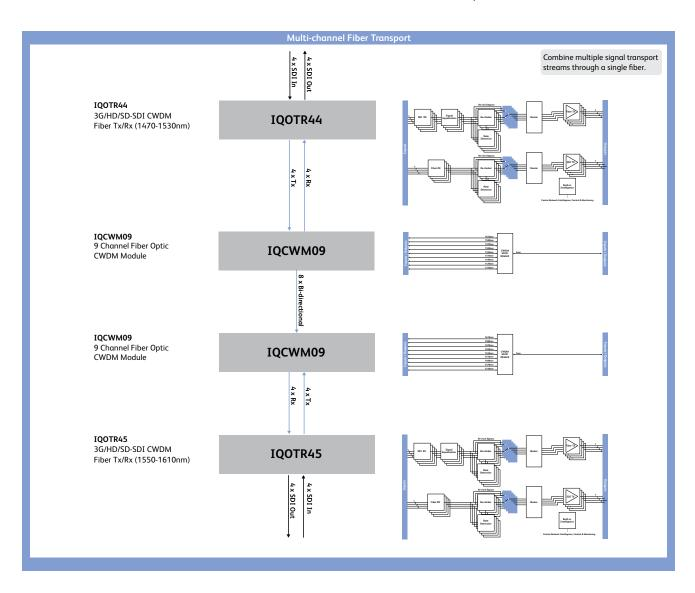
Multi-Channel Fiber Transport

Providing Compact and Efficient Signal Distribution

Continuing with the fiber theme, another popular application combines a number of signals into a single fiber for transmission between sites, or between buildings. SAM has a range of new IQ modules that will allow video signals to be converted into CWDM (complex wave division multiplexed) fiber signals that can include up to 16 channels in a single fiber.

Featuring transmitter, receiver and transceiver modules, there will be a number of converter and combiner modules to allow several levels of CWDM functionality from 9, 10 to 16 channels for both single and bi-directional transport of SDI signals.

Alternatively these modules can be fitted with fiber SFP plug-in transmitters of the same wavelength to enable multiple signal transport from a single card (up to 8 SDI streams per module) for applications where HD/3G signals need to move significant distances, for example between floors within a facility.



Blank Page

Frames & Hardware

A key requirement for any modular system is the ease with which the desired combination of functions can be achieved. Limitations on how modules can be housed and restrictions on how they can be combined represent unnecessary problems for the system integrator. For this reason, the IQ Modular range has been designed to provide the maximum degree of flexibility and freedom from constraints.

IQH enclosures offer industry leading, high-density delivery of modular solutions. The enclosures are available in two sizes: 1U accepting up to four modules and 3U accepting up to 16 modules. Full SNMP control and monitoring of all RollCall enabled modules is included via Ethernet. Dual-redundant power supply options are available without any loss of capacity, and all enclosures feature integral cooling.

A passive 1U enclosure, IQH1P, housing up to 6 modules is also available for cost effective housing of passive fiber optic splitter and combiner modules.

Alongside the enclosures sits a wide range of configurable hardware control panel options including RollPod a fully user configurable control panel ideally suited to IQ Modular control and configuration in operational environments when interfacing to RollCall enabled equipment.

IQH3B

IQ 3U Modular Enclosure


IQH3B enclosures offer industry leading, high-density delivery of modular solutions. The 3U rack unit accepts up to 16 modules, and has dual redundant PSUs and cooling fans. Analog reference signals can be distibuted through the enclosures via 2 connections that can be independently selected by the installed modules. RollCall control and monitoring is included as standard using a Gateway control card that has it's own module style rear connector, thus providing a future proof upgrade path as communication standards evolve. Full SNMP control and monitoring functionality is also available over Ethernet.



Features

- 16 single or 8 double width modules (or any combination)
- Integrated web browser based RollCall configuration and control
- SNMP Control and Monitoring of ALL RollCall enabled IQ modules as standard
- Dual redundant network architecture over Ethernet and RollNet enables mission critical control applications to function even if a complete network failure occurs
- Plug-in gateway communications card to enable RollCall via RollNet, R\$232/485/422 and RollCall over TCP/IP control, with support for upgradeable connectivity to handle future communication standards
- 2 x analog reference signal distribution for dual standard (Bi-Level or Tri-Level), dual video standard (SD or HD), and reference redundancy applications (Note: Only applicable to modules with -B order codes)
- Hot swappable redundant power supplies with PSU status reporting through GPIs on the Gateway control card rear panel
- Optimum use of rack space frames do not require any additional ventilation spacing
- Dual redundant in-service removable fan unit
- Variable fan speed, dependent upon load and ambient temperature
- Full chassis monitoring, including Inlet and Outlet temperature, fan condition and module status
- Full CE and UL compliance

Order codes



IQH3B-S-0

Enclosure with Single PSU and Ethernet/SNMP Compatible RollCall Gateway Card. 16 module slots.

IQH3B-S-P

Enclosure with Dual Redundant PSU and Ethernet/SNMP Compatible RollCall Gateway Card. 16 module slots.

Accessory

IQH3B-PSU

Single PSU as cold spare or upgrade to Dual PSU configuration.

Accessory

IQH3B-FAN

Dual Fan unit for use as cold spare or replacement

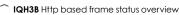
Accessory

IQH3B-E-GATEW

Ethernet/SNMP compatible RollCall Gateway card for IQH3B enclosures.

Note: Although IQ modules are interchangeable between enclosures, their rear panels are enclosure specific. Code 'A or B' order codes may be used when installing modules in the IQH3B enclosure. Code 'A' order codes must be used when installing modules in the IQH3A enclosures.







☐ IQH3B Web browser based Java RollCall control panel

IQH3B

IQ 3U Modular Enclosure

Technical Specification

Inputs, Outputs and Controls

Inputs/Outputs

RollCall remote control BNC connector

RS422/485/232 remote

ontrol 9-pin D-type connector

RollCall/SNMP over

TCP/IP 10/100 baseT Ethernet

Preset Controls

Unit address code set

switches 2 Hex switches 0 to F

Communications

mode switch Select RS232, RS485 or RS422 interface

Additional Controls via RollCall Remote

Control System

Full Control via web browser based Java RollCall control panel (available from chassis), any hardware RollCall control surface or standard RollCall Control Panel PC Application.

Specifications

Module complement 8 double width or 16 single width (or

combinations of both) fitted vertically

Module card dimensions 100mm wide, 340mm long

Module rear panel

dimensions 129mm high, 40.4mm (double width) 20mm

(single width) wide

Input voltage range 100-250 V 50/60 Hz
Input connector IEC320 Fused 4 A(T)

Standby switch

Behind drop-down front panel

Power consumption 300 VA maximum

Modules power

 $\begin{array}{ll} \text{dissipation} & 210 \text{ W maximum} \\ \text{Output} & +7.5 \text{ V and } -7.5 \text{ V} \pm 5\% \end{array}$

Note that all modules have built-in power supply fuses.

CE Performance Information

Environment Commercial and light industrial E2 immunity,

controlled EMC E4 emissions

Peak mains inrush current following a 5 second mains

interruption 10A

Reference

Analog Reference 2 x Analog Reference inputs

Black (HD tri-level and SD bi-level) and Black Burst

(SD bi-level)

SD bi-level - RS170A

HD Tri-level – SMPTE 240M, 274M and 296M

Connector / Format BNC/75 ohm panel jack on standard IQ

connector panel

Analog Reference Return Loss

SD bi-level > 40 dB to 5.5 MHz HD tri-level > 35 dB to 30 MHz

Mechanical

Temperature range 0 to 45° C operating, -20 to +85° storage. A

temperature and load sensitive cooling fan is

fitted

Humidity range 10 to 85% (non condensing)
Case type 3U rack mounting aluminum case

Dimensions 483mm (445mm behind rack location bracket)

x 490mm x 135mm (w, d, h)

Weight Approximately 8.25 kg without modules.

Approximately 15 kg fully populated

IQH3B Feature Table:

Feature	IQH3B
16 module capacity	✓
Hot swappable modules	✓
Dual PSUs	✓
Dual Cooling Fans	✓
Internal reference distribution	✓
Integrated control browser	✓
Hot swappable Gateway Card	✓
Full enclosure monitoring	✓
Module Power capacity	210W

Note:

Please refer to the IQH3B and respective IQ module Operators Manuals to determine the module power loading limits for your required configuration. The IQH3B Enclosure has 165 Power Rating (PR) units available. The Power Ratings of each module should be added together and the total should not exceed 165 units. Modules that do not specify a "Power Rating" should use the total power figure (W) as a power rating value.

IQH1A

IQ 10 Modular Enclosure

IQH1A enclosure offers high-density delivery of HD and SD modular solutions. The 1 rack unit enclosure accepts up to four 'A' style modules and is available with hot-swappable dual redundant PSUs for maximum reliability. The enclosure is fitted with RollCall control and monitoring as standard, including full SNMP control and monitoring functionality over Ethernet.



Features

- 4 single or 2 double width modules (or any combination)
- Capable of accepting all types of IQ Modules including HD-SDI, SD-SDI, AES and analog audio, analog video and fiber optics
- Dual Redundant power supplies (hot swappable) for high system availability
- Optimum use of rack space frames do not require any additional ventilation spacing
- Plug-in RollCall enabled via gateway card with TCP/IP, RollNet, SNMP and RS232/422 connectivity
- In service replaceable cooling fans
- Chassis monitoring, including Inlet temperature, fan condition and module status
- Full CE and UL compliance

System teles medies Unit Marrie: Ry Diet Address Serial Number LogServer Mame; Sufferance Victalizage: EDT.15 [Apple 2001 LugServer Addis 0000185-00 Herrit III Address IP Dridged Ter Ethernot Subset Mask: 285 285 224 0 SMITP No Trap: Dealer 172 19 71:20 Etherron Gainway IP: Branch bi walkeld 000 05 20 00 Left PSU CH Temperature to Hyde PSD Temperature Out ex cos Cichining +7.5 Velt Fail 75 Velt Bell: CH RailMet Recen 100 Slet: Applicant Name Module Type 101 Stat. Assigned Name Medule Type 104 6230MUN2 00E000 1084042 307 XCCEO00 414 . 01 154 06 CERTIC 12 KSSSNAD **CSDATZ** 414 00 14 KENTER 100KTHB BIA OK KERTS IQSHTW 362 OK IQ Modular Infrastructure Por Latitudes 2000 NOT THE COURT

☐ **IQH1A** Http based frame status overview

Order codes



IQH1A-S-P

Enclosure with Dual Redundant PSU & Ethernet/SNMP Compatible RollCall Gateway Card. 4 module slots.

Accessory IQH1APSU

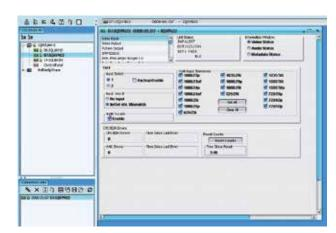
Single PSU as cold spare or upgrade to Dual PSU configuration.

Accessory

IQH1A-S-GATEW

Ethernet/SNMP compatible RollCall Gateway card for IQH1A enclosures.

Note: Although IQ modules are interchangeable between enclosures, their rear panels are enclosure specific. Code 'A or B' order codes may be used when installing modules in the IQH3B enclosure. Code 'A' order codes must be used when installing modules in the IQH3A enclosures.



[☐] IQH1A Web browser based Java RollCall control panel

IQH1A

IQ 1U Modular Enclosure

Technical Specification

Inputs, Outputs and Controls

Inputs/Outputs

RollCall remote control BNC connector

RS422/485/232

Remote control 9-pin D-type connector

RollCall/SNMP over
TCP/IP 10/100 baseT Fthernet

Preset Controls

Unit address code set

switches 2 Hex switches 0 to F

Communications mode

switch Select RS232, RS485 or RS422 interface

Additional Controls via RollCall Remote

Control System

Full Control via RollCall Control Panel PC Application.

Specifications

Number of Modules that May be Accommodated

1U: 2 double width or 4 single width (or combinations of both) fitted horizontally

Module card dimensions 100 mm wide, 340mm long Module rear connector SD - 64 way HD/SD - 55 way

Z pack + 6/9 coax inserts

Module rear panel

dimensions 129mm wide (-A versions) 40.4mm (double

width) 20mm (single width) high

CE Performance Information

Environment Commercial and light industrial E2 immunity,

controlled EMC E4 emissions

Peak mains inrush current following a 5 second mains

interruption 16A

Power (each PSU)

Input voltage range 100 - 250 V 50/60 Hz
Input connector IEC320 Fused T3.15AH

Input current 2.5 A

Enclosure power

consumption 86.25 W maximum (±7.5 V supplies)

Outputs +7.5 V and -7.5 V ±10%

Fan Supply 11 V ±1 V 0.7 A typical

Note that all modules have built-in power supply fuses.

Mechanical

Temperature range 0 to 40° C operating, -30 to +75° storage.

Cooling fan is fitted

Humidity range 10 to 85% (non condensing)
Case type 1U rack mounting aluminum case
Dimensions 483mm x 470mm x 44.4mm (w, d, h)

Depth behind rack ears

excluding space for

leads 450mm Weight empty 6.45 Kg Weight including

modules 8.25 Kg

IQH1P

IQ 1U Passive Modular Enclosure

IQH1P accepts up to 6 single slot passive modules. Designed to offer cost effective mounting of IQ optical fiber modules, the IQH1P provides no power or control, but can be mounted in either diection in a 19" rack.



Features

- 6 single or 3 double width modules (or combination)
- Full CE and UL compliance

Order codes

IQH1I

Passive 1U Enclosure with 6 module slots

IQH


IQ Modular Enclosures, General Information

How do I order the right modules for my enclosure?

Although IQ modules are interchangeable between enclosures, their rear panels are enclosure specific. Code 'A or B' order codes may be used when installing modules in the IQH3B enclosure however, code 'A' order codes must be used when installing modules in the IQH3A and IQH1A enclosures shown below. Non 'A' order codes relate to all other SAM IQ modular enclosures. Please take time to ensure that the compatible order code is selected to match the chosen enclosure.

'B' Style Enclosure

Rear panels with the suffix A or B may be fitted into the 'B' style enclosure as detailed below:




☐ IQDEC0218–2A



∩ IQSYN1047–1B3

'A' Style Enclosure


Rear panels with the suffix A may only be fitted into the 'A' style enclosure as detailed below:



QDEC0218-2A

All Other Enclosures

Rear panels without the suffix A may be fitted into all other SAM IQ Modular enclosures as detailed below:



↑ IQDEC0016-2



QH3B-S-0, IQH3B-S-P



QH3A-S-0, IQH3A-S-P



IQH1S-RC-0, IQH1U-RC-0, IQH1U-RC-AP, Kudos Plus Products



↑ IQH1A-S-P



~ IQH3N-0, IQH3N-P



~ IQH3A-E-0, IQH3A-E-P, IQH3A-0-0, IQH3A-0-P



☐ IQH3U-RC-0, IQH3U-RC-P

Please contact your local sales office to request a copy of **IQ Modular -1 and -2 Style Rear Panels** document for details of available modules.

RPAN

Router Control Panel

The RPAN provides button per source or global x-y control of routers over the RollCall network.

Features

- Single button per Source
- Single button per Destination (optional)
- Single button per Level (optional)
- 'In-button' LED tally including input signal status
- RollNet high speed connection
- Dual redundant power supply option

Why should you choose this product?

- Ideal for control of any RollCall compatible router products such as the SAM IQSRT00/10 or IQDMX series
- Triggering of any RollCall command that has a continuous value, for example control of embedded audio shuffling within a module
- Can control any serially interfaced router via an IQSPI00 serial interface module (available separately)



Order Code: RPAN8-1-1



Order Code: RPAN8-1-2



Order Code: RPAN8-8-1



Order Code: RPAN8-8-2



Option - RollPodPSU - RPAN PSU. Upgrade RPAN to dual redundant PSUs, or for use as a cold spare (RPAN is shipped with 1 PSU as standard).

Technical Specification

Features

Control Interface

RollNet coax Via BNC connector

RollCall RS422 Via 9 way D type connector

Controls

Hard keys Up to 18

Indicators

Hard keys Multi colored (LED illuminated)

Controls via RollCall Remote Control System

Target router(s) configuration Hard button LED brightness adjustable Power and temperature monitoring

Specifications

Power Via dual redundant mains operated

external adapters

Input 100-240V AC @ 47 to 63 Hz 1A max

Output + 9V DC at 1.67 A

Power consumption 5.4VA max Temperature range 0° to 40° C

Temperature range 0° to 40° C operating
Case type 1U rack mounting steel case
Dimensions 483 mm x 198 mm x 44.4 mm (w, d, h)

Weight approximately 1kg

RollPod 3U

Configurable Control Panel

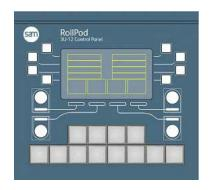
The RollPod is a fully user configurable control panel for interfacing to RollCall enabled equipment. To enable straightforward development of user defined control panels the configuration software tool RollPod Designer enables design and download of user defined configurations to 1U and 3U RollPods, and RollPod code based SAM GPI module (IQGPI00\01).

Features

- Programmable control panel for SAM equipment
- Ideally suited to IQ Modular control and configuration in operational environments
- User customisable both locally and through downloaded configuration files
- Alternative custom configured (-C) version also available with enhanced functionality
- Up to 16 assignable push buttons
- Up to 4 shaft encoders
- 8 Soft buttons
- Message and parameter display
- Single control per RollCall function
- In button multi-color LED tally
- User definable 'In-button' labels
- RollCall connection via coaxial cable or Ethernet

Why should you choose this product?

- Configurable panel to enable control of any function of any unit connected to the RollCall network, for example proc. amp adjustment for video and audio parameters
- Can be supplied pre-configured to meet customers exact control requirements (-C version)
- Compact size enables three panels to be installed in a 19 inch x 3U rack, or single panels to be easily desk mounted



RollPod12 RollPod Configurable Control Panel, 4 shaft encoders and 12 buttons



 RollPod16 RollPod Configurable Control Panel, 2 shaft encoders and 16 buttons

The RollPod Designer GUI allows you to browse the RollCall network, select controllable devices then drag and drop the required functionality straight onto the relevant RollPod device from a simple software user interface allowing control of the functions on your SAM Equipment. RollPod Designer is provided with the free RollCall Lite download available from the SAM web-site.



RollPod 3U

Configurable Control Panel

Order information

Base Model

RollPod3U12E

RollPod Custom Configurable Control Panel, 4 shaft encoders and 12 buttons.

RollPod3U16E

RollPod Custom Configurable Control Panel, 2 shaft encoders and 16 buttons.

Option

RollPodPSU

RollPod/RPAN PSU, upgrade RollPod to dual redundant PSUs, or for use as a cold spare.

R-POD3RURACK

RollPod 3U Mounting Rack. Mounts up to 3 RollPods. Blanking plates included to screen the rack when one or two pods are fitted.

Technical Specification

Control Interface

RollNet coaxial Via BNC connector

Controls

Soft keys

12 (RollPod 12), Hard keys 16 (RollPod 16)

Shaft encoders 4 (RollPod 12), 2 (RollPod 16)

Indicators

Multi colored Hard kevs

Soft keys Button with LED indicator Display LCD Bitmap display

Controls via RollCall Remote Control System

Full configuration, e.g button assignment, target device setup. LCD display brightness LCD display contrast Hard button LED brightness Soft key LED brightness

Specifications

Via mains operated Power

external adapter Input 100-240V AC @ 47 to 63 Hz 1A max. Output + 9V

DC at 1.67 A

7.2 W Power consumption Temperature range


0° to 40° C operating Case type Special metal case . 140 mm x 130 mm x 70 mm Overall dimensions

(w,h,d)

132 mm x 112 mm Hole cutout dimensions

x 86 mm (w,h,d)

Weight 0.94 kg



RollPod Configurable Control Panel, including single PSU

RollPod 1U

Configurable Control Panel

The RollPod 1U is a generic control panel for SAM equipment. These panels are ideally suited to the control of products with routing or any other parameter selections and on/off controls. Configurable either using the RollPod Designer software tool, or by SAM directly to the user's required specification the RollPod 1U enables a simple customizable control solution.

Features

- Generic control panel for SAM equipment
- Ideally suited to IQ Modular control and configuration
- SAM custom configured to user specification
- Up to 40 assignable push buttons
- Dual redundant power supply option
- 'In-button' multi-color LED tally
- User definable 'In-button' labels
- RollCall connection via coaxial cable, Ethernet and/or RS485

Why should you choose this product?

- Flexible configuration gives the user the ability to use the RollPod 1U for many different applications, for example Router control, emergency switchover, card memory recall, logo on/off, and to control several SAM products simultaneously using a single control panel
- Can be supplied pre-configured to meet customers exact control requirements (-C version)
- 1U form-factor enables installation directly into a 19" rack or into a control desk. Several RollPods can be used in this way to provide extensive control of products throughout the networks



RollPod 1U-40 Control Pane

Order Code: RollPod-1U-40E

RollPod 1U

Configurable Control Panel

Order information

RollPod1U8E

Customized Operational Configurable Control panel with 8 Hard buttons, Single PSU.

RollPod1U10E

Customized Operational Configurable Control panel with 10 Hard buttons, Single PSU.

RollPod1U16E

Customized Operational Configurable Control panel with 16 Hard buttons, Single PSU.

RollPod1U18E

Customized Operational Configurable Control panel with 18 Hard buttons, Single PSU.

RollPod1U40E

Customized Operational Configurable Control panel with 40 Hard buttons, Single PSU.

Option

RollPod PSU, upgrade RollPod to dual redundant PSUs, or for use as a cold spare [RollPodPSU].

Technical Specification

Features

Control Interface RollNet coax Via BNC connector RollNet RS485 Via 9-way D RollCall RS422 Via 9 way D

Controls

Hard buttons Up to 40

Indicators

Hard buttons Multi colored (LED

illuminated)

Controls via RollCall Remote Control System

Full configuration, e.g button assignment, target device setup. Hard button LED brightness.

Temperature and PSU Remote monitoring

status

Specifications

Power Via dual redundant

mains operated external

adapters

Input 100-240 V AC @ 47 to 63 Hz 1 A max

Output + 9 V DC at 1.67 A

5.4 W max Power consumption

Temperature range Case type

0° to 40° C operating 1U rack mounting steel

Dimensions 483 mm x 198 mm x 44.4

mm (w,d,h)

Weight Approximately 2.5 kg



RollPod Rear Panel View

IQSPI00

Serial Port Interface with RollNet

The IQSPI00 provides a programmable serial port interface for external devices and RollCall compatible products.

Features

- Enables control of products on the RollCall network via external serial
- Interfaces external devices to RollCall i.e. tape machines, routers and disk stores
- Two RS232/RS422 user-configurable ports
- Two further RS422 serial ports
- Multiple actions from one serial message with RollTrack
- External serial events produce RollCall logging messages
- Windows software program for function set-up
- Note: Contact sales office for a list of currently available interfaces to 3rd party equipment

Why should you choose this module?

- Enables interfacing to external serial controlled devices
- Provides more flexible control integration either to or from modules in a RollCall network
- External serial panels could control events and commands within a RollCall network
- · Can provide multiple actions from one input via the RollTrack mechanism, thus allowing for complex and interrelated functions to occur
- A RollCall based PC application will allow setting up of serial commands to RollCall commands and events

Order codes



IQSPI0041-1A

Serial Port Interface. 2 x D9. 2 x Serial Ports, 1 x RollNet BNC.



IQSPI0025-2A

Serial Port Interface. 4 x D9. 4 x Serial Ports, 1 x RollNet BNC.



IQSPI9900-1A

Custom designed Serial Port Interface. 2 x D9. 2 x Serial Ports, 1 x RollNet BNC. Contact SAM sales office with requirments

CSPISOFT - Pre-written software interfaces for 3rd party equipment

ROLLDIF Custom Interface Development -Custom interface design for equipment types not already supported. Contact SAM sales office with requirments

For more details on enclosure types please refer to Frames and Hardware section.

Technical Specification

Inputs and Outputs

Serial Ports Ports 1 and 2

RS232/422 selectable connection via 9 way

Ports 3 and 4 RS422 connection only via 9 way D-Type

Control Interface

RollCall 1 x RollNet Interface via BNC/75 ohm connector

Format: 2.5 Mbit/s

Indicators

Data sent For 4 interfaces Data received For 4 interfaces

RS232 mode RollCall network activity and status **Specifications**

All ports speed 1200 - 115200 bit/s

Power Consumption

Module power

consumption 6 W Max (A Frames) 5.5 PR (B Frames)

EMC Performance Information

Commercial and light industrial E2 Environment

Peak mains inrush current following a 5 second mains

interruption No mains input

Performance

information No performance degradations or cable length

limitations

IQGPI00-04

Configurable General Purpose Interface

The IQGPI00/01/03/04 is a configurable control module for external devices and all RollCall compatible products.

This module uses the latest SAM intelligent control software developed from the RollPod technology. This will allow the GPI to become a central controller for the most demanding network configuration. GPIs can be assigned to RollCall commands as before, but now with the aid of a PC program (RollPod Designer) the GPI can literally interact with the RollCall network environment, unleashing complex interactivity between external devices and/or other SAM products.

Features

- Control products on the RollCall Network via external events, or viceversa.
- 11 off optically isolated I/O interfaces, plus 1 which is non-isolated (IQGPI01, 03, 04).
- Outputs from IQGPI03/4 can switch up to +/-48 V at currents up to +/-1 A
- 23 off GPI non-isolated unbalanced I/O interfaces (IQGPI00)
- Customisable solution allows programming of multiple events from a single trigger
- Outputs may drive Relays or LED's
- Direct connection to the RollCall™ network.
- 200mA 5V Power Supply available on connector

Why should you choose this module?

- Flexible bridging between RollCall and third party products to provide comprehensive control and tally solutions
- Multiple events to multiple units can be initiated from a single GPI triager
- External GPI inputs can be configured to trigger multiple RollCall events to multiple units on the RollCall network
- Configuration via the RollPod Designer GUI allows you to browse the RollCall network, select controllable devices then drag and drop the required functionality straight onto the relevant RollPod device from a simple software user interface allowing control of the functions on your SAM Equipment. RollPod Designer is provided with the free RollCall Lite download available from the SAM web-site.

Order codes



IQGPI0015-1A

Configurable General Purpose Interface. 1 x D25. 12 x Unbalanced GPI input or output ports, 1 x RollNet BNC.

IQGPI0115-1A

Configurable General Purpose Interface. 1 x D25. 12 x GPI input or output ports (11 Balanced, 1 Unbalanced), 1 x RollNet BNC.

IQGPI0315-1A

Configurable General Purpose Interface. 1 x D25. 12 x GPI High Power Output Ports (11 Balanced, 1 Unbalanced), 1 x RollNet BNC.

IQGPI0415-1A

Configurable General Purpose Interface. 1 x D25. 12 x GPI High Power Relay Output Ports (11 Balanced, 1 Unbalanced), 1 x RollNet BNC.

For more details on enclosure types please refer to Frames and Hardware section.



IQGPI00-04

Configurable General Purpose Interface

Technical Specification

Inputs and Outputs

GPI

User power supply

Indicators

Data received PSU overload

Additional RollCall Functions

Configure GPI GPI input triggers RollTrack output(s)

GPI input triggers RollCall logging messages RollTrack input triggers GPI output, plus additional

RollTrack outputs

Specifications

Inputs/Outputs IQGPI00

Connector/ format

25 way D-type, 12 unbalanced Optically Isolated

IQGPI01/03/04

Connector/ format 25 way D-type, 11 balanced Optically Isolated Connector/ format 25 way D-type, 1 unbalanced Optically Isolated

Input Specification

Voltage limits -5 V to +30 V Logic 1 +2.5 V to +30 V **Output Specification**

Maximum on current 50 mA (1 A - IQGPI03, IQGPI04)

Power Source

 $\begin{array}{ll} \mbox{Voltage} & \mbox{5 V} \pm 0.5 \mbox{ V} \\ \mbox{Maximum current} & \mbox{100 mA} \\ \mbox{Maximum load} & \mbox{Short-circuit} \\ \end{array}$

Power Consumption

Module power

consumption 2.5 W Max (A Frames)

2.0 PR Max (B frames) 5 W Max (IQGPI03, IQGPI04)

EMC Performance Information

Environment Commercial and light industrial E2

Peak mains inrush current following a 5 second mains

interruption No mains input

Performance

information No performance degradations or cable length

limitations

RollUSB


RollCall USB Interface Unit

RollUSB is a network interface module enabling connection between a PC workstation and the RollNet high-speed 75 ohm co-axial network. The network connection, made with RG-62/u cable via BNC T-connectors supports data rates up to 2.5Mbps. BNC-style 75 ohm terminators must be fitted at either end of a bus.

Features

- Enables control of SAM products from a PC with RollCall software and RollNet co-axial network
- Supported Operating Systems: Supported Operating Systems: Windows 7 (64-bit, 32-bit), XP, Vista, 2000
- Standard plug and play
- Send and receive RollNet data packets to and from the connected PC
- Operates with either USB 1.1 or 2.0 standard
- LEDs indicate USB status and port activity
- Powered by PC USB port
- Embedded micro-controller provides 128kB of receiver buffering

Order codes



ROIIUSB

RollCall USB Interface Unit.

Network Management Solutions

Today, broadcast systems of any size are inherently complex, with many components, multi-format interconnectivity and sophisticated control requirements. Yet at the same time there are great pressures to reduce costs, leading to centralized multi-channel facilities with reduced headcount and potentially unmanned remote locations. These factors highlight that a robust centralized monitoring and control system is paramount to the successful management of a modern broadcast facility.

Rising to the Challenge

SAM, the leading provider of control and monitoring solutions for over 25 years, has addressed this issue with it's RollMap and RollCall suite of products.

RollMap and the successful RollCall product lines bring to the market place the only genuine system wide control AND monitoring solution capable of overseeing the four critical areas of:

Configuration
System monitoring
System control
Content monitoring

Bringing Peace of Mind to Broadcast Operations



Get peace of mind with control and monitoring from SAM

Our Control and Monitoring solutions don't just provide comprehensive and efficient control of broadcast systems, but true, end-to-end, monitoring by exception.

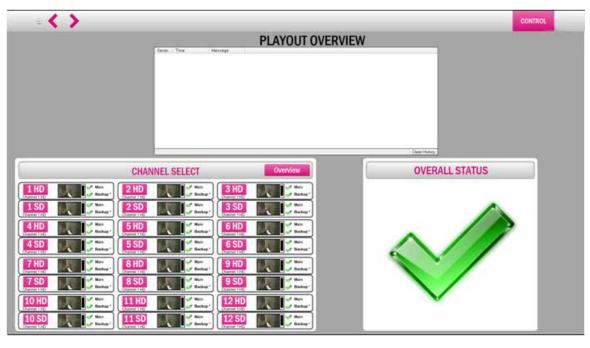
When something goes wrong, you need to respond quickly. Our solutions provide for automated failure responses and a simple, drill-down point and click approach, for when operator intervention is required. The exceptionally fast response times afforded by SAM's control and monitoring solutions protect your revenue and maintain your customers viewing experience expectations.

Whether you are a small operation with a single channel, or a multi-national distribution center with 100s of channels, our end-to-end monitoring solutions can interface with any equipment, including third party devices, to ensure you stay on-air even when the unexpected happens.

RollCall - The heart of SAM's control and monitoring

The RollCall system provides control and monitoring for the SAM product range with the additional capability of monitoring third party equipment via SNMP, serial or GPI interfaces.

The addition of RollMap allows a customizable, graphical representation of systems, for both local facilities and geographically distributed sites. By representing broadcast systems in this way, our customers can centralize their monitoring operations - saving money, whilst at the same time giving them the detailed information they need, to respond to issues quickly as and when they occur.



Applications Overview



Remote system monitoring

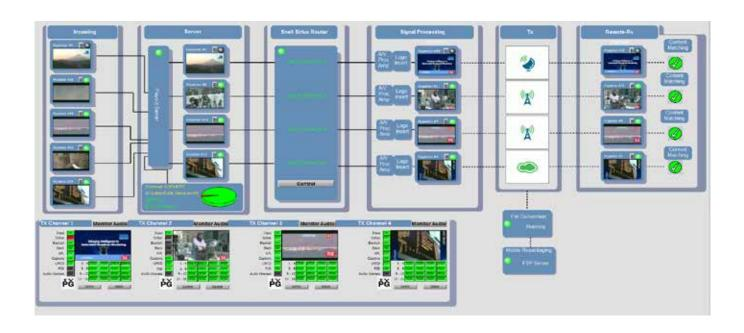
SAM's control and monitoring solutions not only allow systems to be monitored remotely, but with the integration of customized, system specific graphics - the physical system configuration can be represented, giving the operators a comprehensive view of the real world system.

This graphical representation of both the geographic location and the physical equipment installation allows problems to be located quickly and easily.

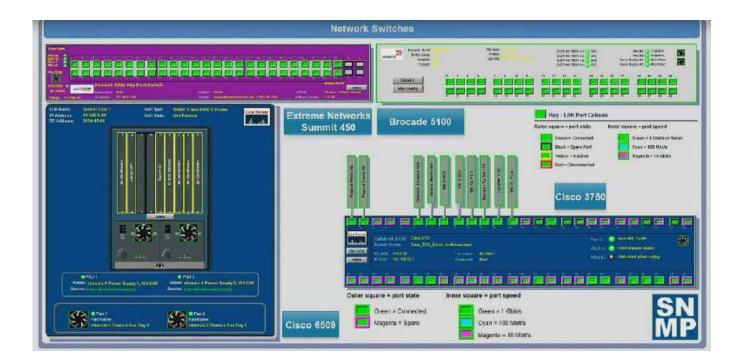
Playout content monitoring

Our playout system monitoring analyzes the content of signals throughout the playout infrastructure, not just the signals presence. Bringing human intelligence to automated content monitoring, Hyperion is a valuable component of SAM's monitoring solutions.

Additionally, SAM's monitoring systems are not restricted to monitoring SAM products, but also third party equipment such as video servers, transmitters and IT infrastructure.



Applications Overview



3rd Party equipment monitoring

SAM's monitoring solutions are not limited to broadcast equipment - or indeed SAM equipment. Making use of a variety of IP protocols, SNMP, RS422 and GPI, we can monitor anything!

Configuring and monitoring OB trucks

As well as monitoring fixed intallations, SAM's Control and Monitoring solutions can provide comprehensive monitoring for mobile operations, such as outside broadcast vehicles.

As with fixed installations, we can drill down to look in detail at particular equipment within the system, identifying issues quickly and effectively.



Applications Overview



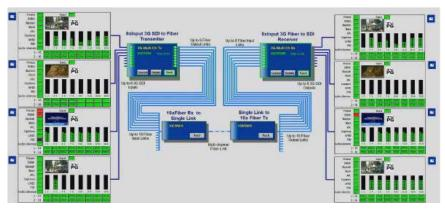
Monitoring of ingest process

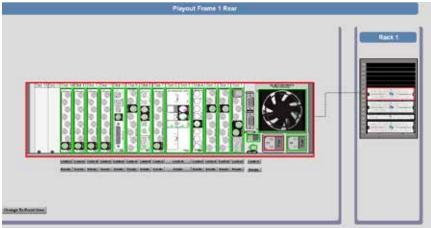
When ingesting content, unless you have somebody watching the entire process, how do you know it worked?

Using Hyperion, the material being presented to the ingest process can be monitored automatically, with any issues being reported back, indexed with corresponding timecodes.

Other Monitoring views and examples

Below are some examples of monitoring various processes within a broadcast chain, showing the flexibility of the Control and Monitoring mechanism, in particular, the customized graphical representation.





RollMap

Infrastructure Management System for Broadcast Operations

RollMap from SAM is the flagship control and monitoring product in the RollCall range. Its monitoring and control capability is as applicable to equipment monitoring in an outside broadcast truck as it is to centralized management of international play out facilities with locations spanning multiple continents.

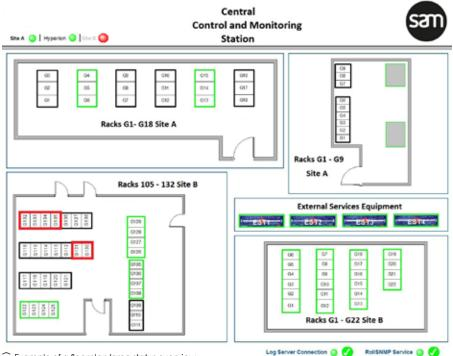
RollMap is a complete management environment for anyone who needs to monitor their infrastructure investment and the assets that they deliver with it. The scale, richness of information, metadata and graphical appearance of the monitoring applications are totally configurable to user requirements. This means that RollMap can be deployed in different roles such as Commercial confidence monitoring, engineering systems management and control room environments, with each deployment tailored to suit the requirements of the operator. When used in conjunction with RollSNMP, true 'end to end' broadcast monitoring systems are possible in a manner tailored to the requirements of broadcast systems management.

Does this product suit your application?

- Suitable for an integrated monitoring environment tailored to broadcast requirements
- Local or remote site location
- Centralized monitoring and control access to your infrastructure
- Installation of RollCall enabled infrastructure
- Unified alarm reporting for all system elements
- Supports Microsoft Windows 7, Windows XP, Windows Server 2003 and 2008

Why should you choose this product?

- Streamline overheads required for successful system management
- Achieve superior reliability and uptime through RollMap's effective notification system
- Monitor your system from anywhere with true TCP/IP enabled monitoring and control capability
- Combined with IQ Modular and RollCall enabled products, RollMap and RollSNMP deliver the most powerful Infrastructure solution available



Example of a floorplan/area status overview

Today, broadcast systems of any size are inherently complex, with many components, multi-format interconnectivity and sophisticated control requirements. Yet at the same time there are great pressures to reduce costs leading to centralized multi-channel facilities with reduced manpower requirements and potentially unmanned remote locations. These factors highlight that a centralized monitoring and control system is paramount to the successful management of a modern broadcast facility.

With RollMap operation is simplicity itself. Utilizing a 'drill down' point and click interface, starting from high level views of a system such as geographical location or floor plan map, the operator can quickly navigate down to the level of functionality required. This makes even low level engineering management of the largest broadcast infrastructure systems available in a few mouse clicks.

Configurable Alarm status tabs offer 'at a glance' current status and system histories, and customizable network views compliment the graphical systems to ensure that the latest status information and control access are immediately available for your convenience.

RollMap

Infrastructure Management System for Broadcast Operations

In the event of a system issue occurring, RollMap has a comprehensive alarm notification system that delivers critical alarms and informational updates in a number of ways. These include visual display, email, SNMP Traps, audio file playback and support for command line interfacing and GPI output via the IQGPI modular GPI/O interface range of cards, enabling RollMap to integrate effectively into external systems. A flexible acknowledgement and masking system ensure that spurious alarms are not generated for equipment that is out of service, for instance an incoming lines circuit that is not in use.

In order to expedite deployment of your Infrastructure management system, SAM provide a complete library of graphical monitoring components for RollMap, covering the entire IQ modular product range. This enables signal paths and frame views to be created in very little time by utilizing 'drag and drop' from the network view – simply pick a module, decide whether you want a signal path or a frame view and the correct component appears.

The RollMap component library is regularly updated to include new products and alternate graphical representations.



Example of a regional remote stations overview

System Requirements

Recommended system specification for RollMap Server and Client

1920 x 1080 or higher screen resolution Quad-core CPU, 6Gb RAM or higher Windows Server 2008

Minimum system spec for RollMap Client

Jual-core CPU
4Gb RAM
Windows 7
1280 x 1024 or higher screen resolution

Order Codes

RollMap is available in three different option packages.

ROLLMAP-10

Management of up to 10 RollCall enabled Enclosures, ideal for management of small systems.

Licences included

1 x Schematic Creation License and 2 x Schematic Viewing licenses.

ROLLMAP-30

Management of up to 30 RollCall enabled Enclosures, for medium sized Infrastructure systems.

Licences included

1 x Schematic Creation License and 5 x Schematic Viewing licenses.

Prerequisites

RollCall Middleware services are required.

Options

RollSNMP is an option with this product.

ROLLMAP-ENT

RollMap Enterprise Edition offers totally scaleable systems management of unlimited RollCall Enabled Enclosures. RollMap Enterprise edition includes RollCall Middleware Services, RollSNMP and RollMechanic providing the best option for customers that wish to implement an integrated monitoring environment for medium to large Infrastructure systems.

Licences included
2 x Schematic Creation License,
10 x Schematic Viewing Licences,
1 x RollCall Middleware Licences,
1 x RollSNMP Framework License and 1 x
RollMechanic Licence.

ROLLMAP-VL

RollMap Schematic Viewing License - Additional schematic viewing license for existing RollMap customers. Available as a single, 10, 30 and unlimited seat license.

ROIISNMP

Monitor SNMP Compliant Agents from other Vendors within RollMap

RollSNMP enables monitoring features available within RollMap to be applied to other vendors' SNMP hardware and software products¹, delivering a complete broadcast centric management environment encompassing video and audio signal paths, hardware enclosure status and fingertip access to control from a single location. Coupled with existing serial and GPI interfaces for legacy equipment, the promise of true 'end to end' monitoring and control systems is a reality with RollMap and RollSNMP.

Order information

ROLLSNMP

SNMP to RollLog translation service.

SNMPDEV

Production of a RollSNMP XML script and RollMap monitoring components for an SNMP enabled agent not currently featured in the RollSNMP Library.

Licence information

RollSNMP provides one licensed copy of the service application to be run in a system installation. This can monitor up to 100 individual SNMP agents. To monitor more than 100 devices please order multiple ROLLSNMP licenses.

Contact local sales office for information on existing SNMP device configurations.

Does this product suit your application?

- Requirement for an integrated monitoring environment tailored to broadcast requirements
- User of RollCall enabled infrastructure and RollMap with a requirement to integrate other vendors equipment into the monitoring chain
- Unified alarm reporting for all system elements
- Supports Microsoft Windows 7, Windows XP, Windows Server 2003 and 2008

Why should you choose this product?

- Integrated RollCall and SNMP monitoring tailored to the broadcast environment
- Configurable to specific customer requirements
- Monitor your system from anywhere with true TCP/IP enabled monitoring and control capability
- Combined with IQ Modular and RollCall enabled products, RollMap and RollSNMP deliver the most powerful Infrastructure solution available



RollSNMP Infrastructure



RollSNMP Server Monitoring

ROIISNMP

Monitor SNMP Compliant Agents from other Vendors within RollMap

SNMP has been used successfully for some time in the IT domain to manage IP network infrastructures. But the tools that exist for monitoring SNMP hardware (agents) are tailored to this IP network environment and as such do not really suit the monitoring requirements of the broadcaster, where principally, the network is a data and control mechanism rather than the content carrier. The real requirement for today's broadcaster is in monitoring of the signal paths carrying the valuable content assets.

That's not to say that monitoring IP infrastructure is not important, as we move forward to file based content systems and move increasing volumes of metadata between devices, the requirement to monitor all aspects of the broadcast infrastructure chain, be they stream or file based is paramount.

This is where RollSNMP for RollMap comes in. RollMap provides the most powerful Infrastructure Management environment for a broadcast operation. Its ability to enable signal path issue diagnosis by mapping the interconnections between all the elements of your systems, as well as providing layout information mapped to the physical location of infrastructure, delivers benefits that no standard SNMP manager can provide.

The RollSNMP application supports pollable OIDs and traps from SNMP complaint devices and is supplied as a Windows service for Windows 7, Windows XP, Windows server 2003 and 2008. RollSNMP uses industry standard XML for configuration making it straightforward to implement and expand the capabilities of the monitoring system to include new SNMP devices (2).

A library of pre-written configurations and RollMap user components for existing SNMP agents is available for purchase. Configurations not catered for in the library can be scripted by the customer using XML, Alternatively SAM can undertake this work on the customers behalf.







RollSNMP Test and Measurement

System Requirements

Recommended system specification for RollSNMP Server

1920 x 1080 or higher screen resolution Quad-core CPU, 6Gb RAM or higher Windows Server 2008

Prerequisites

RollCall Middleware services are required as a minimum to utilize RollSNMP, with RollMap required for graphics support.

Other Vendor equipment requires SNMP support. The level of functionality available in RollMap for other vendor equipment is dependent on the features of their SNMP implementation.

² Knowledge of using and configuring SNMP devices and SNMP MIB walking tools is required.

ROIIMIDSRV

RollCall Middleware Services - System Logging and Monitoring Services for RollCall

The RollCall Middleware services extend the capabilities of a RollCall control system by adding a range of back end services which enable secure TCP/IP access to your Infrastructure, real time and historic logging, remote monitoring and configurable alarming of your SAM infrastructure. This product also provides the core services required for implementing the RollMap and RollSNMP Infrastructure Management systems tools.

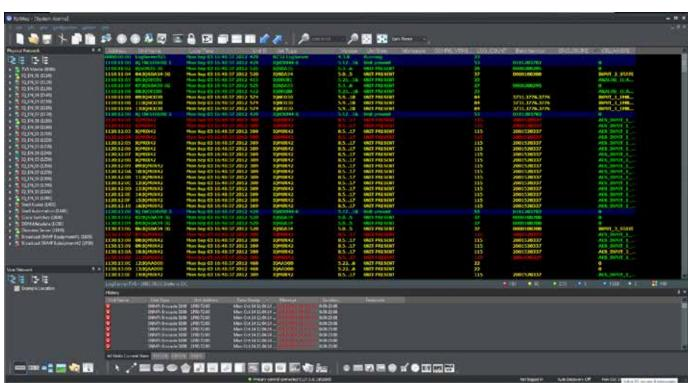
RollCall Middleware services include the RollCall control panel application (ROLLCALL) and can be used as a standalone monitoring environment or an enabling platform for the advanced system monitoring applications delivered by RollMap Infrastructure Management System and RollSNMP.

The Middleware Services feature

- Real time and historic logging of system events

 RollCall LogServer provides a real time system status via an IP socket and also writes all events to disk for continuity purposes. Disk logs can be saved by date or timestamp. These disk logs can be utilized offline for trend analysis and system audits
- TCP/IP connection sharing and security service

 IPShare enables PC workstation access to
 equipment on the RollNet Network via TCP/IP.
 Access to the IPShare service can be restricted
 by IP Address or Hostname. IPShare is ideal for
 delivering Local and Wide area network access
 to products that do not feature direct Ethernet
 control capability.
- Real time visual status monitoring RollView enables a simple 'traffic light' color scheme to indicate system status, with configurable alarm status 'tabs' to help you segment the reporting of your system into logical functions or physical locations. External notification alarms can be delivered from the monitoring application in a number of ways, including email, SMS, SNMP Trap, audio playback of .wav or mp3 files and GPI output via the IQGPI00-04 Modular GPI/O interface card.
- Full RollCall control and monitoring network aggregation using 'RollCall IP Proxy' – TCP/IP connection manager to enable connection and logging from multiple IP enabled RollCall products or discrete RollNet Networks.
- User configurable alarm masking for both unit and individual alarms to prevent the occurrence of false alarms.



ROIIMIDSRV

RollCall Middleware Services - System Logging and Monitoring Services for RollCall

Does this Product suit your application?

- Monitor and report events across your system infrastructure including
 - Signal input condition
 - Environmental status
 - Power supply and card health status
- Flexible and configurable external alarm notification capability
- Rapid control and monitoring access via configurable tabs
- Secure access to equipment services by password or IP address guest lists
- Operates through Ethernet/TCP/IP network, RollNet Interface cards (RollPCI or RollUSB)
- Supports Microsoft Windows 7, Windows XP, Windows server 2003 and 2008

Why should you choose this product?

- Maximize system uptime with centralized monitoring and control
- Intelligent notification and alarming with RollView minimizes staffing requirements by increasing efficiency
- Configurable to specific customer requirements
- Monitor your system from anywhere with true TCP/ IP enabled monitoring and control capability
- Middleware services provide the base for RollMap and RollSNMP Network Management Systems

Order Codes RollCall Middleware Services (ROLLMIDSRV)

RollCall Middleware Services for Windows

Licence information

The RollCall Middleware Services suite provides one licensed copy of each service application to be run in a system installation. There is no restriction on the number of copies of the RollCall Control Panel or RollView Monitoring application that are installed per system.

System Requirements

Recommended system specification for RollMIDSRV Server

1920 x 1080 or higher screen resolution Quad-core CPU, 6Gb RAM or higher Windows Server 2008

Minimum system spec for RollMIDSRV

Dual-core CPU 4Gb RAM Windows 7 1280 x 1024 or higher screen resolution

RollCall

Control Panel - Windows PC Based Configuration and Control

The RollCall Control Panel is a PC application enabling remote configuration and control functionality for all RollCall enabled Infrastructure. Navigating and controlling your infrastructure is made simple using standard 'Windows Explorer' type operations that any user of Windows is familiar with. Whether you have a small control network or multiple geographically separate and potentially unmanned sites, RollCall Control Panel enables access to your entire infrastructure, anywhere, anytime. Included with RollCall control Panel are key features that ease systems installation and maintenance, such as the ability to access User Manuals for the entire IQ Modular product range at the touch of a button within RollCall. It is also possible to backup individual module configurations and apply software upgrades.

The RollCall Control Panel Package includes 'RollCall IP Proxy' - TCP/IP connection manager to enable concurrent connection to multiple IP enabled RollCall products. Connection to equipment can be achieved by Ethernet/TCP/IP, RollNet or RS422. Control of Non-Ethernet enabled RollCall products will require either IQCRSAD RS232 to 422 converter, or RollPCI / RollUSB to connect to the RollNet Network.

RollCall Control Panel is available free of charge to all users of SAM infrastructure products. It can be ordered on CD and it is also available for download from the Internet.

Licence information

There is no restriction on the number of copies installed per system of the RollCall Control Panel Application.

Recommended system spec for RollCall Client

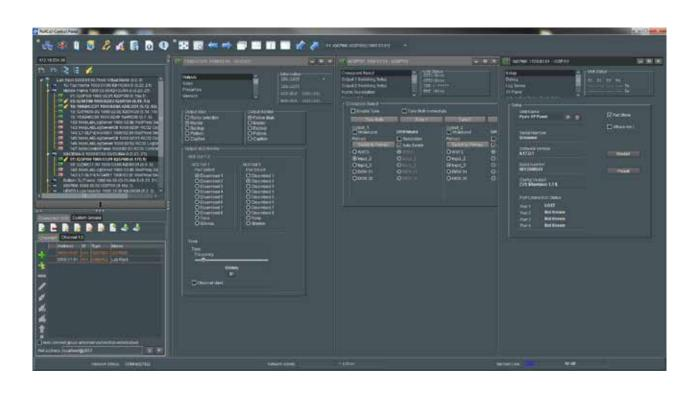
Dual-core CPU 4Gb RAM Windows 7 1280 x 1024 or higher screen resolution

Does this Product suit your application?

- Full remote control of RollCall compatible units from single or multiple PC workstations
- Access hardware configuration and control functions via simple GUI
- Fingertip access for all IQ modular product manuals within RollCall
- Multiple units can be controlled simultaneously for efficiency
- Save and restore configurations to entire RollCall systems from a single location
- Operates through Ethernet/TCP/IP network, RollNet Interface cards (RollPCI or RollUSB) or through an RS422 serial port
- Supports Microsoft Windows 7, Windows XP, Windows server 2003 and 2008

Why should you choose this product?

- Build and integrate your systems with greater efficiency by configuring and controlling from one PC workstation
- Ideal in central operations or engineering location to enable real time control of all RollCall connected systems
- Offers full remote control of all RollCall enabled products from a graphical environment
- Secure access by password or IP address guest lists



RollMechanic

RollCall Network Managment Tool

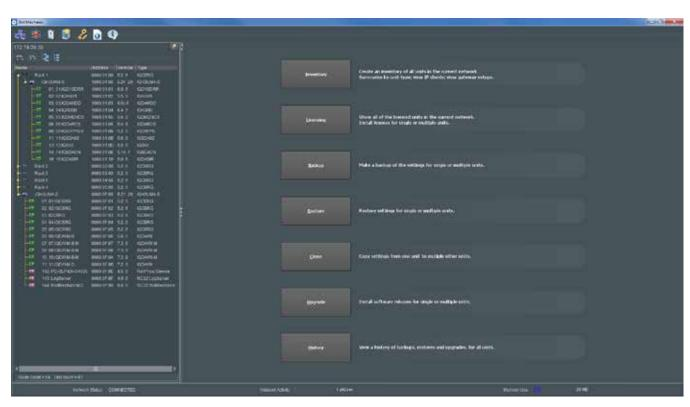
RollMechanic is a software application aimed at reducing the set up times for medium and large system installations and optimizing the maintenance of those systems once operational. Designed as an aid for engineering maintenance and installation personnel, RollMechanic builds on and extends the features of the free RollCall Control Panel by adding powerful automated batch functions. RollMechanic is capable of rapidly cloning a single device's settings to multiple devices on the network reducing the need to adjust each individual device's control parameters. Once your system is operational, RollMechanic can provide a rapid backup and restore facility for multiple stored settings, perform firmware upgrades, install feature licences as well as quickly producing a full system inventory and logging the history of RollMechanic operations.

Key features

- Backup feature allows settings from an entire system to be rapidly saved thus providing a known snapshot of system configuration at a point in time. Unit back up includes the current settings plus contents of user memories
- Multi-unit restore allows a whole 'mode of operation' to be rapidly recalled for a system or sub-system, for example an OB truck set up, or studio configuration. Can also be used to rollback a facility to a previously known snapshot
- Multiple unit cloning enables unit settings to be copied from one to multiple compatible devices
- Filtered unit cloning enable a selection of parameters to be copied from one unit to multiple compatible devices
- Firmware upgrade allows automated hands-off parallel installation of new features or bug fixes in to multiple devices through the network
- Licence management allows purchased product features to be enabled on multiple devices
- System Inventory reports complete list of units including comprehensive details such as unit serial number and software and hardware versions. Inventory reports are exportable to spreadsheet or text file
- Provides instant access to the relevant product manuals from either an online or local source

Why should you choose this product?

- Reduces system set-up time and avoids human error by facilitating cloning of one device's settings to many
- Reduces between-job reconfiguration time allowing better utilisation of critical resources such as OB trucks and studios
- Reduces system down-time by ensuring a complete backup of all device parameters is easily available, for example if a card needs to be replaced and brought in to operation
- Saves engineer time while performing important tasks such as upgrading firmware, or auditing installed devices
- Provides audit trail by logging all actions in a history database
- Compatible with SAM's IQ Modular and all SAM RollCall enabled product families



RollMechanic

RollCall Network Managment Tool

Order information

ROLLMECH - RollMechanic Network Management tool (V2)

Licence information

Each RollMechanic application licence allows one workstation install for system installations, managing unlimited devices in the system.

System Requirements

Operating System Requirements Windows 32-bit or 64-bit operating system (XP, Server 2003, Server 2008, Windows 7) Java 1.6 or later

Recommended system spec for RollCall Client

Dual-core CPU 4Gb RAM Windows 7 1280 x 1024 or higher screen resolution

Intelligent Monitoring

The best time to identify faults in a system is while they are still potential faults rather than immediate problems. If something does fail, it's best to be able to identify the source and nature of the fault rapidly and easily. This is particularly true in the digital domain, where poor quality can lead rapidly to a complete loss of pictures.

Building on their experience of modern broadcast monitoring requirements SAM has developed Hyperion and Media Biometrics, entirely new ways to monitor the integrity of content that passes through every stage of the broadcast infrastructure. Designed on the belief that opinion-based human intelligence is a more effective way to validate content quality than simply monitoring the technical parameters of a video signal, these technologies provide a set of intuitive processes that enable an in depth analysis of the video and audio data. For the first time, a broadcast monitoring system evaluates the content of a television signal rather than measure the absolute technical properties of the signal carrying that content.

Broadcasters working with Hyperion and Media Biometrics realize more sophisticated multi-channel content monitoring and significant new protections when airing premium, high-value television programs.

Included with Hyperion are additional tools to enable remote monitoring over IP via video thumbnails, time code logging for accurate event tracking and content identification from source to output using UMID metadata.

For Related Modules see: IQDAVM in Analog/Digital Conversion

Hyperion

Bringing Human Intelligence to Automated Broadcast Monitoring

Hyperion represents a new generation of television monitoring and quality control. Its sophisticated capabilities enable far more efficient and cost effective content monitoring than has ever been available to the broadcast industry.

To manage the increasing complexity of their operating environment, broadcasters now rely on automated systems for ingest, playout and scheduling. These systems enable broadcasters to do more with less while operating their plant at greater efficiency.

Unfortunately there is one critical system that has not kept pace with these advances - Quality Control.

Effective quality control in a modern broadcast facility requires intelligent monitoring of a wide range of functions. These include not only the quality of the video images from ingest to transmission, but also other critical issues such as multichannel sound, multiple language racks, accuracy of content scheduling & delivery, and management of metadata including closed captions, subtitles and content advisory ratings.

To check the system-wide accuracy of all these parameters would require a dedicated person to monitor the audio and video quality of each channel at every stage in the broadcast workflow - an expensive proposition that can be justified only for extremely high value content.

And even with dedicated human monitoring, it is still extremely difficult for a single operator to cope with QC of multiple language tracks, multi-channel audio and the ever-increasing amounts of technical and operational metadata that tie automated systems together.

To meet the QC needs of the modern broadcast infrastructure, a more intelligent, intuitive, system-wide monitoring approach is required.

Limitations of Current QC Monitoring Techniques

Most current QC monitoring systems have two main drawbacks. They are deployed only at the end of the signal flow just before transmission and they are designed primarily to detect the rare absolute technical failure rather than subtle issues which occur more commonly.

These systems are designed to monitor content immediately prior to transmission, so every failure detected has the potential to result in lost revenue for the broadcaster.

A better solution would be an intelligent system-wide QC process that monitors content quality at every stage of the broadcast workflow, from ingest to transmission. Unfortunately, current systems can make such an implementation economically prohibitive.

At the transmission monitoring site, most quality control systems let an operator monitor multiple channels simultaneously through a combination of software alarms and large displays powered by multi-viewers. These systems focus on detecting absolute presence (or failure) of signals, such as sync loss, no audio or digital freeze.

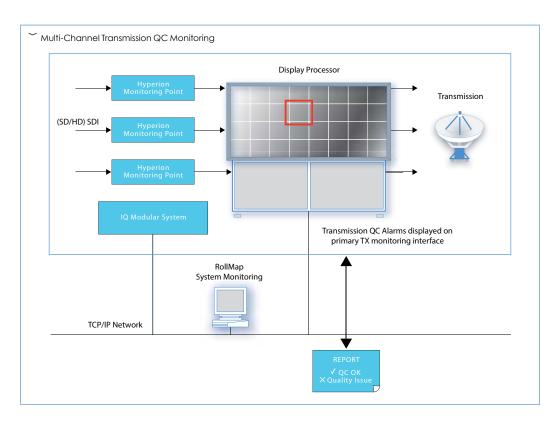
While the detection of such catastrophic signal loss has proved useful, this type of monitoring is no substitute for the kind of opinion based, subjective evaluation humans can bring to quality assessment. For example, current automated systems might give a "green light" to the multichannel audio associated with picture content regardless of whether the soundtrack is in the correct language or even relevant to the content.

Even with dedicated human monitoring, the sheer amount of information in the multichannel environment can quickly overwhelm the senses. An operator can ensure that program content is being broadcast to air, but may easily fail to catch a subtle error - such as a language requirement - that can result in loss of revenue.

As the potential loss of revenue due to content delivery failure is so high, a better method is needed to monitor and evaluate content quality.

Hyperion

Bringing Human Intelligence to Automated Broadcast Monitoring



Hyperion - Automated Intelligence from Ingest to Transmission

To address this important challenge, SAM has developed Hyperion, an entirely new way to monitor the integrity of the content that passes through every stage of the broadcast infrastructure. Designed on the belief that opinion-based human intelligence is a more effective way to validate content quality than the simple monitoring of technical parameters of a video signal, Hyperion provides a set of intuitive processes that mimic the eyes and ears of a human observer. For the first time, a broadcast monitoring system evaluates the content of a television signal rather than measure the absolute technical properties of the signal carrying that content.

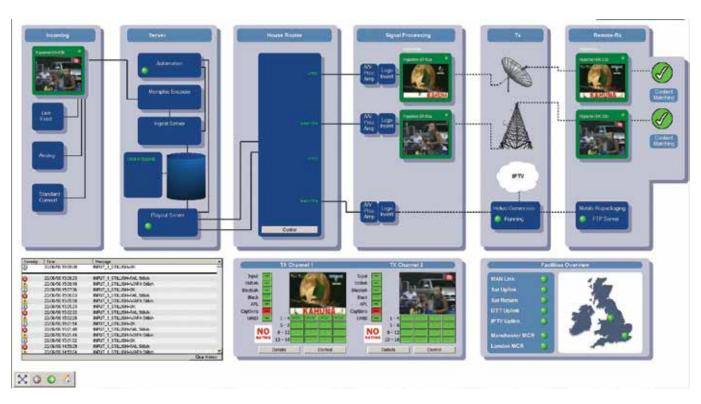
Hyperion is an integral part of a series of SAM products that are positioned at different points in the broadcast workflow. Therefore it can be deployed in a distributed system, making it possible for the first time to monitor content quality through the entire broadcast chain from ingest to transmission. By using the entire broadcast infrastructure to monitor quality, Hyperion can ensure that content failures never go on air.

By elevating the monitoring bar beyond a series of technical check points, the goal of Hyperion is to form an educated "opinion" as to whether content video, audio and metadata is meeting the quality standards to satisfy viewers as well as the contractual requirements necessary to generate revenue for the operator.

Fully programmable, Hyperion "opinions" can be tailored to the exact requirements of each installation. No other monitoring technology has ever even attempted to offer Hyperion's "intelligent" content evaluation.

At its core, Hyperion consists of a variety of detection algorithms that are designed to evaluate what is "normal" in various program types, according to the specifications of each customer installation. These algorithms interpret whether the content lacks value by matching its actual behavior with a pre-set profile of expected behavior.

The factors monitored in each profile, for example, may include the motion content of the video signal, the intensity of color or the amount of darkness. Unlike conventional monitoring systems, Hyperion detection works on "stillish" and not absolutely still pictures, or blackish and not absolutely black pictures. Hyperion assumes that if a picture is largely still then it is probably not valuable and probably not fulfilling its role of generating revenue. These alarms have configurable thresholds so that content does not alarm unnecessarily. Of course Hyperion also contains the technical and metadata monitoring required to validate signal integrity.



Transmission Center Main Playout Monitoring

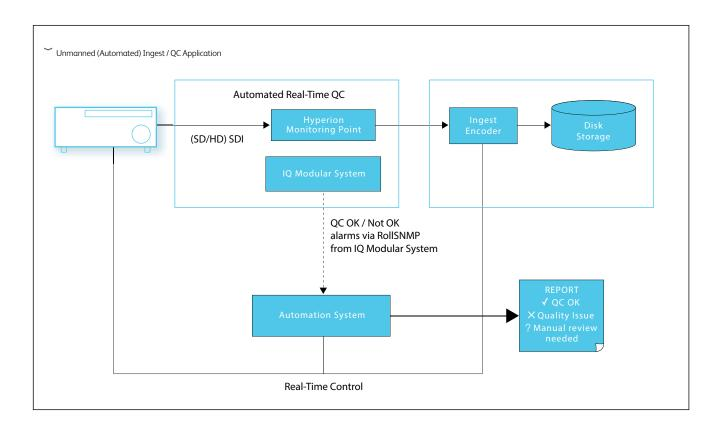
Video "Thumbnails" and Metadata Tracking Ensure Schedule Integrity

Also included with Hyperion are tools to enable remote monitoring over IP and content identification from source to output. These tools work in conjunction with automation and scheduling systems to enable signals to be tracked and verified automatically by inserting and reading back SMPTE UMID and program ID metadata. Metadata tracking ensures that the content being broadcast is exactly what the programming schedule says it should be and can report back the total number of frames of each individual piece of content transmitted both locally and from remote locations such as head ends.

As an additional visual safeguard for remote content identification, delivery of video thumbnail images support the video, audio and metadata alarm information to provide a secondary level of confidence that content is correct at both internal and remote locations through the use of inexpensive IP network bandwidth.

Multiple Reporting Options

In the event of any problems, Hyperion can notify operators of trouble through a wide choice of alerts. It can operate through the SAM RollMapTM Infrastructure Management System and it can also integrate with a variety of third party multi-viewer systems such as the Barco Hydra and NG Display Wall processors. Also provided as standard is a full SNMP control and monitoring interface for third party integration of Hyperion enabled products.



Distributed Intelligence

Because Hyperion technology is being integrated into SAM's IQ ModularTM products that process video, audio, metadata and other content, it will automatically be distributed throughout the broadcast plant where these products are installed. By using SAM infrastructure products to distribute Hyperion monitoring points in this way, customers can gain tremendous extra value throughout their operations. For example, Hyperion cards may be deployed into the ingest chain between source and Ingest Encoder to provide automated QC during the ingest process.

Transition to File-Based Operations

Not only is Hyperion a futuristic platform, it also provides a future-proof transition path for broadcast evolution. For example, it provides a metadata bridge between stream and file technologies, such as MXF, within the broadcast plant. This allows content to be tracked and monitored regardless of whether it exists in a stream or file domain. Over time, Hyperion will be implemented in all new SAM products, whether hardware or software based, thus providing a system-wide content monitoring capability with multiple monitoring points throughout the broadcast signal chain.

Hyperion represents a new generation of television monitoring and quality control. Its sophisticated capabilities enable far more efficient and cost effective content monitoring than has ever been available to the broadcast industry.

3G/HD/SD-SDI Hyperion Intelligent Processor Module

The IQHIP10 is an advanced monitoring module with revolutionary Hyperion content QC capability. Hyperion is designed to continuously and automatically monitor signal content providing verification of whether legal and technical obligations are being met and to provide guidance as to whether the content is within the required parameters to be considered as valid. For video factors such as motion level within the content, as well as the amount of darkness and amount of picture color are monitored. Audio factors reported include Dolby D/E or PCM audio presence, likeness and level information such as Silent, Quiet, Loud and Overload.

Picture regions can be monitored to allow for animated logos and on-screen graphics such as News Tickers. Alarm thresholds can all be adjusted allowing profiles to be set by the user for different material types (genres).

Content may be tracked through the broadcast chain by the insertion and reading of SMPTE UMIDs or Internal House Number, title and duration metadata. This data can be used to track content, verify that the correct content is being transmitted and even frame count the duration of every piece of content to ensure contractual obligations are being met. For ingest applications timecode information can also be interpreted and stamped on any Hyperion alarms to enable efficient location of QC alarms.

For remote content identification, delivery of video thumbnail images and audio level monitoring provide a secondary manual level of confidence that content is correct at both internal and remote locations. All alarms from this product can be integrated into the major Video display wall processors to streamline alarm reporting and reported through RollMap Network Management system or via SNMP to other vendor Control and Monitoring systems.

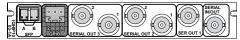
Features

- Intelligent 3G/HD/SD-SDI processing module with integrated Hyperion QC monitoring
- Dedicated monitoring outputs with OSD for hyperion audio/video alarms and audio level meter information
- Automated content QC, suited to:
 - Multi-channel playout facilities and complimentary monitoring of high value content
 - Automated ingest processes including timecode logging for accurate location of Hyperion alarms
 - Remote location monitoring such as business continuity sites and unmanned teleport facilities
- Real Time content QC against genre profiles ensure any on air issues are identified with minimal potential impact on revenue, such as scheduling errors or dropped frames on commercial content
- Remote monitoring over TCP/IP via video Thumbnails
- Legal and Technical validation of signal including detection and reporting of closed captions, content advisory rating, XDS Program data
- Automated ingest QC significantly increases throughput efficiency over manual QC processes
- Standards supported:
 - 625/25i, 525/29i
 - 720/50p, 1080/25i
 - 720/59p, 1080/29i
 - 1080/50p, 1080/59p Level A
- Single SFP cage version suitable for fiber optic transmitter and receiver options, DIN or HD-BNC SDI input or outputs, and HDMI output option for local monitoring

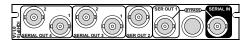
Inputs & Outputs - IQH3A/1A/3B enclosures



IQHIP1000-1A3, IQHIP1000-1B3



IQHIP1003-1A3, IQHIP1003-1B3



IQHIP1001-1A3, IQHIP1001-1B3

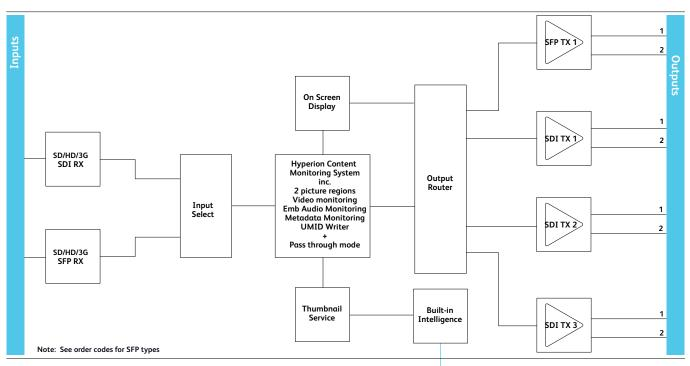
For more details on enclosure types please refer to datasheet IQH3B.

3G/HD/SD-SDI Hyperion Intelligent Processor Module

Features cont...

Why should you choose this module?

- Sophisticated Hyperion content quality management tools allow true assessment of the value of the signal, not just presence, ideal for unmanned and lowmanning operations
- Reporting of all detected alarms via RollMap Infrastructure Management System or via SNMP to other vendor control and automation systems
- Hyperion alarm data integrates with all major Video display wall processors to streamline alarm reporting in playout facilities
- Fiber optic interfacing allows extended transmission distances for 3Gbps and HD SDI signals
- Full RollCall and SNMP compatibility allows easy integration with SAM or third party network management systems providing an all-inclusive monitoring and control solution



[○] Block Diagram for IQHIP10 Range

Network Intelligence, Control & Monitoring

3G/HD/SD-SDI Hyperion Intelligent Processor Module

Technical Specification

Inputs and Outputs

Signal Inputs

Electrical 3Gbit/s SDI, SMPTE 424M

1.5Gbit/s HD-SDI, SMPTE 292M

270 Mbit/s SDI, SMPTE 259M-C

Connector / format BNC/75ohm panel jack on standard SAM

connector panel

Input cable length TBC

Fiber Signal Input

Inputs 1

Optical 3 GBit/s HD-SDI, 1.485 GBit/s HD-SDI or 270 Mbit/s

SD-SDI

Connector / Format LC singlemode Standard SMPTE 297-2006

Signal Outputs

Electrical 3Gbit/s SDI, SMPTE 424M

1.5 Gbit/s HD-SDI, SMPTE 292M 270 Mbit/s SDI, SMPTE 259M-C

Connector / format BNC/75ohm panel jack on standard SAM

connector panel HD / SD-SDI Outputs x 7 (1

selectable main or monitoring)

Return loss >-15dB to 1.5GHz, better than -10dB to 3GHz

Fiber Signal Output

Optical 3 GBit/s HD-SDI, 1.485 Gbit/s HD-SDI or 270 Mbit/s

SD-SDI

Connector / Format LC singlemode
Conforms to SMPTE 297-2006
Outputs Up to 2*

*Note: Optical I/O and control dependant on type

of SFP module fitted

Controls

Indicators

Power OK (Green)
CPU OK (Flashing)

Content Status Summary

OK (Green) Warning (Yellow) Error (Red)

Functions

Pattern select Black, 100% Color Bars, 75% Color Bars, SMPTE

Bars, Tartan Bars, Pluge Ramp, H Sweep, Pulse

and Bar, Burst

Monitor output select On Screen Display

Video

Main/Monitoring (Output pair selectable)

On/Off (Output pair selectable) Video Thumbnails over TCP/IP

Motion Level (Stillish)
Picture Darkness (Blackish)
CRC/EDH Reporting
Average Picture Level
Luma High/Low
Chroma High/Low
Chroma/Luma Underflow

Video Bit Depth Black Input Status Input Standard Freeze Detect Audio Presence

Audio Type Detection (PCM, Non-PCM, Dolby

E, AC3, MPEG Audio (SMPTE 338M)

Audio Bit Depth
Audio Level Metering
Audio Silence
Audio Quiet
Audio Loud

Audio Overload
Audio Out of Phase (Polarity)

Audio Mono/Stereo Detectio
Metadata SMPTE UMID (Insert, Report and Scrub)

Program ID

House Number Watermarking (Insert, Report

and Scrub)

Closed Captions Detection (CEA608, CEA708) Signaling detection (WSS, AFD (inc SMPTE 2016),

VI)

Content Advisory Rating (XDS, V-chip)

ANC Timecode (720p, 1080i)
VITC Timecode (525, 625)
User Definable ANC Detectors
Dolby E Guardband reporting

Timecode Logging

On screen display Picture Region Configuration On/Off

Audio Level Meters Audio Presence and Type

Content advisory system and rating 2 x 19 character caption generators

Timecode display Average picture level

User memories 16 x Save / Recall / Rename

Specifications

Electrical

Standards supported 1080/50p, 1080/59p, 1080/60p

750(720)/60p, 1125(1080)/30 750(720)/59p, 750(720)/50p, 1125(1080)/29i, 1125(1080)/30p

1125(1080)/29p, 1125(1080)/25i, 1125(1080)/25p,

1125(1080)/24p

1125(1080)/23p, 525(480)/29i,

625(576)/25i

Power Consumption

 IQHIP1000-1A3
 12 W max (A frames)

 IQHIP1000-1B3
 11.5 PR (B frames)

 IQHIP1001-1A3
 13 W max (A frames)

 IQHIP1001-1B3
 12.5 PR (B frames)

 IQHIP1003-1A3
 13 W max (A frames)

 IQHIP1003-1B3
 12.5 PR (B frames)

3G/HD/SD-SDI Hyperion Intelligent Processor Module

Ordering Information

Order codes for IQH3B enclosures

IQHIP1000-1B3

3G/HD/SD-SDI Hyperion Intelligent processing and content monitoring module. 7 SDI main or monitoring OSD outputs.

IQHIP1001-1B3

3G/HD/SD-SDI Hyperion Intelligent processing and content monitoring module with power fail relay input bypass. 6 SDI main or monitoring OSD outputs.

IQHIP1003-1B3

3G/HD/SD-SDI Hyperion Intelligent processing and content monitoring module. 1 SDI configurable input or output, 5 SDI main or monitoring OSD outputs. 1 SFP cage

Order codes for IQH3A/1A enclosures

IQHIP1000-1A3

3G/HD/SD-SDI Hyperion Intelligent processing and content monitoring module. 7 SDI main or monitoring OSD outputs.

IQHIP1001-1A3

3G/HD/SD-SDI Hyperion Intelligent processing and content monitoring module with power fail relay inpur bypass. 6 SDI main or monitoring OSD outputs.

IQHIP1003-1A3

3G/HD/SD-SDI Hyperion Intelligent processing and content monitoring module. 1 SDI configurable input or output, 5 SDI main or monitoring OSD outputs. 1 SFP cage

For more details on enclosure types please refer to datasheet IQH3B

Fiber SFP options

FC1-13T1 - Single 1310nm Tx

FC1-13T2 - Dual 1310nm Tx

FC1-15T1 - Single 1550nm Tx

FC1-15T2 - Dual 1550nm Tx

FC1-R1 - Single Rx

FC1-13TR - Transceiver 1310nm/Rx

FC1-HDBT2 - HD-BNC Dual Tx

FC1-HDBR2 - HD-BNC Dual Rx

FC1-HDMI2 - HDMI Tx with 2m cable

CWDM Tx - Wavelengths available on request

Note: Fiber SFP type must be ordered in addition to the module.

Tracking Content - The Power Of Media Biometrics

One of the biggest practical challenges of multi-channel broadcasting is keeping track of all the content. It is clearly economically impractical to have eyeballs on every channel and variants through a major installation like a master control room or a playout center.

The accepted solution is to monitor by exception. Assume everything is working perfectly, and only sound the alarm if something is detected to be at fault. This is a sound principle, and one on which complex plants in other industries work

The challenge with media is that the fault conditions are more subtle than a simple yes or no. Is it the right content? Is the video present but frozen? Is the audio present but silent? All these and many more are issues which need to be monitored, and which it is hard to do automatically.

These issues can be summarized under three broad headings:

- Is this the right content, or has something been routed incorrectly in the network
- Are the audio and video elements travelling along similar path lengths, or has their synchronization slipped
- Is there a change in quality?

While there have been technological solutions to this in the past, they have not been very successful, not least because they take a long time to register errors. Typically such systems can take as long as 90 seconds to lock up, by which time the complaints from viewers will already be flooding in.

There is a need for a new technology which can be used for automated content tracking – what we call **Media Assurance**. The core requirements might be summarized as:

- Both creating and detecting measurements in realtime
- Capable of accurately comparing and confirming content within seconds
- Independent of changes to resolution, framerate, and multiple encodings
- Non-destructive and invisible in operation
- Depending upon metadata which is very small, allowing it to be carried with the signal or over a separate network with effectively no increase in the payload
- Capable of meeting the three key requirements above and being extensible to other functionality as required

This is the background to the decision by SAM to develop a new form of content fingerprinting to meet all of these challenges and aspirations.

Media Biometrics

Media Biometrics is the name given to a unique signature technology developed by SAM, and now implemented in a number of its products.

The underlying principle is that the algorithms look at the media file – video and audio – in both spatial and temporal planes, the way that a human would perceive it. The resulting signature, because it contains the essence of the picture and sound, is therefore impervious to format, frame rate, aspect ratio and color shift processing.

This is absolutely central to the Media Assurance system: Media Biometrics can match content after any of the processes which typically take place in a delivery system, for instance. An original signal may be up- or down-converted, passed through a color legalizer, and compressed for transmission, but Media Biometrics will still recognize it as the same content.

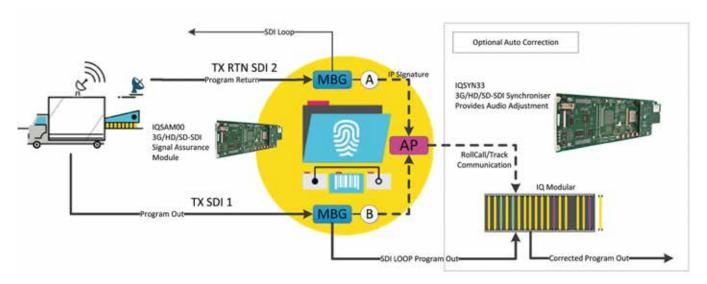
Media Biometrics is also sensitive to small motion in the picture. Earlier attempts at detecting frozen video using signatures failed on some content: a one-to-one news interview, for example, didn't always have enough motion for the system to detect.

Despite this, the amount of data associated with Media Biometrics is tiny. The payload is measured in bytes per frame. A new signature is generated for each video frame, and the data is continuously streamed, meaning that the very small Media Biometrics stream can be handled over the same network, or across a business network associated with the media.

Although many of its uses will be found in video systems, Media Biometrics is also applicable to radio. The audio and video footprints are self-contained, allowing it to detect lipsync errors. The system works equally well without a video component for broadcasters who also want to use it to track the health of radio channels.



Tracking Content - The Power Of Media Biometrics



Media Biometrics deployed in a lip sync application for live production

Architecture

Media Biometrics is not a standalone product or system. It is designed to be embedded into key points of the architecture.

There are two elements to the system. The first is the MBG, or Media Biometric Generator. This, as its name suggests, creates the signature. It can be embedded in anything that generates content.

The SAM Kahuna production switcher, for example, has MBGs on all 64 of its outputs. The Sirius 800 routers have MBGs on each input to the embedded multi-viewer. Other products, which create a significant new version of content, can have embedded MBGs. The output is the reference signature.

The second part of the system is the AP, the Assurance Point. An AP compares the new signature to the reference signature and determines if they are the same. Because of the power of the correlation algorithms built into Media Biometrics, an AP will lock up to the stream of data within two seconds (plus signature-sending network delay), generating accurate reporting from that time.

As will be embedded in content-aware and schedule-aware processes, at critical points in the workflow. Signals may pass through many APs across the content chain. This gives an automated decision-making process which is very quick to respond and resilient to false triggers.

As well as being implemented in SAM products including IQ and ICE, APs can run as software on COTS (commercial off the shelf) hardware. A standard computer will support a large number of AP instances simultaneously.

Implementation

One way in which Media Biometrics can be used is within SAM's control and monitoring architecture. The RollCall system provides control and monitoring for the SAM product range, It also has a library of third party devices which can be monitored via SNMP, serial or GPI interfaces.

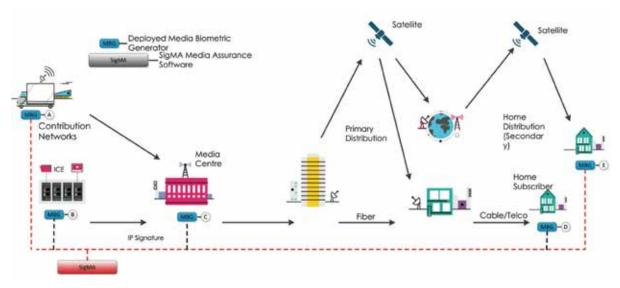
The addition of an AP to a RollCall monitoring point allows the health of the content to be checked anywhere downstream. This means the system reacts within seconds to conditions including:

- Absence of video or audio
- Incorrect audio or video
- · Lip sync errors
- Audio mapping errors Media Biometrics currently supports 32 audio channels
- Video still or audio silence
- Media match confirmation that two signals are the same

Where RollCall is used in conjunction with RollMap, to provide a graphical representation of systems, then multiple APs can be used to track the source of a problem.

RollMap is designed to plot and monitor both local facilities and geographically-distributed operations. Media Biometrics fits into this environment, and can identify problems at any location equipped with an AP. It can be used to monitor off-air in a remote site, for example, to ensure that only scheduled content is transmitted.

Tracking Content - The Power Of Media Biometrics



Media Biometrics deployed as part of a network wide media assurance system

The above example system consists of the following components:

MBG A

 $1x\,IQSAM00$ modular card within the OB environment, (1x AP, 2x MBG)

MBG B

ICE Integrated MBG, Playout, (8x MBG)

MBG C

1x IQMBG80 modular Card, Master Control Processing, (8x MBG)

MBG D & E

2x IQMBG80 modular Card, Return feed monitoring, (16x MBG)

The number and type of SigMA Assurance Point (AP) licences is determined by the level of monitoring required at each stage of the workflow.

In this case it is deemed sufficient to provide one standard SigMA licence and one Professional SigMA licence per channel. The Standard AP is used to monitor the signal integrity post IQ Modular processing and the Professional licence prior to transmission for media Match and lip sync errors.

Roadmap

As currently implemented, Media Biometrics delivers intelligent content checking, this provides a significant advance in systems monitoring, helping broadcasters build resilient delivery systems and get closer to the economic goal of lights-out playout.

The core technology is capable of considerable extension, and SAM has a roadmap for further applications. Some of these will add further to the technical quality assurance portfolio, and some will add new commercial capabilities.

Quality matching – with extensions to the core signature generation process, while still staying with a compact payload, it will be practical to develop a metric for signal degradation, based on PSNR (peak signal to noise ratio, the most common error metric to compare image compression quality). With multiple APs, it will be possible to identify any process responsible for significant quality loss.

Absolute delay – rather than the relative delay between audio and video which can be measured for lip sync errors, future enhancements will allow the measurement of the absolute delay across the signal paths. Any change in the delay will be an indicator of problems with hardware or routing, which may be a precursor to a complete failure.



Tracking Content - The Power Of Media Biometrics

Intelligent diagnostics – while an operator can identify the source of a problem through the use of multiple APs, in future this could be automated with the system simply reporting to the operator the area of failure.

Media identification – due to Media Biometrics' small payload size and powerful correlation algorithms it would be practical to create a complete library of signatures for checking content against. This would have applications in rights management for example.

Schedule-aware media identification – taking the same concept a step further, by integrating playlists from automation systems such as Morpheus, Media Biometrics can be used to check that the right content is being transmitted. Checking that the right commercials are transmitted is particularly important where advertising is localized and a single channel may have many subregions.

Conclusion

The attractions of getting a signature from a video stream and using it to check that we have the same stream further down the pipeline are obvious. It is an excellent way to improve quality and to reduce operational costs.

The inescapable fact is that all previous efforts in this field have failed. They take too long to match – 90 seconds is not uncommon – or they cannot cope with some content, or the data payload is too large.

Media Biometrics succeeds in these three areas. Correlation takes around two seconds. The core technology is agnostic to anything that is likely to happen to a signal in the delivery chain, from minimal movement to color correction, from aspect ratio conversion to logo insertion. Finally, the payload is remarkably tiny.

It is implemented as part of a system or network-wide control and monitoring system, providing a service-oriented approach to quality and supervision. It extends the capabilities of monitoring by exception. It is cost-effective, and proven.

Media Biometrics is an important step towards fully automated multi-channel, multi-platform delivery, a step change in the quest for lights out broadcast operations.

For more information on Media Biometrics enabled products go to the SAM website

3G/HD/SD-SDI Signal Assurance Module

The IQSAM00 provides a fast and efficient way to monitor video and audio confidence and timing at various points within an SDI system. In broadcast systems maintaining the association and timing between video and audio signals to avoid an objectionable viewer experience has always involved a lot of time consuming set up, testing and monitoring by broadcast engineers and staff, but now IQSAM00 can provide the monitoring confidence that everything is correct and remains correct during live operation. It does this by generating and comparing video and audio signatures from the SDI stream and reporting back the delay value and an accuracy confidence, all without the need for potentially intrusive metadata insertion, or watermarking.

IQIQSAM00 can operate as a purely SDI based module to compare two SDI streams (one 'known good' and one 'measured') in a 'probe' type application, or can transmit and receive fingerprints over IP for comparison with units at different locations within the facility or at a remote site. IQSAM00 can compare the signals quickly and reliably with typical confidence times of sub 5 seconds achieved for common applications and material types. Being fully compatible with SAM's RollMap graphical monitoring software means that signal confidence and delay values from across the system can be shown in a single display graphic providing system timing confidence 'at a glance'. Alternatively native SNMP support enables the IQSAM00 to be integrated with other network management systems used for 'in house' monitoring operations.

Features

- Compares two signals for video and audio identity confidence and timing differences with accuracy to 1ms
- Has the flexibility to operate as a local signal probe comparing 2 SDI inputs, or compare local SDI with remote signature information received via IP link using the SAM Media Biometrics technology
- Handles and can check the channel mapping of up to 16 channels of embedded audio present on the incoming SDI stream
- Either input can be routed to either output for signal chain transparency
- Measures both absolute video and audio delays and is robust to format conversion, ARC changes and IP compression
- Generates Media Biometric signatures from each input for analysis by other Media Biometrics enabled units
- Standards supported:
 - 3G-SDI to SMPTE 424M/425M level A compatible
 - HD-SDI to SMPTE292M/274M/296M
 - SD-SDI to SMPTE259M-C
 - Fiber to SMPTE 297-2006
- SFP cage enables I/O over fiber or additional SDI via HD-BNC
- 16 x user memories, save/recall/rename
- RollTrack delay values created to enable delay correction by other RollTrack enabled units
- RollCall control and monitoring compatible with standard logging and reporting features

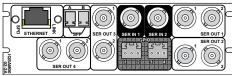
Why should you choose this module?

- Quickly and reliably detects any video or audio routing and lipsync errors in the system and provides measurements and alerts to work in harmony with Network management systems
- Can be used to measure signals that have undergone format or ARC conversion, or for remote 'off-air' applications where the signal will have been compressed and decoded
- Providing delay values via SAM's RollTrack low level control system allows connected units to automatically adjust any unwanted audio delay errors, ideal for use in remote locations or low-staffing situations
- Full RollCall and SNMP compatibility allows easy integration with SAM, or third party, network management systems providing an all-inclusive monitoring and control solution

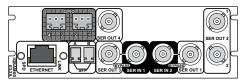
Inputs & Outputs - IQH3A/1A/3B enclosures



IQSAM0000-1A3, IQSAM0000-1B3

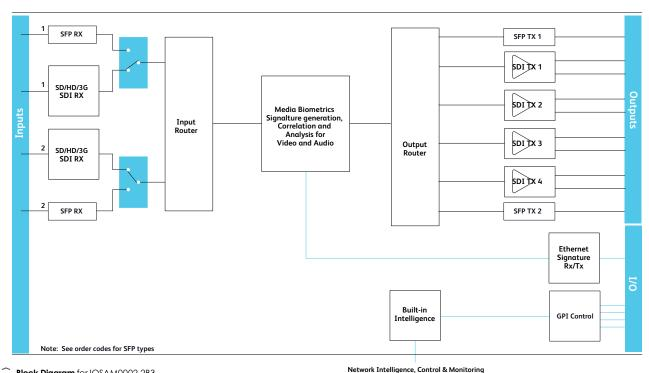


IQSAM0002-2A3, IQSAM0002-2B3



IQSAM0003-2A3, IQSAM0003-2B3

3G/HD/SD-SDI Signal Assurance Module



○ Block Diagram for IQSAM0002-2B3

Technical Specification

Inputs and Outputs

Signal Inputs

SDI Inputs

3Gbit/s SDI, SMPTE 424M (425M-level A) Electrical

1.5Gbit/s HD-SDI, SMPTE 292M 270 Mbit/s SDI, SMPTE 259M-C

Connector / format BNC/75ohm panel jack on standard SAM

connector panel

Input cable length Up to 80m Belden 1694A @ 3Gbps

Up to 150m Belden 1694A @ 1.5 Gbps Up to 250m Belden 1694A @ 270 Mbps

Fiber Signal Input

Inputs 2 x*

3 GBit/s HD-SDI, 1.485 GBit/s HD-SDI or 270 Mbit/s Optical

SD-SDI

Connector / Format LC singlemode SMPTE 297-2006 Standard

Signal Outputs

SDI Output Up to 8 pair selectable from input 1, 2

Electrical 3Gbit/s SDI, SMPTE 424M 1.5 Gbit/s HD-SDI, SMPTE 292M 270 Mbit/s SDI, SMPTE 259M-C

Connector / format BNC/75ohm panel jack on standard SAM

connector panel HD / SD-SDI Outputs x 7 (1 selectable main or monitoring)

>-15dB to 1.5GHz, better than -10dB to 3GHz

Fiber Signal Output

Return loss

Optical 3 GBit/s HD-SDI, 1.485 Gbit/s HD-SDI or 270 Mbit/s

SD-SDI

Connector / Format LC singlemode SMPTE 297-2006 Conforms to Outputs Up to 2*

> *Note: Optical I/O and control dependant on type of SFP module fitted

Controls Indicators

Power OK (Green) CPU OK (Flashing)

Content Status

Summary OK (Green)

Warning (Yellow)

Error (Red)

Functions

Monitor output select Main/Monitoring (Output pair selectable)

Channel 1/2 Input & Output select

Audio alarm Threshold settings

Detection Range

Detection range offset 0 - 10 seconds

Audio channel names Channels 1 - 16 user configurable Audio channel mapping Channels 1 - 16 for input 1 to 2 16 x Save / Recall / Rename User memories

Reporting & Logging Input Loss; Input Line Standard; lipsync

confidence, relative video and audio delays, absolute video and audio delays, audio timing alarms, embedded audio state, audio routing

state

Video Input Status, Audio Input Status, Information Window

RollTrack Index Up to 16 RollTrack destinations

RollTrack Sources Unused, Input state & Std, Video confidence, video delay, Audio delay (absolute & relative),

audio timing warning, GPI/O state

Resets all module settings to factory specified Factory Default

default values and clears memories

Default Settings Resets all module settings to factory specified

defaults but does not clear memories

Software restart of the module Restart

3G/HD/SD-SDI Signal Assurance Module

Technical Specification

Module Information

"Reports following module information: Software version, Serial number, Build number, KOS version, Firmware version, PCB version

Specifications

Electrical

Standards supported

1080/50p, 1080/59p, 1080/60p,750(720)/60p, 750(720)/59p, 750(720)/50p, 1125(1080)/29i, 1125(1080)/30p*, 1125(1080)/29p*, 1125(1080)/25i, 1125(1080)/25p*, 1125(1080)/24p*,

1125(1080)/23p*, 525(480)/29i, 625(576)/25i * Note: Must be the same standard on both

inputs

Power Consumption

Module power consumption

14.5W Max (A frames) 14 PR (B Frames)

Ordering Information

Order codes for IQH3B enclosures

IQSAM0000-1B3

3G/HD/SD-SDI Signal Assurance Module. 2 SDI inputs, 2 SDI outputs, 1 SFP interface, 2 GPIs, Ethernet I/O.

IQSAM0002-2B3

3G/HD/SD-SDI Signal Assurance Module. 2 SDI inputs, 8 SDI outputs (group selectable), 1 SFP interface, 4 GPIs, Ethernet 1/0.

IQSAM0003-2B3

3G/HD/SD-SDI Signal Assurance Module with dual relay input bypass. 2 SDI inputs, 5 SDI outputs (group selectable), 1 SFP interface, 4 GPIs, Ethernet I/O.

Order codes for IQH3A/1A enclosures

IQSAM0000-1A3

3G/HD/SD-SDI Signal Assurance Module. 2 SDI inputs, 2 SDI outputs, 1 SFP interface, 2 GPIs, Ethernet I/O.

IQSAM0002-2A3

3G/HD/SD-SDI Signal Assurance Module. 2 SDI inputs, 8 SDI outputs (group selectable), 1 SFP interface, 4 GPIs, Ethernet I/O.

IQSAM0003-2A3

3G/HD/SD-SDI Signal Assurance Module with dual relay input bypass. 2 SDI inputs, 5 SDI outputs (group selectable), 1 SFP interface, 4 GPIs, Ethernet I/O.

For more details on enclosure types please refer to datasheet IQH3B.

Fiber SFP options

FC1-13T1 - Single 1310nm Tx

FC1-13T2 - Dual 1310nm Tx

FC1-15T1 - Single 1550nm Tx

FC1-15T2 - Dual 1550nm Tx

FC1-R1 - Single Rx

FC1-13TR - Transceiver 1310nm/Rx

FC1-HDBT2 - HD-BNC Dual Tx

FC1-HDBR2 - HD-BNC Dual Rx

FC1-HDMI2 - HDMI Tx with 2m cable

CWDM Tx - Wavelengths available on request

Note: Fiber SFP type must be ordered in addition to the module.

3G/HD/SD-SDI Signal Assurance Module

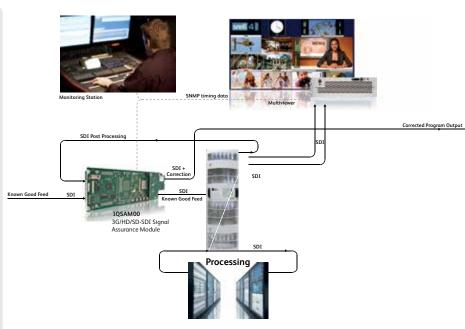
IQSAM00 Applications

This example shows an efficient way to monitor and correct video and audio timing where a known good signal is being wrapped around a router for additional processing such as down conversion or logo insertion.

IQSAM00 provides a fast and efficient way to monitor video and audio timing at various points within an SDI system. It does this by generating and comparing video and audio signatures from the SDI stream and reporting back the delay value and an accuracy confidence, all without the need for potentially intrusive metadata insertion, or watermarking.

Accurate to 1ms and a less than 5 second timing detection window enables IQSAM00 to send timing and confidence values to any network management or monitoring system via SNMP, or direct to any SAM RollCall enabled products.

Any timing issues can also be corrected by the IQSAM00 via it's built in audio correction option to provide delay adjustment.





IQMBG80 Provisional Data

8 Channel 3G/HD/SD-SDI Media Biometrics Generator

The IQMBG80 generates media biometrics signatures containing vital video and audio information from up to 8 independent SDI inputs and transmits them over an Ethernet IP link.

SAM Media Biometrics takes the 'fingerprinting' concept a step further by using advanced techniques to both identify media and discover content errors regardless of the content and, in most cases, the processing that has been applied to the content.

IQMBG80 Media Biometrics generators are designed to provide a low barrier to entry for customers wishing to integrate the system into their existing workflows. Handling up to 8 SDI inputs in a space efficient single width modular form factor allows media biometrics signatures to be cost-effectively transmitted to either a Media Biometrics SigMA based system, or a downstream IQSAM00 module for analysis and error reporting.

Features

- Generates Media Biometric signatures from up to 8 SDI inputs and transmits them over IP link for analysis by other Media Biometrics enabled units
- Signatures contain video data and 16 channels of audio data, transmitted frame by frame
- Dedicated IP streaming output connection
- Standards supported:
- 3G-SDI to SMPTE 424M/425M level A compatible
- HD-SDI to SMPTE292M/274M/296M
- SD-SDI to SMPTE259M-C
- Ethernet IP to IEEE 802.3
- RollCall control and monitoring compatible with standard logging and reporting features

Why should you choose this module?

- SAM's media biometrics technology quickly and easily detects any media errors in the system and provides measurements and alerts to work in harmony with Network management systems
- Full RollCall and SNMP compatibility allows easy integration with SAM, or third party, network management systems providing an all-inclusive monitoring and control solution


Inputs & Outputs - IQH3A/1A/3B enclosures



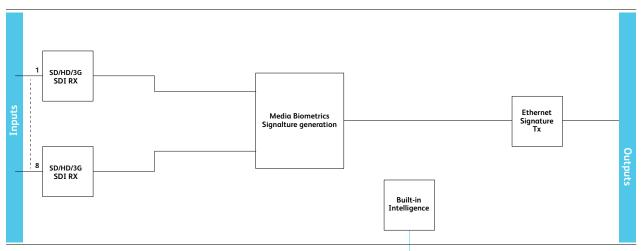
IQMBG8000-1A3, IQMBG8000-1B3



IQMBG8001-1A3, IQMBG8001-1B3



IQMBG8002-2A3, IQMBG8002-2B3



Network Intelligence, Control & Monitoring

Block Diagram for IQMBG8000-1B3

IQMBG80 Provisional Data

8 Channel 3G/HD/SD-SDI Media Biometrics Generator

Technical Specification

Inputs and Outputs

Signal Inputs

SDI Inputs 8 x

Electrical 3Gbit/s SDI, SMPTE 424M (425M-level A)

1.5Gbit/s HD-SDI, SMPTE 292M 270 Mbit/s SDI, SMPTE 259M-C

Connector / format HD-BNC/BNC 75ohm panel jack on standard

SAM connector panel

Input cable length Up to 80m Belden 1694A @ 3Gbps

Up to 150m Belden 1694A @ 1.5 Gbps Up to 250m Belden 1694A @ 270 Mbps

Signal Outputs

Ethernet Output Up to 8 media biometric signatures Electrical 10/100 baseT Ethernet to IEEE 802.3

Connector / format RJ-45 panel jack on standard SAM connector

panel

Controls

Indicators

Power OK (Green)
CPU OK (Flashing)
Content Status

Summary

OK (Green) Warning (Yellow) Error (Red)

Link Up (Green)

Rate 10Mbps (Yellow), 100Mbps (Green)

Functions

Reporting & Logging Input Loss; Input Line Standard;

Information Window Video Input Status,

RollTrack Index Up to 16 RollTrack destinations
RollTrack Sources Unused, Input state & Std

Factory Default Resets all module settings to factory specified

default values and clears memories

Default Settings Resets all module settings to factory specified defaults but does not clear memories

Restart Software restart of the module Module Information "Reports following module information:

software version, Serial number,

KOS version, Firmware version, PCB version

Specifications

Electrical

Standards supported 1080/50p, 1080/59p, 1080/60p,750(720)/60p,

750(720)/59p, 750(720)/50p, 1125(1080)/29i,

1125(1080)/30p*, 1125(1080)/29p*, 1125(1080)/25p, 1125(1080)/25i, 1125(1080)/25p*, 1125(1080)/24p*,

1125(1080)/23p*, 525(480)/29i, 625(576)/25i

Power Consumption

Module power

consumption TBC W Max (A frames)

TBC PR (B Frames)

Ordering Information

Order codes for IQH3B enclosures

IQMBG8000-1B3

3G/HD/SD-SDI Media Biometrics Generator. 8 SDI inputs (HD-BNC), Ethernet Output.

IQMBG8001-1B3

3G/HD/SD-SDI Media Biometrics Generator. 6 SDI inputs (BNC), Ethernet Output.

IQMBG8002-2B3

3G/HD/SD-SDI Media Biometrics Generator. 8 SDI inputs (BNC), Ethernet Output.

Order codes for IQH3A/1A enclosures

IQMBG8000-1A3

3G/HD/SD-SDI Media Biometrics Generator. 8 SDI inputs (HD-BNC), Ethernet Output.

IQMBG8001-1A3

3G/HD/SD-SDI Media Biometrics Generator. 6 SDI inputs (BNC), Ethernet Output.

IQMBG8002-2A3

3G/HD/SD-SDI Media Biometrics Generator. 8 SDI inputs (BNC), Ethernet Output.

For more details on enclosure types please refer to datasheet IQH3B

IQQSM00

3G/HD/SD-SDI Quad Split Monitor

The IQQSM00 provides both SDI and HDMI monitoring outputs for up to four HD-SDI 3 Gbit/s, 1.5 Gbit/s or 270 Mbit/s SD-SDI inputs. Generated in a quad split format at resolutions up to 1920x1080 it enables convenient source monitoring on a single display with the option of feeding the SDI output into a router for remote monitoring applications. With inputs capable of handling a mix of formats and frame rates, the IQQSM00 comes in a space efficient modular package with the added benefit of user definable on-screen captions for easy image identification.


Features

- Easy to use, quad-split multi-viewer
- Output Support for HDMI at resolutions up to 1920 x 1080, and SDI
- Genlock reference to provide phase aligned output
- 32 user definable memories for storing and recalling image identifiers etc
- Standard quad-split display using equal image sizes, with single image zoom function
- Controllable borders and image identification via user definable caption, 1 per image
- Standards supported:
 - 3G-HD to SMPTE424M
 - HD-SDI to SMPTE292M
 - SD-SDI to SMPTE259M-C
- Rear panel connection via micro HDMI interface with adapter cables for standard HDMI connection
- · RollCall monitoring allows all signal paths to be managed

Why should you choose this module?

- Enables convenient local monitoring up to four video signals in a quad split view on a single monitor
- Duplicate SDI output allows the quad split signal to be routed to other areas for remote monitoring applications

Order codes



IQQSM0001-2B3, IQQSM0001-2A3

3G/HD/SD-SDI Quad Split Monitor. 4 SDI inputs, 1 SDI output, Up to 2 outputs via SFP, 6 GPIs, reference inputs via IQH3B frame reference*.

SFP options:

FC1-13T1 - Single 1310nm fiber Tx

FC1-13T2 - Dual 1310nm fiber Tx

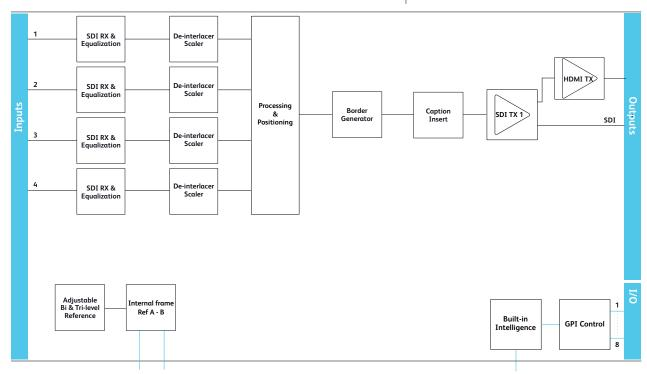
FC1-HDBT2 - HD-BNC Dual Tx

FC1-HDMI2 - HDMI Tx with 2m cable

Note: SFP type must be ordered in addition to the module.

For more details on enclosure types please refer to Frames and Hardware section.

*Note: Frame reference only available with -B rear panels and IQH3B frame.



IQH3B Chassis Reference Bus inputs

Network Intelligence, Control & Monitoring

IQQSM00

3G/HD/SD-SDI Quad Split Monitor

Technical Specification

Inputs and Outputs

Signal Inputs

SDI Inputs

Input Cable Length Up to 80m Belden 1694A @

3 Gbit/s

Up to 140m Belden 1694A @

1.5 Gbit/s

Up to 350m Belden 1694A @

270 Mbit/s

Signal Outputs

SDI Output x 1

Fiber Signal Output

Outputs

Optical 3 GBit/s HD-SDI, 1.485 Gbit/s HD-SDI or 270 Mbit/s

SD-SDI

Connector / Format LC singlemode

Conforms to SMPTE 297-2006

SMPTE 424M (HD level A/B) SMPTE 292M (HD) SMPTE 259M-C (SD)

Controls

Indicators

Power OK (Green) CPU OK (Green flashing)

Status OK (Green), Warning (Yellow),

Error (Red)

Input 1-4 3G-OK (Blue), HD-OK (Green), SD-OK (Yellow),

Loss (Red)

Reference OK (Green - tri-level), OK (Yellow - bi-level),

Loss (Red)

Video Controls

Input 1 - 4 Configuration 1, 2

Input status Present, Loss, Unknown,

Data Rate

Logging

Optical Logging

RollTrack controls On/Off, Index, Source, Address, Command,

Status, Sending RollTrack Sources Unused

Input 1 - 4 Present

Input 1 - 4 Rate Unknown

Input 1 - 4 Error Input 1 - 4 Loss Input 1 - 43G Input 1 - 4 HD Input 1 - 4 SD

Other Controls

Name, save and recall 32 user memories User memories

Specifications

Electrical 3Gbit/s SDI, SMPTE 424M

1.5Gbit/s HD-SDI, SMPTE 292M

270 Mbit/s SDI, SMPTE 259M-C / DVB-ASI

Connector / format BNC/75ohm panel jack on standard SAM

connector panel

Return loss >-15dB (270Mbit/s, 1.5Gbit/s)

>-10dB (3Gbit/s)

SD-SDI 0.2 UI (10Hz) / 0.2 UI (1KHz) Output jitter

3G/HD-SDI 1.0 UI (10Hz) / 0.2 UI (100KHz)

Optical Tx

Wavelength 1310 nm Spectral width (FWHM) >1.5 nm (typ)

0 to -5 dBm typical (-2 dBm typical) Output power

Rise and Fall Time 135 ps @ 3Gbit/s

270 ps @ 1.5Gbit/s 1.5 ns @ 270Mbit/s

>7.5:1 (typ)

Extinction ratio Link distance Up to 30 Km @ 270Mbit/s

Up to 21 Km @ 1.5Gbit/s Up to 10 Km @ 3Gbit/s

Power Consumption

Module Power Consumption (inc. HDMI SFP)

25.5 PR (B Frames) 28 W (A Frames)

IQASI82

Dual ASI Transport Stream Monitor and Switch

The IQASI82 monitors two ASI streams simultaneously for errors automatically switching from main and backup inputs depending on error criteria. Alarm management flexibility is provided by user defined criticality of alarms from TS Loss to PID monitoring and basic ETSI TR 101290 alarms.

External GPI I/O, R\$232 and Relay ports can also control functionality, allowing upstream triggering and or automated control via a third party system.

IQASI82 can be used in conjunction with RollCall Network managmnet system for advanced alarm monitoring and control.

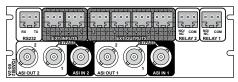
Features

- Simultaneously monitors two MPEG-2 DVB ASI Transport Streams (TS)
- Compliant with ETSI TR101290 specification and ATSC TS streams packet, burst and byte modes
- Multiple switching methods, including near-seamless (between co-timed Identical streams) and non-seamless switching, Manual or Automatic
- Transport stream monitoring and user selectable alarms, including:
 - Catastrophic failures such as no TS, loss of synchronisation or low signal level
 - User defined maximum and minimum data rates for each Transport Stream
 - Monitoring PIDs from a customer specified list up to a maximum of 64 (32 per input)
- Alarm monitoring and logging via RollCall interface or SNMP
- Relay Bypass for signal path protection
- · RollCall control and monitoring compatible

Why should you choose this module?

- Each ASI Transport stream is independently monitored with MPEG-2, DVB and ATSC standards supported
- Near-seamless switching minimises disruption to the output stream by maintaining TS synchronisation when switching between sources
- Programmable TR101290 monitoring to match each transmission system specification
- 12 Configurable GPI ports (4 inputs, 8 Outputs), 2 relays and RS232 control provide flexible external interfacing options
- Full RollCall and SNMP compatibility allows easy integration with SAM, or third party, network management systems providing an all-inclusive monitoring and control solution

Order codes



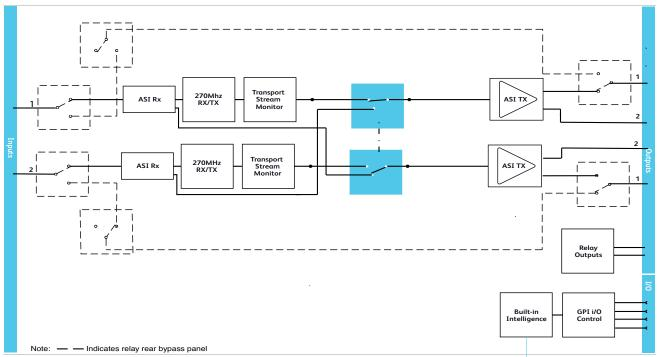
IQASI8200-2A, IQASI8200-2E

ASI Transport Stream Monitor and Switch. 2 ASI inputs, 4 ASI outputs, 12 GPIs, RS232 port, and 2 relay ports.

For more details on enclosure types please refer to Frames and Hardware section.

IQASI82

Dual ASI Transport Stream Monitor and Switch



Block Diagram for IQASI8200-2A

Network intelligence, control and monitoring

Technical Specification

Inputs and Outputs Signal Inputs

ASI 1 ASI (270 Mbit/s) ASI 2 ASI (270 Mbit/s) Standards DVB-ASI, EN50083-9

Electrical Transformer coupled 75R 800mV p-p

Signal Outputs

Serial data 4 ASI (270 MBit/s)

Control Interface

GPI 4

Electrical Opto-isolated with an internal 5V pull-up through

470R, active low 8mA

Connector / Format Standard SAM screw terminal

GPO 8

Electrical Darlington driver with 0V common, max sink current

500mA switching up to 50V

Connector / Format Standard SAM screw terminal

Indicators

 Power
 OK
 (Green)

 CPU
 OK
 (Green flashing)

 Input Status
 OK
 (Green)

 Fail
 (Red)

Remote Green Lit = selected
Local Red Lit = selected
Output source Yellow Lit = selected

RollCall Features

Status Input and Output alarm statuses

Primary Config ASI switch configuration
PID List PID management
Alarm Outputs Enable / disable

User memories None
Logging Input Status
Input Alarms

Output Alarms Output Status Misc

RollTrack Controls On/off, Index, Source, Address, Command, Status,

Sendina

Setup Versions, reset defaults, restart

Specifications

Electrical ASI transport stream

Connector / Format BNC

Standard SAM screw terminal

Power Consumption Module power

consumption 6.5 W max (A frames)

6.5 PR (B frames)

IQDBT105

DVB-T2 & DVB-T Monitoring Receiver

The IQDBT105 provides continuous off air terrestrial reception of DVB-T and DVB-T2 RF signals, to be used as part of a rebroadcast transmitter system, for example, or for direct monitoring of a transmitter. The IQDBT105 is able to monitor input RF modulation parameters, including Modulation Error Ratio, and also compare the input with a template of modulation parameters stored within the unit to provide an alarm on error conditions.

IQDBT105 can be used in conjunction with RollCall network management system for advanced alarm monitoring and control.

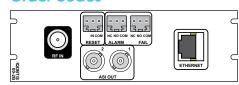
Features

- Receives DVB-T2 RF signals and converts to DVB-ASI output
- Monitors input level, Modulation Error Rate (MER) and lock status to ensure quality of service is maintained
- Able to monitor RF modulation parameters and compare with predefined templates to provide alarms on error conditions
- Seven fixed and eight programmable modulation parameter templates available
- Template parameters include: The FFT in use, Guard Interval, Constellation of PLP and L1 modulation, LDPC ratio of PLP and PAPR reduction in use
- Transport Stream Monitoring is included to monitor PAT conformance and PID presence against a user defined list of expected PIDs
- Excellent adjacent channel performance (+10dB), useful for difficult RF environments such as transmitter sites
- Receiver tuning and MER monitoring available via the RollCall Network Management system, with full access to templates and transport stream monitoring via on-board SNMP interface

Why should you choose this module?

- Ideal as an off-air receiver to provide DVB-T and T2 RF monitoring
- Provides output monitoring for DVB-T or DVB-T2 transmitter sites to check signal parameters and quality
- User defined PID matching allows transport streams to be monitored for payload and content problems
- Full RollCall and SNMP compatibility allows easy integration with SAM, or third party, network management systems providing an all-inclusive monitoring and control solution

Order codes



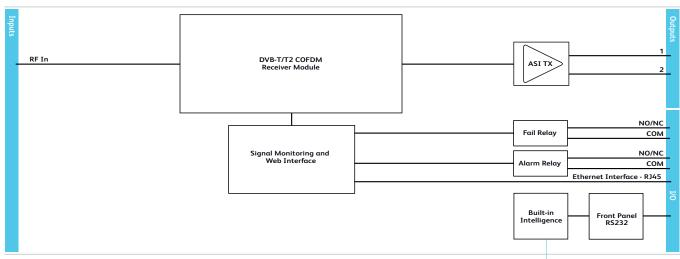
IQDBT10500-2B

DVB-T2 Terrestrial Receiver. 1 RF input, 2 ASI outputs

For more details on enclosure types please refer to Frames and Hardware section.

IQDBT105

DVB-T2 & DVB-T Monitoring Receiver



Network intelligence, control and monitoring

Technical Specification

Inputs and Outputs Signal Inputs

RF DVB-T2 (Single PLP (mode A) and multi PLP (mode B)

to EN 302 755) DVB-T (EN 300 744) 6dB typical

Return loss 6dB typical
Tuning range 178MHz to 858MHz
Input level -20dBm to -80dBm

Tuning step 125kHz 7MHz channel, 166.7kHz 8MHz channel

Connector F-type

DVB-T2 Features Modulation

Guard interval 1/4, 19/128, 1/8, 1/32, 1/128, 19/256, 1/16

Code rate 1/2, 2/3, 3/4, 5/6, 7/8, 3/5, 4/5 Modulation QPSK, 16QAM, 64QAM, 256QAM

FFT 1k, 2k, 4k, 8k, 16k, 32k Modulation status (tested with template)

Selected PLP, Pilot pattern, Constellation, Guard interval, FFT, FEC, Rotation, PAPR, Extended carrier, L1 post signalling, No of T2 frames/superframe, Time interleaving blocks/frame, No of data symbols/T2

frame, FEC blocks/interleaving frame, FEC block

length
Modulation status PLP's present

Modulation ident Cell ident, T2 system ident, network ident

Measurement and Alarms

Measured parameters Input level (dBm), MER (dB), Lock status, Frequency

(kHz), Frequency offset, Frequency error (kHz), TS bit rate, Pre LDPC BER, Pre BCH BER, LDPC error ratio, LDPC instantaneous iterations, LDPC error total/period, LDPC samples/period, LDPC mean error

rate, Tuner temperature (°C)

Alarm parameters TS sync loss, PAT repetition, PID presence against user defined list (up to 6 PIDs checked), Tuned,

Alarm relay (summary), RF input level (upper and lower) RF input level, MER (lower), Frequency error (upper and lower), T2 template error, LDPC mean error (upper), LDPC warning (upper), LDPC interation (upper), Pre LDPC BER (lower), Pre BCH BER (lower), TS bit rate (upper and lower), Receiver lock, Tuner temperature (upper and lower)

DVB-T Features Modulation

Guard interval 1/4, 1/8, 1/16, 1/32 Code rate 1/2, 2/3, 3/4, 5/6, 7/8 Modulation QPSK, 16QAM, 64QAM

FFT 2k, 8k

Modulation status Constellation, COFDM mode, Guard interval,

Hierarchy, HP FEC, LP FEC

Measurement and Alarms

Measured parameters Input level (dBm), MER (dB), Lock status, Frequency

(kHz), Frequency offset, Frequency error (kHz), TS bit rate, BER pre viterbi, BER post viterbi, UCE, UCE total,

Tuner temperature (°C)

Alarm parameters TS sync loss, PAT repetition, PID presence against

user, defined list (up to 6 PIDs checked), Tuned, Alarm relay (summary), RF input level, MER (lower), Frequency error (upper and lower), TS bit rate (upper and lower), BER pre viterbi, BER post viterbi, Receiver lock, Tuner temperature (upper and lower)

Signal Outputs

Serial data 2 ASI (270 MBit/s)

Power Consumption

Module power

consumption 4.5 PR (IQH3B Frame)

[☐] Block Diagram for IQDBT10500-2B

Blank Page

SD-HD Conversion

The SAM range of HD/SD-SDI converters offers top quality performance at every professional level. From format converters that include both analog and digital video and audio interfacing to just a straight down converter, IQ has a module to suit all applications.

For an extremely compact solution with performance and features that you would normally expect from a much larger product, the IQUDC31 offers market-leading value.

Now introducing a new UHD-4K Downconverter module able to integrate Quad-link 4K content with existing HD single-link workflows

For Related Modules see: IQMDA00 in Distribution

IQMCC30

3G/HD/SD-SDI Motion Compensated Frame Rate Converter

The IQMCC30 provides multi-rate frame-rate and format conversion for 3Gbps SDI, and HD-SDI digital video signals. Using high quality motion compensated image processing the IQMCC30 delivers high quality conversion in a compact and affordable modular form-factor ideal for broadcasters, news agencies, and content providers needing to deliver premium content to domestic and international audiences.

IQMCC30 includes a frame synchronizer, capable of referencing to a SD bi-level or HD tri-level reference and a variable aspect ratio converter with reading and writing of WSS, VI and 2016 AFD signalling. Audio handling includes audio channel routing, delay adjustment and level controls. Video metadata such as timecode, SMPTE2020 Dolby, closed captions and teletext captions can also be passed through the module or processed according to the required output standard.

To allow the module to be further tailored to system requirements software options are available to provide noise reduction, side-bar keying and logo insertion, and versions are available with SFP cages enabling fiber conversion or additional electrical outputs on HD-BNCs.

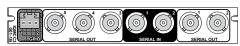
Features

- Motion compensated SD/HD/3G frame rate conversion
- High quality up, down and cross conversion including conversion aperture control and clean cut mode
- Frame synchronizer with HD Tri-sync / SD Bi-Level Reference Input and input loss detection, and filmic field detection optimizes 3:2, 2:2 picture cadences
- Aspect ratio conversion including preset ARC maps relative to conversion modes, 32 ARC user memories, pan, tilt, size, and output crop adjustments
- Aspect ratio control (signaling reading and writing) using ETSI WSS and AFD Video Index signaling (RP186, SMPTE 2016)
- Video proc. features include: gain, offset, luma clipper, horizontal and vertical picture enhancement, and adjustable RGB gamut legalization
- Metadata support Closed caption passing or processing for CEA608/708 and OP42/OP47/SMPTE2031 WST captions, and VITC or SMPTE12M timecode translation with output line adjustment (VITC)
- Additional processing options including; noise reduction (adaptive spatial and recursive), side-bar keying and logo insertion
- Processing for 16 channels of embedded audio present on the incoming SDI stream with no disturbance during video synchronizer frame wraps or drops
- Audio proc. features including: channel routing, gain, invert, delay (including tracking audio delay which seamlessly tracks the video delay) and eight internal tone generators
- Non-PCM processing features pair level routing and delay compensation. Dolby-E data is passed with a delay to match the video and with co-timed audio frame drop or repeat
- Dolby E support Detection of PCM/non-PCM audio to SMPTE 337/338M, pair routing and Dolby E header re-alignment
- Integrated Fiber I/O support via SFP module
- 16 x user memories, 2 GPI/O ports, in-built test pattern generator and 19 character scrolling caption generator
- RollCall control and monitoring compatible with standard logging and reporting features, plus RollTrack triggers available for detected module states including: Input loss and reference loss

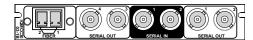
Why should you choose this module?

- Ideal for international program distribution, TV and video production and content repurposing for internet, TV and Blu-ray distribution
- Low cost and high density broadcast quality conversion solution, helping to re-define the economics of Broadcast infrastructure
- Full RollCall and SNMP compatibility allows easy integration with SAM or third party network management systems providing an all-inclusive monitoring and control solution

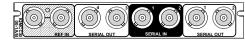
Inputs & Outputs - IQH3B enclosures



IQMCC3001-1B3



IQMCC3003-1B3



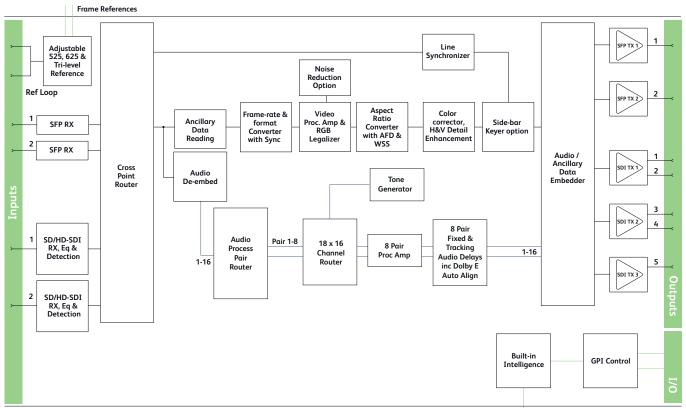
IQMCC3000-1B3



IQMCC3002-1B3

For more details on enclosure types please refer to datasheet IQH3B.

3G/HD/SD-SDI Motion Compensated Frame Rate Converter



Note: Number of inputs and outputs depends on SFP and rear panel type

Network Intelligence, Control & Monitoring

Technical Specification

Inputs	8.	Outputs			
Video Signal Inputs					

SDI Inputs

Input Cable Length Up to 80m Belden 1694A @ 3 Gbit/s

Up to 120m Belden 1694A @ 1.5 Gbit/s 100m typical (with output set to 1080p rates),

Belden 1694A @ 270 Mbit/s

Input Standard (auto detect)

, 525, 625, 720 50/59.94p,

1080 50/59.94i,

1080 50/59.94p (Levels A and B), 720/1080 23/24/25/29p, 1080 23/24/25/29psf

1 x Analog Reference with passive loop-through Analog Reference

Black (HD tri-level and SD bi-level) and Black

Burst (SD bi-level) SD bi-level - RS170A

HD Tri-level - SMPTE 240M, 274M

Fiber Signal Input

Inputs

3 GBit/s HD-SDI, 1.485 GBit/s HD-SDI or 270 Mbit/s Optical

SD-SDI

Connector / Format LC singlemode SMPTE 297-2006 Standard

Video Signal Outputs SDI Outputs up to 5

525, 625, 720 50/59.94p, Output standard

1080 50/59.94i,

1080 50/59.94p (Levels A and B), 720/1080 23/24/25/29p, 1080 23/24/25/29psf

Fiber Signal Output

3 GBit/s HD-SDI, 1.485 Gbit/s HD-SDI or 270 Mbit/s Optical

SD-SDI

Connector / Format LC singlemode SMPTE 297-2006 Conforms to Outputs Up to 2

*Note: Optical I/O and control dependant on type

of SFP module fitted

Control Interface

2 x Closing contact I/O interface (ST) (rear panel

dependant)

Block Diagram for IQMCC30 Range

IQMCC30

3G/HD/SD-SDI Motion Compensated Frame Rate Converter

Technical Specification cont...

Conversion Functions

Modes SD/HD/3Gb/s Motion Compensated Standards

Conversion

Up, down, and cross conversion

Aspect ratio conversion synchronization
Conversion processing Still process: Detects still images and applies

an aperture with full (progressive) vertical

frequency response

Enhanced still: Adds field motion detection to still process. Prevents artifacts on moving

repetitive patterns

Aspect ratio conversion AFD (SMPTE 2016), VI (RP186), WSS (L23)

(manual or auto) SD input format

Normal 4:3, Anamorphic 16:9, Letterbox 14:9,

Letterbox 16:9

SD output format Normal 4:3, Anamorphic 16:9, Letterbox 14:9,

Letterbox 16:9

Manual zoom Zoom +/- 20%

Metadata Closed caption CE608 <> CE708

Timecode conversions

Teletext subtitles WST/RDD8/SMPTE 2031

conversion

Audio Functions

Embedded audio 16-channel embedded audio processing

PCM audio processing includes channel level gain and delay compensation, as well as channel level routing with L/R swap and phase

invert feature

Non-PCM processing features pair level routing and delay compensation. Dolby E data is passed with a delay to match the video and with co-timed audio frame drop or repeat

Embedded audio Enable/Blank

Embedded Audio Routing

Processed pair 1-8 Disembed 1-8

Output Channels 1-16 Processed pair 1-8, Tone, Silence

Processed Audio Control

Invert Phase Channels 1-16

Pair 1 to 8 Gain L/R +18 dB to -18 dB in 0.1 dB steps
Pair 1-8 Manual Delay -40 to +200 ms in 1 ms steps
Global Manual Delay -40 to +200 ms in 1 ms steps

Dolby-E

Dolby-E Auto

Alignment +/- 10 line offset in 1 line steps

Tone

Frequency 100Hz to 10kHz in 100Hz steps

Processing Functions

Ancillary Data Pass/Strip
Freeze On/Off

Legalizer 700 mV, 721 mV, 735 mV, 746 mV, Off Genlock Reference lock, Input lock (same format),

Follow input (same frame rate), Free run 16 user memories

Memories16 user memoriesPatternOff, Black, Ramp, BarsCaptionOn/Off, ScrollingEdit Caption19 characters available

Proc amp

 Master Gain
 -6 dB to +6 dB (0) in 0.1 dB steps

 Black Level:
 +100 to -100 mV (0) in 0.8 mV steps

 Contrast:
 -6 dB to +6 dB (0) in 0.2 dB steps

 Saturation:
 -6 dB to +6 dB (0) in 0.2 dB steps

 Y Gamma:
 0.4 to 1.7 (1) in 0.1 steps

YC Offset: -20 to 20 (0) in 2 Luma pixel steps

Note: Defaults shown in brackets

Enhancement

Nonlinear Enhancer Frequency Band Selection: Low, Med, High

Four preset enhancement modes: Low, Med,

High, Super

Manual enhancement mode with H Gain and

H Noise rejection levels

Conversion Aperture

Vertical Frequency Band Selection: Low, Med, High

Five vertical preset enhancement levels: Soft 2,

Soft 1, Normal, Sharp 1, Sharp 2

Horizontal Five horizontal preset sharpness levels: Low 2,

Low 1, Normal, High 1, High 2

Five horizontal preset detail levels: Soft 2, Soft 1,

Normal, Sharp 1, Sharp 2

Other Controls

GPI input Low/High Select

Black, Freeze, Pattern, User Memories 1-16
GPI Output Source Black, Freeze, Pattern

GPI Output Source
User Memories
Memory Naming
Black, Freeze, Pattern
16 x Save, Recall, Rename
User configurable naming of
memories 1 – 16

RollTrack Index Up to 50 RollTrack destinations
RollTrack Sources Input Present Ch 1, Input Loss Ch 1,

Reference OK & Loss

Information Window Video Input Status, Reference Status

Factory Default Resets all module settings to

factory specified default values and clears

memories

Default Settings Resets all module settings to

factory specified defaults but does not clear

memories

Module Information Reports following module information:

Software version, Serial number, Rear Panel ID,

Frame Slot

Specifications

Reference Source

Electrical 3Gbit/s SDI, SMPTE 424M 1.5Gbit/s HD-SDI, SMPTE

292M 270 Mbit/s SDI, SMPTE 259M-C

Connector / Format BNC/75ohm panel jack on standard IQ

connector panel

 Return loss
 >-15dB (270Mbit/s, 1.5Gbit/s) >-10dB (3Gbit/s)

 Output Jitter
 SD-SDI 0.2 UI (10Hz) / 0.2 UI (1KHz), 3G/HD-SDI 1.0

UI (10Hz) / 0.2 UI (100KHz) External – HD Tri-Level / SD Bi-level / Input Video

syncs
Electrical Black (HD tri-level and SD bi-level) and Black

Burst (SD bi-level)

SD bi-level – RS170A

HD Tr-level – SMPTE 240M and 274M
Connector / Format BNC/75 ohm panel jack on standard IQ

connector panel

Embedded audio handling

HD - 24-bit synchronous 48 kHz to SMPTE 299M, SD - 20-bit synchronous 48 kHz to SMPTE 272M-A

8D - 20-011 SYNCHIONOUS 40 KHZ 10 SMP1E 27 ZM-F

IQMCC30

3G/HD/SD-SDI Motion Compensated Frame Rate Converter

Optical Outputs (Tx) 1310 (1550) nm Tx

Wavelength 1310 (1550) nm Spectral width (FWHM) >1.5 (>1) nm (typ)

Output power -2 (4) dBm Typical (±3 dBm)

Extinction ratio >7.5:1 (typ)

Transmission distance Up to 30 (50) Km max

Optical Rx

Input wavelength range Min. 1260 nm, Max. 1620 nm

Optical power input

range > -0 dBm, < -20 dBm Link distance Up to 30 Km **Power Consumption**

Module Power Consumption with Fiber 17.5PR Max

Ordering Information

Order codes for IQH3B enclosures

IQMCCC3000-1B3

Motion Compensated Frame Rate Converter, 2 SDI inputs, external reference loop & enclosure reference inputs, 4 SDI outputs

IQMCC3001-1B3

Motion Compensated Frame Rate Converter. 2 SDI inputs, 5 SDI outputs, 2 GPI/Os, reference inputs from enclosure

IOMCC3002-1B3

Motion Compensated Frame Rate Converter. 2 SDI inputs, external reference input & enclosure reference inputs, 3 SDI outputs, single SFP cage

IQMCC3003-1B3

Motion Compensated Frame Rate Converter, 2 SDI inputs, 4 SDI outputs, single SFP cage, reference inputs from enclosure

For more details on enclosure types please refer to datasheet IQH3B

Software Options

IQOPTM-NR - Software option to add noise reduction **IQOPTM-SBK** - Software option to add side-bar keying **IQOPTM-LOG** - Software option to add Logo insertion

Fiber SFP options

FC1-13T1 - Single 1310nm Tx

FC1-13T2 - Dual 1310nm Tx

FC1-15T1 - Single 1550nm Tx

FC1-15T2 - Dual 1550nm Tx

FC1-R1 - Single Rx

FC1-R2 - Dual Rx

FC1-13TR - Transceiver 1310nm/Rx

FC1-HDBT2 - HD-BNC Dual Tx

FC1-HDBR2 - HD-BNC Dual Rx

FC1-HDMI2 - HDMI Tx with 2m cable

CWDM Tx - Wavelengths available on request

Note: Fiber SFP type must be ordered in addition to the module.

3G/HD/SD-SDI Universal Up, Down and Cross Converter

Having both analog and digital interfacing along with multi-rate format conversion for 3G/HD/SD-SDI digital video signals gives the IQUDC34 a high level of flexibility and ability to handle a wide range of interfacing applications. Whether its decoding composite signals and embedding the associated analog audio, or receiving HD-SDI and de-embedding to AES, or analog audio for monitoring IQUDC34 can adapt, and using high quality motion adaptive de-interlacing and flexible scaling technology ensures that the conversion performance is first class.

IQUDC34 includes a frame synchronizer, capable of referencing to a SD bi-level or HD tri-level reference and a variable aspect ratio converter with reading and writing of WSS, VI and 2016 AFD signalling. Audio handling includes audio channel routing, delay adjustment and level controls. Video metadata such as timecode, closed captions and teletext captions can also be passed through the module or processed according to the required output standard.

To allow the module to be further tailored to system requirements software options are available to provide noise reduction and side-bar keying, and versions are available with SFP cages enabling fiber conversion or additional electrical outputs on HD-BNCs.

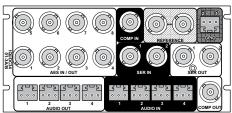
Features

- Wide range of I/O including SDI, CVBS, AES audio, analog audio and integrated Fiber support via SFP module
- High quality up, down and cross conversion including conversion aperture control
- Frame synchronizer with HD Tri-sync / SD Bi-Level Reference Input and input loss detection
- Aspect ratio conversion including preset ARC maps relative to conversion modes, selectable pan, tilt, aspect, size, and output crop adjustments
- Aspect ratio control (signalling reading and writing) using ETSI WSS and AFD Video Index signaling (RP186, SMPTE 2016)
- Video proc. features include: gain, offset, hue, horizontal and vertical picture enhancement, and RGB gamut legalization
- Metadata support Closed caption passing or processing for CEA608/708 and OP42/OP47/WST captions, VITC or SMPTE12M timecode translation, and Ancillary data bridge for 7 blocks of ANC data passing
- Additional processing options including; noise reduction (adaptive spatial and recursive), side-bar keying and linear or motion compensated frame rate conversion
- 8 AES audio I/O, balanced or unbalanced, two pairs of balanced analog audio inputs and outputs all available to/from any processed internal pair, and audio proc. features including: channel routing, gain, invert, delay and eight internal tone generators
- Processing for 16 channels of embedded audio present on the incoming SDI stream with no disturbance during video synchronizer frame wraps or drops
- Non-PCM processing features pair level routing and delay compensation. Dolby-E data is passed with a delay to match the video and with co-timed audio frame drop or repeat
- Dolby E support Detection of PCM/non-PCM audio to SMPTE 337/338M, pair routing and Dolby E header re-alignment
- In-built test pattern generator and 19 character scrolling caption generator
- 16 x user memories and 2 GPI/O ports
- RollCall control and monitoring compatible with standard logging and reporting features
- RollTrack triggers available for detected module states including: Input loss and reference loss

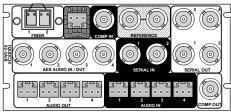
Why should you choose this module?

- It's ability to work with a wide range of analog and digital inputs along with with high quality video conversion and frame synchronization makes the IQUDC34 an ideal interfacing module for mixed analog and digital systems
- Full RollCall and SNMP compatibility allows easy integration with SAM or third party network management systems providing an all-inclusive monitoring and control solution

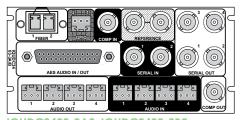
Inputs & Outputs - IQH3A/1A/3B enclosures



IQUDC3401-3A3, IQUDC3401-3B3



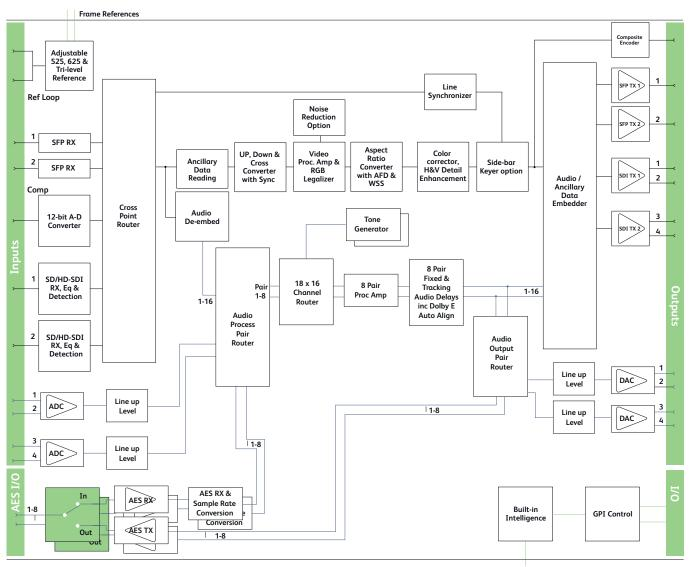
IQUDC3402-3A3, IQUDC3402-3B3



IQUDC3403-3A3, IQUDC3403-3B3

For more details on enclosure types please refer to datasheet IQH3B.

3G/HD/SD-SDI Universal Up, Down and Cross Converter



Block Diagram for IQUDC34 Range

Network Intelligence, Control & Monitoring

Technical Specification

Inputs & Outputs

Video Signal Inputs

SDI Inputs 2x

Input Cable Length Up to 80m Belden 1694A @ 3 Gbit/s

Up to 120m Belden 1694A @ 1.5 Gbit/s

100m typical (with output set to 1080p rates), Belden 1694A @ 270 Mbit/s

Belden 1694
Input Standard (auto detect)

625(576)/25i, 525(480)/29i

720 50/59p1080 50/59i 1080 50/59p level A/B

1080 25/29psf

Analog Video inputs 1 x Composite; PAL, NTSC, NTSC-J, PAL-M, PAL-N,

N4.4, SECAM with 12-bit resolution

Analog Reference 1 x Analog Reference with passive loop-through

Black (HD tri-level and SD bi-level) and Black

Burst (SD bi-level) SD bi-level – RS170A

HD Tri-level - SMPTE 240M, 274M

M:	/lap of input [Out	put			
t	to output		2	5	50		29.97		59.94	
s	standards		576i	1080i	720P	1080P	480i	1080i	720P	1080P
	25	576i	>	>	V	>	×	×	×	×
	2	1080i	>	>	•	>	×	×	×	×
	99	720P	>	>	•	~	×	×	×	×
Input		1080P	>	>	>	>	×	×	×	×
=	-26	480i	×	×	×	×	>	•	>	>
	29.	1080i	×	×	×	×	>	•	>	>
	94	720P	×	×	×	×	>	•	•	>
	59	1080P	×	×	×	×	•	•	•	\

Format Conversion I/O Grid

3G/HD/SD-SDI Universal Up, Down and Cross Converter

Technical Specification cont...

Fiber Signal Input

Inputs

Optical 3 GBit/s HD-SDI, 1.485 GBit/s HD-SDI or 270 Mbit/s

SD-SDI

Connector / Format LC singlemode Standard SMPTE 297-2006

Video Signal Outputs

SDI Outputs up to 4

Output standard 625(576)/25i, 525(480)/29i 720 50/59p, 1080 50/59i

1080 50/59p level A/B

1 x Composite; PAL, NTSC, NTSC-J, PAL-M, PAL-N Analog Video Outputs

with 12-bit resolution

Fiber Signal Output

3 GBit/s HD-SDI, 1.485 Gbit/s HD-SDI or 270 Mbit/s Optical

SD-SDI

Connector / Format LC singlemode Conforms to SMPTE 297-2006 **Outputs** Up to 2*

> *Note: Optical I/O and control dependant on type of SFP module fitted

Audio Signal Inputs/Outputs

AES/EBU I/O (software selectable)

8 Unbalanced (BNC) 8 Balanced (25D Type)

Balanced analog audio inputs

4 channels (Screw terminal connectors (ST))

Balanced analog audio outputs

4 channels (ST)

Control Interface

2 x Closing contact I/O interface (ST) (rear panel

dependant)

Conversion Functions

Conversion processing

Modes Up, down, and cross conversion

Aspect ratio conversion synchronization Still process: Detects still images and applies

an aperture with full (progressive) vertical

frequency response Enhanced still: Adds field motion detection to still process. Prevents artifacts on moving

Aspect ratio conversion

repetitive patterns AFD (SMPTE 2016), VI (RP186), WSS (L23)

(manual or auto) SD input format

Normal 4:3, Anamorphic 16:9, Letterbox 14:9,

Letterbox 16:9

SD output format Normal 4:3, Anamorphic 16:9, Letterbox 14:9,

Letterbox 16:9

Metadata Closed caption CE608 <> CE708

Timecode conversions

Teletext subtitles WST/RDD8 conversion

Audio Functions

Embedded audio 16-channel embedded audio processing

PCM audio processing includes channel level gain and delay compensation, as well as channel level routing with L/R swap and phase

invert feature

Non-PCM processing features pair level routing and delay compensation. Dolby E data is passed with a delay to match the video and with co-timed audio frame drop or repeat

Enable/Blank Embedded audio

Analog Audio

Output Level adjustment +12 dB to +24 dB (+18) Input Headroom +12 dB to +24 dB (+18)

Audio Routina

Processed pair 1-8 Disembed 1-8, AES 1-8, Analog 1-2

Embedded Output Channels 1-16

Processed pair 1-8, Tone, Silence AES 1-8 Processed pair 1-8, Tone, Silence Analog 1-2 Processed pair 1-8, Tone, Silence

Processed Audio Control

Channels 1-16 Invert Phase

+18 dB to -18 dB in 0.1 dB steps Pair 1 to 8 Gain L/R -40 to +200 ms in 1 ms steps Pair 1-8 Manual Delay Global Manual Delay -40 to +200 ms in 1 ms steps

Dolby-E

Dolby-E Auto

Alignment +/- 10 line offset in 1 line steps

Tone

100Hz to 10kHz in 100Hz steps Frequency

Processing Functions

Pass/Strip Ancillary Data On/Off Freeze Legalizer On/Off

Genlock Reference lock (Ext, Int A, Int B), Input lock

(same format), Free run

Memories 16 user memories Off, Black, Ramp, Bars Pattern Caption On/Off, Scrolling **Edit Caption** 19 characters available

Proc amp

+100 to -100 mV (0) in 0.8 mV steps Black Level: -6 dB to +6 dB (0) in 0.2 dB steps Contrast: Saturation: -6 dB to +6 dB (0) in 0.2 dB steps Y Gamma: 0.4 to 1.7 (1) in 0.1 steps YC Offset: -20 to 20 (0) in 2 Luma pixel steps

Note: Defaults shown in brackets

Enhancement

Nonlinear Enhancer Frequency Band Selection: Low, Med, High

Four preset enhancement modes: Low, Med,

High, Super

Manual enhancement mode with H Gain and

H Noise rejection levels

Conversion Aperture

Vertical Frequency Band Selection: Low, Med, High

Five vertical preset enhancement levels: Soft 2,

Soft 1, Normal, Sharp 1, Sharp 2

Five horizontal preset sharpness levels: Low 2, Low 1, Normal, High 1, High 2

Five horizontal preset detail levels: Soft 2, Soft 1,

Normal, Sharp 1, Sharp 2

Other Controls

Horizontal

GPI input Low/High Select

Black, Freeze, Pattern, User Memories 1-16

Black, Freeze, Pattern **GPI** Output Source User Memories 16 x Save, Recall, Rename Memory Naming User configurable naming of

memories 1 - 16

RollTrack Index Up to 50 RollTrack destinations

3G/HD/SD-SDI Universal Up, Down and Cross Converter

Technical Specification cont...

Optical Logging* Tx Laser Bias High Warning

Tx Power Low Warning Tx Power High Warning

Input 1 (2) Rx Power High Warning Input 1 (2) Rx Power Low Warning Input 1 (2) Rx Power Measurement

Unused, Input Present (1&2, CVBS, Fiber 1 & 2), RollTrack Sources

Input Loss (1&2, CVBS, Fiber 1 & 2), Reference OK

Information Window Video Input Status, Reference Status

Factory Default Resets all module settings to

factory specified default values and clears

memories

Default Settings Resets all module settings to

factory specified defaults but does not clear

memories

Module Information Reports following module information:

Software version, Serial number, Rear Panel ID,

Frame Slot, Licensed options

Specifications

3Gbit/s SDI, SMPTE 424M 1.5Gbit/s HD-SDI, SMPTE Electrical

292M 270 Mbit/s SDI, SMPTE 259M-C

Connector / Format BNC/75ohm panel jack on standard IQ

connector panel

Return loss >-15dB (270Mbit/s, 1.5Gbit/s) >-10dB (3Gbit/s) SD-SDI 0.2 UI (10Hz) / 0.2 UI (1KHz), 3G/HD-SDI 1.0 Output Jitter

UI (10Hz) / 0.2 UI (100KHz)

Reference Source External - HD Tri-Level / SD Bi-level / Input Video

syncs

Electrical Black (HD tri-level and SD bi-level) and Black Burst (SD bi-level)

SD bi-level – RS170A

HD Tr-level - SMPTE 240M and 274M Connector / Format BNC/75 ohm panel jack on standard IQ connector panel

Embedded audio handling

HD - 24-bit synchronous 48 kHz to SMPTE 299M,

SD - 20-bit synchronous 48 kHz to SMPTE 272M-A

Digital Audio Input (Unbalanced)

Connector/Format BNC

PCM: 25 - 96 kHz; Non-PCM: 48 kHz Sample Frequency

>500 m of RG59 cable Input Cable Length

Impedance 75 Ohms AFS3id Standard

Digital Audio Input (Balanced)

Connector/Format 25Way-D

PCM: 25 - 96 kHz; Non-PCM: 48 kHz Sample Frequency

Input Cable Length >150 m of AES3 cable

110 Ohms Impedance Standard AES3

Digital Audio Output (Unbalanced)

Connector/Format

1 V p-p typical into 75 Ohms Level

AES3id Standard

Digital Audio Output (Balanced) 25Way-D Connector/Format

3 V p-p typical into 110 Ohms Level

Standard AES3 Analog Audio Input (Balanced)

Connector/Format Screw Terminals (ST) 10 k Ohms Analog Input Impedance Frequency Response 20 Hz to 20 kHz (+/- 0.1 dB)

Distortion (THD+N) Better than -97 dB at -1 dBFS / 1 kHz Headroom Adjustable +12 dBu to +24 dBu in 1dB steps

Analog Audio Outputs (Balanced)

Connector/Format Screw Terminals (ST) Frequency Response 20 Hz to 20 kHz (+/- 0.1 dB)

Output Level Adjustable +12 dBu to +24 dBu in 1dB steps

Output Impedance

THD+N Better than -97 dB at +23 dBu / 1 kHz

Optical 1310 nm Tx

Wavelength 1310 nm Spectral width (FWHM) >1.5 nm (typ)

Output power 0 to -5 dBm typical (-2 dBm typical)

Extinction ratio >7.5:1 (typ)

Link distance Up to 30 Km @ 270Mbit/s

Up to 21 Km @ 1.5Gbit/s Up to 10 Km @ 3Gbit/s

Optical 1550 nm Tx

Wavelength 1550 nm Spectral width (FWHM) 1 nm 4 to 0 dBm Output power Extinction ratio >7.5:1 (typ)

Link distance Up to 50 Km @ 270Mbit/s, 1.5Gbit/s or 3Gbit/s

Optical Rx

Input wavelength range Min. 1260 nm, Max. 1620 nm

Optical power input

range > -0 dBm, < -20 dBm Link distance Up to 30 Km

Power Consumption

Module Power Consumption with Fiber

21.5W (A frames) 21.5PR (B Frames)

3G/HD/SD-SDI Universal Up, Down and Cross Converter

Ordering Information

Order codes for IQH3B enclosures

IQUDC3401-3B3

Universal up, down and cross converter. 2 SDI inputs, 1 composite input, 4 analog audio inputs, External & Frame reference inputs, 2 SDI outputs, 1 composite output, 8 unbalanced AES inputs or outputs, 4 analog audio outputs, $2\times GPI$

IQUDC3402-3B3

Universal up, down and cross converter. 2 SDI inputs, 1 composite input, 4 analog audio inputs, External & Frame reference inputs, 4 SDI outputs, 1 composite output, 4 unbalanced AES inputs or outputs, 4 analog audio outputs, 2 x GPI, 1 Fiber SFP cage. Includes rear but not SFP module

IQUDC3403-3B3

Universal up, down and cross converter. 2 SDI inputs, 1 composite input, 4 analog audio inputs, External & Frame reference inputs, 4 SDI outputs, 1 composite output, 8 balanced AES inputs or outputs, 4 analog audio outputs, 2 x GPI, 1 Fiber SFP cage. Includes rear but not SFP module

Order codes for IQH3A/1A enclosures

IQUDC3401-3A3

Universal up, down and cross converter. 2 SDI inputs, 1 composite input, 4 analog audio inputs, reference loop, 2 SDI outputs, 1 composite output, 8 unbalanced AES inputs or outputs, 4 analog audio outputs, 2 x GPI

IQUDC3402-3A3

Universal up, down and cross converter. 2 SDI inputs, 1 composite input, 4 analog audio inputs, reference loop, 4 SDI outputs, 1 composite output, 4 unbalanced AES inputs or outputs, 4 analog audio outputs, 2 x GPI, 1 Fiber SFP cage. Includes rear but not SFP module

IQUDC3403-3A3

Universal up, down and cross converter. 2 SDI inputs, 1 composite input, 4 analog audio inputs, reference loop, 4 SDI outputs, 1 composite output, 8 balanced AES inputs or outputs, 4 analog audio outputs, 2 x GPI, 1 Fiber SFP cage. Includes rear but not SFP module

For more details on enclosure types please refer to datasheet IQH3B.

Software Options

IQOPTM-NR - Software option to add noise reduction

IQOPTM-SBK - Software option to add side-bar keying

IQOPTM-MC - Software option to upgrade with motion compensated frame rate conversion

IQOPTM-LC - Software option to upgrade with Linear frame rate conversion

SFP options

FC1-13T1 - Single 1310nm fiber Tx

FC1-13T2 - Dual 1310nm fiber Tx

FC1-15T1 - Single 1550nm fiber Tx

FC1-15T2 - Dual 1550nm fiber Tx

FC1-R1 - Single fiber Rx

FC1-R2 - Dual fiber Rx

FC1-13TR - Fiber transceiver 1310nmTx/Rx

FC1-HDBT2 - HD-BNC Dual Tx

FC1-HDBR2 - HD-BNC Dual Rx

Fiber CWDM Tx - Wavelengths available on request

Note: SFP type must be ordered in addition to the module.

IQQMD00

Quad-link-SDI Down Converter for Ultra HD Signals

The IQQMD00 provides conversion for Quad-link Ultra HD SDI inputs to SDI outputs in 1080p, 1080i, 720p or SD formats. This allows Ultra High Definition signals to be integrated into existing HD/SD-SDI workflows and monitored on standard 1920 x 1080 displays removing the need for expensive Ultra HD specific equipment and monitors. Drawing on SAMs's extensive experience in conversion technology the IQQMD00 uses high quality scaling and filtering technology to downconvert and align the quad-link input to provide a clean and sharp HD/SD output, ideal for monitoring and other signal distribution applications.

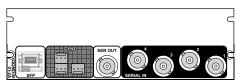
Features

- Custom scaling and filtering to provide seamless reconstruction of a quad-link UHD input for HD single link applications
- Standards supported:
 - 3G-SDI to SMPTE 424M/425M level A compatible
 - HD-SDI to SMPTE292M/274M/296M
 - SD-SDI to SMPTE259M-C
 - 4K-UHD Quad Link to both Quadrant based and SMPTE 2036 pixel interleave
- SFP cage enables output over HDMI, fiber or additional SDI via HD-BNC
- User definable caption generator for image identification
- 16 x user memories, save/recall/rename
- RollCall control and monitoring compatible
- Input loss detection default output of black

Why should you choose this module?

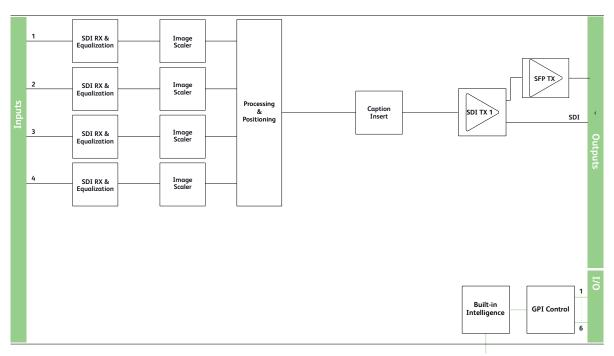
- Down convert Ultra HD signals to 1080p, 720p, 1080i, 625/525 formats for monitoring on standard displays, or for routing into a standard HD/ SD workflow
- Full RollCall and SNMP compatibility allows easy integration with SAM, or third party, network management systems providing an all-inclusive monitoring and control solution

Inputs & Outputs



IQQMD0000-2B3, IQQMD0001-2A3

For more details on enclosure types please refer to datasheet IQH3B.



IQQMD00

Quad-link-SDI Down Converter for Ultra HD Signals

Ordering Information

Order codes for IQH3B enclosures

IQQMD0000-2B3

3G/HD/SD-SDI Quad-link Monitoring downconverter. 4 SDI inputs, 1 SDI output, up to 2 SFP outputs, 6 GPIs.

Order codes for IQH3A/1A enclosures

IQQMD0001-2A3

3G/HD/SD-SDI Quad-link Monitoring downconverter. 4 SDI inputs, 1 SDI output, up to 2 SFP outputs, 6 GPIs.

For more details on enclosure types please refer to datasheet IQH3B

Fiber SFP options

FC1-13T1 - Single 1310nm Tx

FC1-13T2 - Dual 1310nm Tx

FC1-15T1 - Single 1550nm Tx

FC1-15T2 - Dual 1550nm Tx

FC1-HDBT2 - HD-BNC Dual Tx

FC1-HDMI2 - HDMI Tx with 2m cable

CWDM Tx - Wavelengths available on request

Note: Fiber SFP type must be ordered in addition to the module.

3G/HD-SDI Down Converter with Frame Synchronizer

The IQDNC30 provides multi-rate down conversion for 3Gbps SDI, and HD-SDI digital video signals. Using high quality motion adaptive de-interlacing and flexible scaling technology the IQDNC30 is a broadcast quality conversion module able to handle applications such as downconversion to maintain SD output feeds.

IQDNC30 includes a frame synchronizer, capable of referencing to a SD bi-level or HD tri-level reference and a variable aspect ratio converter with frame accurate reading and writing of WSS, VI and 2016 AFD signalling. Audio handling includes audio channel routing, delay adjustment and level controls. Video metadata such as timecode, closed captions and teletext captions can also be passed through the module or processed according to the required output standard.

To allow the module to be further tailored to system requirements software options are available to provide noise reduction and side-bar keying, and versions are available with SFP cages enabling fiber conversion, or additional electrical outputs on HD-BNCs.

Features

- High quality down conversion for SDI video inputs including conversion aperture control
- Frame synchronizer with HD Tri-sync / SD Bi-Level Reference Input and input loss detection
- Aspect ratio conversion including preset ARC maps relative to conversion modes, selectable pan, tilt, aspect, size, and output crop adjustments
- Aspect ratio control (signalling reading and writing) using ETSI WSS and AFD Video Index signaling (RP186, SMPTE 2016)
- Video proc. features include: gain, offset, hue, horizontal and vertical picture enhancement, and RGB gamut legalization
- Metadata support Closed caption passing or processing for CEA608/708 and OP42/OP47/WST captions, VITC or SMPTE12M timecode translation, and Ancillary data bridge for 7 blocks of ANC data passing
- In-built test pattern generator and 19 character scrolling caption generator
- Additional processing options including; noise reduction (adaptive spatial and recursive), side-bar keying and linear frame rate conversion
- Processing for 16 channels of embedded audio present on the incoming SDI stream with no disturbance during video synchronizer frame wraps or drops
- Audio proc. features including: channel routing, gain, invert, delay and tone generator
- Non-PCM processing features pair level routing and delay compensation. Dolby-E data is passed with a delay to match the video and with co-timed audio frame drop or repeat
- Dolby E support Detection of PCM/non-PCM audio to SMPTE 337/338M, pair routing and Dolby E header re-alignment
- Integrated Fiber I/O support via SFP module
- 16 x user memories and 2 GPI/O ports
- RollCall control and monitoring compatible with standard logging and reporting features
- RollTrack triggers available for detected module states including: Input loss and reference loss

Why should you choose this module?

- High quality down conversion and frame synchronization allows multiformat working and provides integration with existing SD workflows
- Comprehensive audio processing functions allow complete control over embedded audio signals for applications where channel routing, gain control or delay is required
- Full RollCall and SNMP compatibility allows easy integration with SAM or third party network management systems providing an all-inclusive monitoring and control solution

Inputs & Outputs - IQH3B enclosures



IQDNC3001-1B3



IQDNC3003-1B3

Inputs & Outputs - IQH3A/1A/3B enclosures



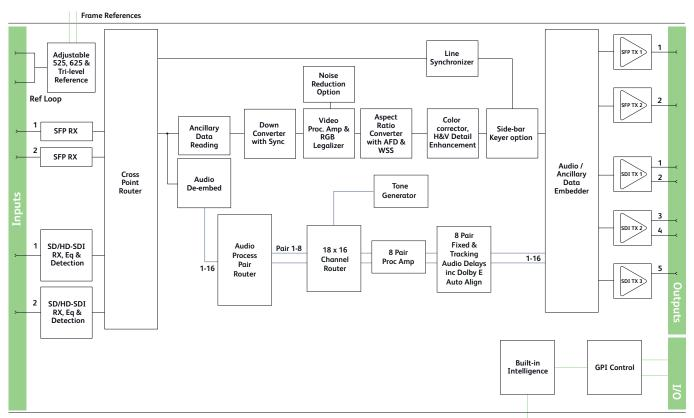
IQDNC3000-1A3, IQDNC3000-1B3



IQDNC3002-1A3, IQDNC3002-1B3

For more details on enclosure types please refer to datasheet IQH3B.

3G/HD-SDI Down Converter with Frame Synchronizer



Block Diagram for IQDNC30 Range

Network Intelligence, Control & Monitoring

Technical Specification

Inputs & Outputs

Video Signal Inputs

SDI Inputs 2x

Input Cable Length Up to 80m Belden 1694A @ 3 Gbit/s

Up to 120m Belden 1694A @ 1.5 Gbit/s

100m typical (with output set to 1080p rates),

Belden 1694A @ 270 Mbit/s

Input Standard (auto detect)

625(576)/25i, 525(480)/29i 720 50/59p1080 50/59i 1080 50/59p level A/B

1080 25/29psf

Analog Reference 1 x Analog Reference with passive loop-through

Black (HD tri-level and SD bi-level) and Black Burst (SD bi-level)

SD bi-level – RS170A

HD Tri-level – SMPTE 240M, 274M

Fiber Signal Input

Inputs Up to 2

Optical 3 GBit/s HD-SDI, 1.485 GBit/s HD-SDI or 270 Mbit/s

SD-SDI

Connector / Format LC singlemode Standard SMPTE 297-2006

Γ	Mo	ap d	of input				Ου	tput			
	t	to output		25		50		29.97		59.94	
L	st	standards		576i	1080i	720P	1080P	480i	1080i	720P	1080P
		25	576i	>	×	×	×	×	×	×	×
		2	1080i	>	×	×	×	×	×	×	×
		20	720P	>	×	×	×	×	×	×	×
	Input		1080P	>	×	×	×	×	×	×	×
1		.97	480i	×	×	×	×	>	×	×	×
		29	1080i	×	×	×	×	>	×	×	×
		59.94	720P	×	×	×	×	>	×	×	×
			1080P	×	×	×	×	v	×	×	×

Format Conversion I/O Grid

3G/HD-SDI Down Converter with Frame Synchronizer

Technical Specification cont...

Video Signal Outputs

SDI Outputs up to 5

Output standard 625(576)/25i, 525(480)/29i

Fiber Signal Output

Optical 270 Mbit/s SD-SDI
Connector / Format LC singlemode
Conforms to SMPTE 297-2006
Outputs Up to 2

*Note: Optical I/O and control dependant on type of SFP module fitted

Control Interface

GPI 2 x Closing contact I/O interface (ST) (rear panel

dependant)

Conversion Functions

Modes Down conversion

Aspect ratio conversion synchronization
Conversion processing Still process: Detects still images and applies

an aperture with full (progressive) vertical

frequency response

Enhanced still: Adds field motion detection to still process. Prevents artifacts on moving

repetitive patterns

Aspect ratio conversion

(manual or auto) SD input format AFD (SMPTE 2016), VI (RP186), WSS (L23)

Normal 4:3, Anamorphic 16:9, Letterbox 14:9, Letterbox 16:9

SD output format Normal 4:3, Anamorphic 16:9, Letterbox 14:9,

Letterbox 16:9

Metadata Closed caption CE608 <> CE708

Timecode conversions

Teletext subtitles WST/RDD8 conversion

Audio Functions

Embedded audio 16-channel embedded audio processing

PCM audio processing includes channel level gain and delay compensation, as well as channel level routing with L/R swap and phase

invert feature

Non-PCM processing features pair level routing and delay compensation. Dolby E data is passed with a delay to match the video and with co-timed audio frame drop or repeat

Embedded audio Enable/Blank

Embedded Audio Routing

Processed pair 1-8 Disembed 1-8

Output Channels 1-16 Processed pair 1-8, Tone, Silence

Processed Audio Control

Invert Phase Channels 1-16

Pair 1 to 8 Gain L/R +18 dB to -18 dB in 0.1 dB steps
Pair 1-8 Manual Delay -40 to +200 ms in 1 ms steps
Global Manual Delay -40 to +200 ms in 1 ms steps

Dolby-E

Dolby-E Auto

Alignment +/- 10 line offset in 1 line steps

Tone

Frequency 100Hz to 10kHz in 100Hz steps

Processing Functions

Ancillary Data Pass/Strip Freeze On/Off Legalizer On/Off

Genlock Reference lock, Input lock (same format),

Free run

Pattern Off, Black, Ramp, Bars
Caption On/Off, Scrolling
Edit Caption 19 characters available

Proc amp

Black Level: +100 to -100 mV (0) in 0.8 mV steps
Contrast: -6 dB to +6 dB (0) in 0.2 dB steps
Saturation: -6 dB to +6 dB (0) in 0.2 dB steps
Y Gamma: 0.4 to 1.7 (1) in 0.1 steps

YC Offset: -20 to 20 (0) in 2 Luma pixel steps

Note: Defaults shown in brackets

Enhancement

Nonlinear Enhancer Frequency Band Selection: Low, Med, High

Four preset enhancement modes: Low, Med,

High, Super

Manual enhancement mode with H Gain and

H Noise rejection levels

Conversion Aperture

Vertical Frequency Band Selection: Low, Med, High

Five vertical preset enhancement levels: Soft 2, Soft 1, Normal, Sharp 1, Sharp 2

Five horizontal preset sharpness levels: Low 2,

Low 1, Normal, High 1, High 2

Five horizontal preset detail levels: Soft 2, Soft 1,

Normal, Sharp 1, Sharp 2

Other Controls

Horizontal

GPI input Low/High Select

Black, Freeze, Pattern, User Memories 1-16

GPI Output Source Black, Freeze, Pattern
User Memories 16 x Save, Recall, Rename
Memory Naming User configurable naming of

memories 1 – 16

RollTrack Index Up to 50 RollTrack destinations Optical Logging* Tx Laser Bias High Warning

Tx Power Low Warning
Tx Power High Warning

Laser Wavelength Input 1 (2) Rx Power High Warning Input 1 (2) Rx Power Low Warning

Input 1 (2) Rx Power Measurement
RollTrack Sources Unused, Input Present (1&2, Fiber 1 & 2) , Input

loss (1&2 Fiber 1 & 2) Reference OK & Loss

Loss (1&2, Fiber 1 & 2), Reference OK & Loss Video Input Status, Reference Status

Information Window Video Input Status, Reference Status, Peference Status, Reference Status, Reference

factory specified default values and clears

memories

Default Settings Resets all module settings to

factory specified defaults but does not clear

memories

Module Information Reports following module information:

 $Software\ version, Serial\ number,\ Rear\ Panel\ ID,$

Frame Slot

3G/HD-SDI Down Converter with Frame Synchronizer

Specifications

Electrical 3Gbit/s SDI, SMPTE 424M 1.5Gbit/s HD-SDI, SMPTE

292M 270 Mbit/s SDI, SMPTE 259M-C

Connector / Format BNC/75ohm panel jack on standard IQ

connector panel

Return loss >-15dB (270Mbit/s, 1.5Gbit/s) >-10dB (3Gbit/s)

Output Jitter SD-SDI 0.2 UI (10Hz) / 0.2 UI (1KHz)

Reference Source External – HD Tri-Level / SD Bi-level / Input Video

syncs

Electrical Black (HD tri-level and SD bi-level) and Black Burst

(SD bi-level) SD bi-level – RS170A

HD Tr-level – SMPTE 240M and 274M

Connector / Format BNC/75 ohm panel jack on standard IQ

connector panel

Optical 1310 nm Tx

Wavelength 1310 nm Spectral width (FWHM) >1.5 nm (typ)

Output power 0 to -5 dBm typical (-2 dBm typical)

Extinction ratio >7.5:1 (typ)

Optical Rx

Input wavelength range Min. 1260 nm, Max. 1620 nm

Optical power input

range > -0 dBm, < -20 dBm Link distance Up to 30 Km

Embedded audio handling

HD - 24-bit synchronous 48 kHz to SMPTE 299M, SD - 20-bit synchronous 48 kHz to SMPTE 272M-A

Power Consumption

Module Power Consumption with Fiber

13W (A frames) 13PR (B frames)

Ordering Information

Order codes for IQH3B enclosures

IQDNC3000-1B3

Down converter . 2 SDI inputs, external reference loop & enclosure reference inputs, 4 SDI outputs

IQDNC3001-1B3

Down converter . 2 SDI inputs, 5 SDI outputs, 2 GPI/Os, reference inputs from enclosure

IQDNC3002-1B3

Down converter . 2 SDI inputs, external reference input & enclosure reference inputs, 3 SDI outputs, single SFP cage

IQDNC3003-1B3

Down converter . 2 SDI inputs, 4 SDI outputs, single SFP cage, reference inputs from enclosure

Order codes for IQH3A/1A enclosures

IQDNC3000-1A3

Down converter . 2 SDI inputs, reference loop, 4 SDI outputs

IQDNC3002-1A3

Down converter . 2 SDI inputs, reference input, 3 SDI outputs, single SFP cage

For more details on enclosure types please refer to datasheet IQH3B.

Software Options

IQOPTM-NR - Software option to add noise reduction

IQOPTM-SBK - Software option to add side-bar keying

IQOPTM-UDC - Software option for upgrade to up, down and cross conversion

IQOPTM-LC - Software option to upgrade with Linear frame rate conversion

SFP options

FC1-13T1 - Single 1310nm fiber Tx

FC1-13T2 - Dual 1310nm fiber Tx

FC1-15T1 - Single 1550nm fiber Tx

FC1-15T2 - Dual 1550nm fiber Tx

FC1-R1 - Single fiber Rx

FC1-R2 - Dual fiber Rx

FC1-13TR - Fiber transceiver 1310nmTx/Rx

FC1-HDBT2 - HD-BNC Dual Tx

FC1-HDBR2 - HD-BNC Dual Rx

Fiber CWDM Tx - Wavelengths available on request

Note: SFP type must be ordered in addition to the module.

3G/HD/SD-SDI Down Converter with Synchronizer

The IQDNC00 provides down conversion for 3Gbps SDI, and HD-SDI digital video signals. Using high quality motion adaptive de-interlacing and flexible scaling technology the IQDNC00 is a broadcast quality conversion module combining a large amount video and audio processing features to provide a highly integrated space efficient package.

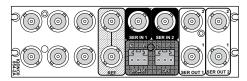
IQDNC00 includes a frame synchronizer, capable of referencing to a SD bi-level or HD tri-level reference and a variable aspect ratio converter with reading and writing of WSS, VI and 2016 AFD signalling. Audio is also comprehensively handled with audio channel routing, delay adjustment and level controls. Video metadata such as timecode, SMPTE2020 Dolby, closed captions and teletext captions can also be passed through the module or processed according to the required output standard.

To allow the module to be further tailored to system requirements a series of hardware and software options is available to provide color correction for video, and advanced audio processing features such as Dolby E/D encoding or decoding, stereo to 5.1 upmixing and loudness processing using industry recognised technology from Linear Acoustic.

Features

- High quality downconversion for SDI video inputs
- · Dual SDI inputs with auto switching on pre-defined input errors
- Frame synchronizer with HD Tri-sync / SD Bi-Level Reference Input, input loss detection and video delay up to 21 frames at 1080, 44 frames at 720 and 122 frames at 625
- Aspect ratio conversion including 9 preset ARC maps, up to 22 ARC memories, selectable border color and pan, tilt, size, and input crop adjustments
- Aspect ratio control (signalling reading and writing) using ETSI WSS and AFD Video Index signaling (RP186, SMPTE 2016)
- Video proc. features include: gain, offset, hue, horizontal picture enhancement, RGB gamut legalization and noise reduction
- Metadata support Closed caption passing or processing for CEA608/708 and OP42/OP47/WST captions, and VITC or RP188 timecode translation
- In-built test pattern generator and $2\,x$ 16 character caption generator
- Processed and reclocked signal paths allow the selected SDI input to be converted or passed through at the same format
- Processing for 16 channels of embedded audio present on the incoming SDI stream with no disturbance during video synchronizer frame wraps or drops
- Audio proc. features including: channel routing, gain, invert, fixed and tracking delays, mixing, synchronizer wrap/drop processing and eight internal tone generators
- Dolby E support Optional Dolby E/D decoding or encoding with both RS485 and SMPTE2020 metadata support, plus detection of PCM/non-PCM audio to SMPTE 337/338M, pair routing and Dolby E header alignment
- Advanced audio processing options from Linear Acoustic for stereo upmixing to 5.1 surround sound and loudness level measurement and control
- 16 x user memories and 2 GPI/O ports
- RollCall control and monitoring compatible with standard logging and reporting features
- RollTrack triggers available for detected module states including: PCM/non-PCM audio, input loss/freeze and reference loss

Order codes



IQDNC0054-2A3, IQDNC0054-2B3 3G/HD/SD-SDI Downconverter. 2 SDI inputs, reference loop, 4 selectable main or

bypassed SDI outputs, 2 GPI/Os

Hardware and Software Options

IQOPTA-DBD Hardware option to add a single Dolby E/D decoder

IQOPTA-DBE-D Hardware option to add a single Dolby D encoder

IQOPTA-DBE-E Hardware option to add a single Dolby E encoder

IQOPTA-LOUD51 Software option to add Linear Accoustic AeroMax 5.1 loudness processing

IQOPTA-LOUDA2 Software option to add first channel of Linear Accoustic AeroMax 2.0 loudness processing

IQOPTA-LOUDB2 Software option to add second channel of Linear Accoustic AeroMax 2.0 loudness processing

IQOPTA-UPMIX Software option to add Linear Acoustic UPMAX stereo to 5.1 upmixing

IQOPTA-CC Software option to add color correction

For more details on enclosure types please refer to Frames & Hardware section.

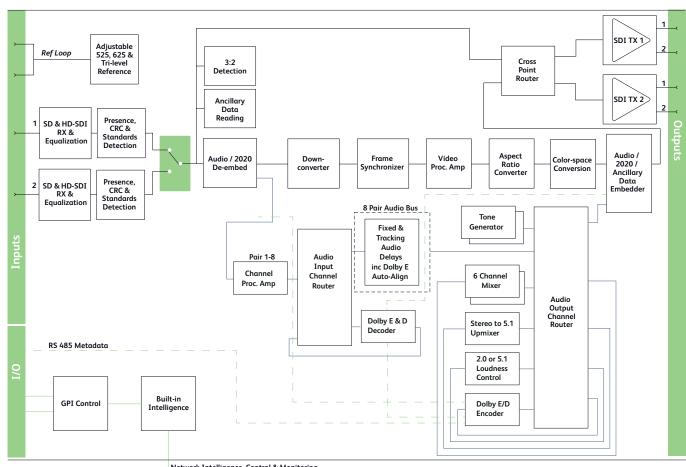
3G/HD/SD-SDI Down Converter with Synchronizer

Why should you choose this module?

- High quality video conversion and frame synchronization allows fully flexible multi-format working and provides a future proof migration path as digital workflows evolve
- Comprehensive audio processing functions allow complete control over embedded audio signals for applications where channel routing or mixing is required
- Full RollCall and SNMP compatibility allows easy integration with SAM or third party network management systems providing an all-inclusive monitoring and control solution

M	n 0	f input	Output										
	to output		2	5	5	0		.97	59.94				
		lards	576i	1080i	720P	1080P	480i	1080i	720P	1080P			
	52	576i	•	×	×	×	×	×	×	×			
	2	1080i	V	•	×	×	×	×	×	×			
	99	720P	✓	×	•	×	×	×	×	×			
Input		1080P	•	×	×	<	×	×	×	×			
Ę	-26:	480i	×	×	×	×	>	×	×	×			
	23	1080i	×	×	×	×	>	•	×	×			
	94	720P	×	×	×	×	~	×	V	×			
	59.94	1080P	×	×	×	×	>	×	×	~			

Format Conversion I/O Grid



Network Intelligence, Control & Monitoring

Technical Specification

Inputs & Outputs

Video Signal Inputs

SDI Inputs Input Cable Length

Up to 80m Belden 1694A @ 3 Gbit/s Up to 180m Belden 1694A @ 1.5 Gbit/s >350m Belden 1694A @ 270 Mbit/s Analog Reference

1 x Analog Reference with passive loop-through

Black (HD tri-level and SD bi-level) and Black

Burst (SD bi-level) SD bi-level – RS170A

HD Tri-level – SMPTE 240M, 274M and 296M

Video Signal Outputs

SDI Outputs x 4

Control Interface

GPI 2 x Closing contact I/O interface (ST)

[↑] Block Diagram for IQDNC0054-2A3

3G/HD/SD-SDI Down Converter with Synchronizer

Technical Specification cont...

Controls

Genlock & Video Delay

Genlock Mode Free-run, Lock to Reference, Lock to input

Genlock H-Phase ± 1 H in pixel clock steps
Genlock V-Phase ± 1 F in 1 line steps

Video H-Delay 0 – 1 Line in pixel clock steps

Video V-Delay 0 – 1 Frame in 1 line steps Video Delay Frames 0 – 26 frames @ 1080 59p

0 – 21 frames @ 1080 50p 0 – 26 frames @ 1080 29i 0 – 21 frames @ 1080 25i

0 – 54 frames @ 720 59p 0 – 44 frames @ 720 50p 0 – 147 frames @ 525 29i 0 – 122 frames @ 625 25i

Dolby E auto line select Std, user select

Dolby E auto align On/Off

Video Controls

Input Select Input 1, Input 2
Input Backup Enable On/Off

Priority None, Master (input 1), Backup (input 2)

Change-over Parameters Carrier Loss, Standard mismatch, CRC and ANC

Error, Embedded audio loss

Change-over Time Delay 0s to 10s Reversion Delay 0 to 100s

Down Conversion

1080p, 1080i, 720p, SD

Default Video Output Type

Pattern, Freeze, Black

Pattern Select 100% Color Bars, 75% Color Bars, SMPTE Bars,

Tartan Bars, Black, Pluge, Ramp, H Sweep, Pulse

& Bar, Multi-burst

Output Routing Processed, Reclocked Bypass
Output Mode Input, Black, Freeze, Pattern
Colorimetry Auto, None, Rec601, BT709
H Enhance Frequency Off, Low, Medium, High

H Enhance Presets Low, Medium, High, Super, Custom

Borders R/G/B 0-255 in steps of 1
Border Adjust Left, Right, Top, Bottom
RGB Legalizer 700 mV, 721 mV, 735 mV, 746 mV

Black Level ±200 mV in steps of 1 mV Hue Adjust ±180° in steps of 1° Master Video Gain +6 to -120 dB

Y-Gain +6 to -120 dB
Cb/Cr Gain +6 to -120 dB
Caption Enable On/Off
Edit Caption 16 characters

Caption Adjust X-Y Size & Position

Metadata support Closed Captions CC608-708 (compatibility

bytes), WST-OP47, VITC-ATC

Aspect Ratio Conversion

Signalling type WSS (ETSI or AFD), VI (SMPTE or AFD), SMPTE 2016

Select from 9 standard preset conversions:

Full Frame Box 16:9 top > 16:9

His box 14:9 fop > 16:9 Box 16:9 > 16:9 Box 4:3 > 4:3 4:3 > box 16:9 16:9 > box 4:3 4:3 box 14:9 > 16:9

16:9 box 14:9 > 4:3
Display Memories 32 User configurable ARC display memories

 Size
 60% to 150% in 0.1% steps.

 Aspect
 60% to 200% in 0.1% steps.

 Pan / Tilt
 ±75% in 0.1% steps

 Input crop
 Left / Right / Top / Bottom

Audio Controls Audio In - Embedded

Audio In-Disembed Pairs 1-8 Channel 1 – 16 Mute On/Off Channel 1 – 16 Polarity Inv

On/Off

Channel 1 – 16 Gain +12 dB to -80 dB in 0.1 dB steps

Pair 1 – 8 Stereo Link channel pairs

Audio Out - Embedded

Group 1 -4 Enable On/Off Audio Out-embed Pairs 1-8 Channel 1 – 16 Mute On/Off

Channel 1 – 16 Gain +12 dB to -80 dB in 0.1 dB steps

Pair 1 – 8 Stereo Link channel pairs

Audio Routing

Input routing Bus 1-8 Disembed 1-8, Dolby Decoder 1-5*

Output routing embed 1-8

Bus 1-8, Mixers 1-4, Downmixer 1-2, silence, Tones 1-8, Upmix*/Loudness*, Dolby Encoder

1-5*

* indicates optional feature

Audio Setup Controls – Bus 1-8

Delay Add-In Bulk, RollTrack, current video

On/Off

Bulk Manual Delay -520ms to +2s in 0.17ms steps

Coarse Manual Pair Delay

±1.995s in 1ms steps ±5ms in 0.02ms steps

Fine Manual Delay ±5ms i

Fast or smooth delay limit

5ms to 80ms

Silence Detect -2dBFS to -128dBFS in steps of 1dB
Signal Overload Detect -1dBFS to -127dBFS in steps of 1dB
Warning Timer 1 to 20 seconds in steps of 1 second

Tone Frequency 1-8 100Hz to 16kHz in 100Hz steps

Dolby Decoder

Decoder Source Disembed 1-8

Detection Mode Auto, dolby E, Dolby D, Mute

AES Channel Select Channel 1, 2

PCM Latency Single Frame, Minimum

Dolby D listening mode Full, EX, 3 Stereo, Phantom, Stereo, Mono

Dolby D Dynamic Range Line, RF, Bypass

Metadata Program 1, 2

Input Metadata RS-485, SMPTE 2020

3G/HD/SD-SDI Down Converter with Synchronizer

Technical Specification cont...

Dolby Encoder

Encoder Source Bus 1-8, Upmix*/Loudness*, Silence

Metadata Source Prog 1-8, Internal

Internal Metadata control

Program Descriptor, Dialog Norm, Audio Production information, Extended BSI1, BSI2, Internal Config, Bitstream Mode, RF Mode, Line Mode, Surround Mode, Mix Level (Surround, Centre, LtRt, LoRo), Internal Config setting (e.g.

5.1+2)

Mode Encode, Pass through
Bit Depth Dolby D - 32 bit, 16 bit
Dolby E - 20 bit, 16 bit

SRC Enable, Disable

Stream Number 0-6

Audio Mixers

Mixer Select 1-4, Downmix 1 -2
Source select Bus 1-8, Silence, Tones 1-8
Source Gain 12dB to -80dB in 0.1dB steps

Mixer 1-4 invert On/Off Mixer 1-4, Downmix 1-2 Mute On/Off

Downmix Configuration LoRo, 4 level selections

Other Controls

GPI input High/Low Select

Input 1-2, Black, Freeze, Pattern, User Memories

1-16, ARC Display Memories 1-32

GPI Level Invert High/Low

GPI Output Source Current input OK, Input 1-2 OK, Input 1-2

Selected, Black, Freeze, Pattern, No User Memories Selected, User Memories 1-16, No ARC Display Memories Selected, ARC Display

Memories 1-32

RS-485 Port Output Dolby decoder, Output SMPTE 2020

Disembed, Input

SMPTE 2020 embedder Dolby decoder, RS-485 Port, SMPTE 2020

Disembed

User Memories Save/Recall/Rename

Memory Naming User configurable naming of Memories 1 – 16 Information Window Video Input Status, Audio Input Status, EDH/CRC

& ANC Status
EDH/CRC Reset Resets all EDH/CRC counts

RollTrack Index Resets all EDH/CRC counts

Allows up to 70 destinations

RollTrack Sources Unused, Video Delay, Audio Delay, Input

Present (1-2), Input Loss (1-2), Output Std, Input selected (1-2), Output Black, Freeze or Pattern on, Output Black, Freeze or Pattern off, Output Caption on, Output Caption off, Embedded Audio (Pairs 1-8) PCM, Embedded Audio (Pairs 1-8) Non-PCM, Embedded Audio (Pairs 1-8) Loss, Reference OK & Loss, Dolby Decoder Input Type, Encoder active/pass-through, Dolby

Metadata valid/missing

Factory Default Resets all module settings to factory specified

default values and clears memories

Default Settings Resets all module settings to factory specified

defaults but does not clear user memories

Restart Software reset of module

Module Information Reports: Product Name

Software version, Serial number, Build number,

KOS version, PCB version, Licensed Options

Input Names 19 Character editable name

Specifications

Electrical 3Gbit/s SDI, SMPTE 424M 1.5Gbit/s HD-SDI, SMPTE 292M 270 Mbit/s SDI, SMPTE 259M-C / DVB-ASI
Connector / Format BNC/ 75ohm panel jack on standard IQ

BNC/75ohm panel jack on standard IQ connector panel

Return loss >-15dB (270Mbit/s, 1.5Gbit/s) >-10dB (3Gbit/s)
Output Jitter SD-SDI 0.2 UI (10Hz) / 0.2 UI (1KHz), 3G/HD-SDI 1.0

UI (10Hz) / 0.2 UI (100KHz)

Reference Source External – HD Tri-Level / SD Bi-level / Input Video

syncs

Electrical Black (HD tri-level and SD bi-level) and Black

Burst (SD bi-level) SD bi-level – RS170A

HD Tr-level – SMPTE 240M, 274M and 296M

Connector / Format BNC/75 ohm panel jack on standard IQ

connector panel Analog Reference Return Loss

SD bi-level > 40 dB to 5.5 MHz, HD tri-level > 35

dB to 30 MHz

Video Standards 1125(1080)/50p, 1125(1080)/59p, 750(720)/50p,

750(720)/59p, 1125(1080)/25i, 1125(1080)/25p, 1125(1080)/25psf, 1125(1080)/29i, 625(576)/25i,

525(480)/29i

Embedded audio handling

HD - 24-bit synchronous 48 kHz to SMPTE 299M,

SD - 20-bit synchronous 48 kHz to SMPTE 272M-A $\,$

Power Consumption

Module Power Consumption

23.5 W Max (A Frames) 22 PR (B Frames)

Note: Dolby option adds 2.5W (PR)

Dual Channel 3G/HD-SDI Down Converter with Frame Synchronizer

The IQDNC31 provides two channels of multi-rate down conversion for 3Gbps SDI, and HD-SDI digital video signals. Using high quality motion adaptive de-interlacing and flexible scaling technology the IQDNC31 is a broadcast quality conversion module ideal for space constrained applications requiring downconversion to maintain SD output feeds.

IQDNC31 includes frame synchronizers, capable of referencing to a SD bi-level or HD tri-level reference and independent variable aspect ratio converters with frame accurate reading and writing of WSS, VI and 2016 AFD signalling. Audio handling includes audio channel routing, delay adjustment and level controls. Video metadata such as timecode, closed captions and teletext captions can also be passed through the module or processed according to the required output standard.

To allow the module to be further tailored to system requirements software options are available to provide noise reduction and side-bar keying, and versions are available with SFP cages enabling fiber conversion, or additional electrical outputs on HD-BNCs.

Features

- High quality down conversion for SDI video inputs including conversion aperture control
- Frame synchronizer with HD Tri-sync / SD Bi-Level Reference Input and input loss detection
- Aspect ratio conversion including preset ARC maps relative to conversion modes, selectable pan, tilt, aspect, size, and output crop adjustments
- Aspect ratio control (signalling reading and writing) using ETSI WSS and AFD Video Index signalling (RP186, SMPTE 2016)
- Video proc. features include: gain, offset, hue, horizontal and vertical picture enhancement, and RGB gamut legalization
- Metadata support Closed caption passing or processing for CEA608/708, and WST/OP42 and OP47 teletext captions, and VITC or SMPTE12M timecode translation
- In-built test pattern generator and 19 character scrolling caption generator
- Additional processing options including; noise reduction (adaptive spatial and recursive), side-bar keying and linear frame rate conversion
- Processing for 16 channels of embedded audio present on the incoming SDI stream with no disturbance during video synchronizer frame wraps or drops
- Audio proc. features including: channel routing, gain, invert, delay and tone generator
- Non-PCM processing features pair level routing and delay compensation. Dolby-E data is passed with a delay to match the video and with co-timed audio frame drop or repeat
- Dolby E support Detection of PCM/non-PCM audio to SMPTE 337/338M, pair routing and Dolby E header re-alignment
- Integrated Fiber I/O support via SFP module
- 16 x user memories and 2 GPI/O ports
- RollCall control and monitoring compatible with standard logging and reporting features
- RollTrack triggers available for detected module states including: Input loss and reference loss

Why should you choose this module?

- With it's ability to provide two independent channels of down conversion, coupled with audio processing and metadata handling, IQDNC31 allows space efficient multi-format working in a cost effective package
- Comprehensive audio processing functions allow complete control over embedded audio signals for applications where channel routing, gain control or delay is required
- Full RollCall and SNMP compatibility allows easy integration with SAM or third party network management systems providing an all-inclusive monitoring and control solution

Inputs & Outputs - IQH3B enclosures



IQDNC3101-1B3



IQDNC3103-1B3



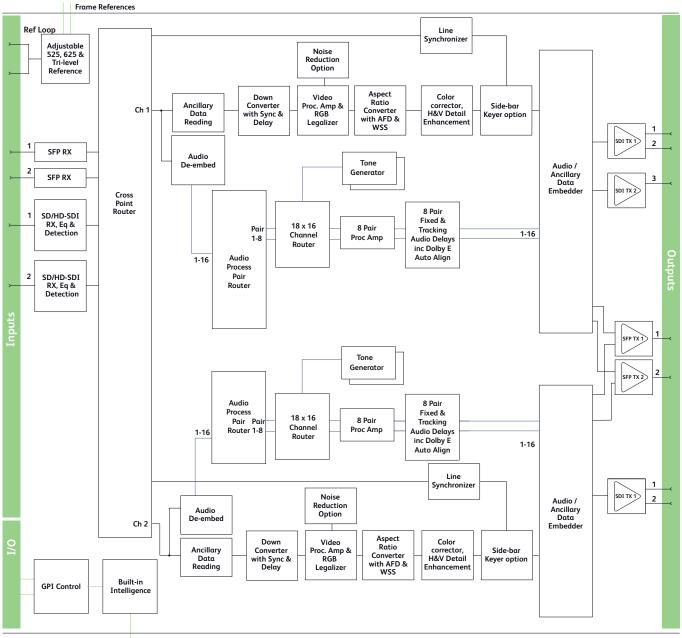
IQDNC3100-1B3



IQDNC3102-1B3

For more details on enclosure types please refer to datasheet IQH3B.

Dual Channel 3G/HD-SDI Down Converter with Frame Synchronizer



Network Intelligence, Control & Monitoring

Block Diagram for IQDNC31 Range

Technical Specification

Inputs & Outputs

Video Signal Inputs

SDI Inputs

Input Cable Length Up to 80m Belden 1694A @ 3 Gbit/s Up to 120m Belden 1694A @ 1.5 Gbit/s

100m typical (with output set to 1080p rates),

Belden 1694A @ 270 Mbit/s

Input Standard (auto detect)

625(576)/25i, 525(480)/29i 720 50/59p1080 50/59i 1080 50/59p level A/B 1080 25/29psf

Analog Reference

1 x Analog Reference with passive loop-through

Black (HD tri-level and SD bi-level) and Black

Burst (SD bi-level) SD bi-level - RS170A

HD Tri-level - SMPTE 240M, 274M

Note: Number of inputs and outputs depends on SFP and rear panel type

M	ap d	of input		•	•	Ου	tput	•	•	
t	to output		25		5	50		29.97		.94
S	tano	dards	576i	1080i	720P	1080P	480i	1080i	720P	1080P
	25	576i	>	×	×	×	×	×	×	×
		1080i	>	×	×	×	×	×	×	×
	20	720P	>	×	×	×	×	×	×	×
Input	2	1080P	>	×	×	×	×	×	×	×
ŗ	.97	480i	×	×	×	×	>	×	×	×
	29.	1080i	×	×	×	×	>	×	×	×
	.94	720P	×	×	×	×	>	×	×	×
	59.	1080P	×	×	×	×	,	×	×	×

Format Conversion I/O Grid

Dual Channel 3G/HD-SDI Down Converter with Frame Synchronizer

Technical Specification cont...

Fiber Signal Input

Inputs Up to 2

Optical 3 GBit/s HD-SDI, 1.485 GBit/s HD-SDI or 270 Mbit/s

SD-SDI

Connector / Format LC singlemode Standard SMPTE 297-2006

Video Signal Outputs

SDI Outputs up to 5 (3 from Channel 1, 2 from Channel 2)

Output standard 625(576)/25i, 525(480)/29i

Fiber Signal Output

Optical 270 Mbit/s SD-SDI
Connector / Format LC singlemode
Conforms to SMPTE 297-2006
Outputs Up to 2

*Note: Optical I/O and control dependant on type

of SFP module fitted

Control Interface

GPI 2 x Closing contact I/O interface (ST) (rear panel

dependant)

Conversion Functions (per channel)

Modes Down conversion

Aspect ratio conversion synchronization
Conversion processing Still process: Detects still images and applies

an aperture with full (progressive) vertical

frequency response

Enhanced still: Adds field motion detection

to still process. Prevents artifacts on moving

repetitive patterns AFD (SMPTE 2016), VI (RP186), WSS (L23)

Aspect ratio conversion

(manual or auto) SD input format

Normal 4:3, Anamorphic 16:9, Letterbox 14:9,

Letterbox 16:9

SD output format Normal 4:3, Anamorphic 16:9, Letterbox 14:9, Letterbox 16:9

_etterbox 16:9

Metadata Closed caption CE608 <> CE708

Timecode conversions

Teletext subtitles WST/RDD8 conversion

Audio Functions (per channel)

Embedded audio 16-channel embedded audio processing

PCM audio processing includes channel level gain and delay compensation, as well as channel level routing with L/R swap and phase

invert feature

Non-PCM processing features pair level routing and delay compensation. Dolby E data is passed with a delay to match the video and with co-timed audio frame drop or repeat

Embedded audio Enable/Blank

Embedded Audio Routing

Processed pair 1-8 Disembed 1-8

Output Channels 1-16 Processed pair 1-8, Tone, Silence

Processed Audio Control

Invert Phase Channels 1-16

Pair 1 to 8 Gain L/R +18 dB to -18 dB in 0.1 dB steps
Pair 1-8 Manual Delay -40 to +200 ms in 1 ms steps
Global Manual Delay -40 to +200 ms in 1 ms steps

Dolby-E

Dolby-E Auto

Alignment +/- 10 line offset in 1 line steps

Tone

Frequency 100Hz to 10kHz in 100Hz steps

Processing Functions (per channel)
Ancillary Data Pass/Strip
Freeze On/Off
Legalizer On/Off

Genlock Reference lock, Input lock (same format),

Free run

Pattern Off, Black, Ramp, Bars
Caption On/Off, Scrolling
Edit Caption 19 characters available

Proc amp

 Black Level:
 +100 to -100 mV (0) in 0.8 mV steps

 Contrast:
 -6 dB to +6 dB (0) in 0.2 dB steps

 Saturation:
 -6 dB to +6 dB (0) in 0.2 dB steps

Y Gamma: 0.4 to 1.7 (1) in 0.1 steps

YC Offset: -20 to 20 (0) in 2 Luma pixel steps

Note: Defaults shown in brackets

Enhancement

Nonlinear Enhancer Frequency Band Selection: Low, Med, High

Four preset enhancement modes: Low, Med,

High, Super

Manual enhancement mode with H Gain and

H Noise rejection levels

Conversion Aperture Vertical

Vertical Frequency Band Selection: Low, Med, High

Five vertical preset enhancement levels: Soft 2,

Soft 1, Normal, Sharp 1, Sharp 2

Horizontal Five horizontal preset sharpness levels: Low 2,

Low 1, Normal, High 1, High 2

Five horizontal preset detail levels: Soft 2, Soft 1,

Normal, Sharp 1, Sharp 2

Other Controls

GPI input Low/High Select

Information Window

Black, Freeze, Pattern, User Memories 1-16

GPI Output Source
User Memories
Memory Naming
Black, Freeze, Pattern
16 x Save, Recall, Rename
User configurable naming of

memories 1 – 16

RollTrack Index
Up to 50 RollTrack destinations
Optical Logging*
Tx Laser Bias High Warning
Tx Power Low Warning

Tx Power Low Warning
Tx Power High Warning
Input 1 (2) Rx Power High Warning

Laser Wavelength Input 1 (2) Rx Power High Warning Input 1 (2) Rx Power Low Warning

Input 1 (2) Rx Power Measurement

RollTrack Sources Unused, Input Present (1&2, Fiber 1 & 2), Input Loss (1&2, Fiber 1 & 2), Reference OK & Loss

Video Input Status, Reference Status

Factory Default Resets all module settings to

factory specified default values and clears

memories

Default Settings Resets all module settings to

factory specified defaults but does not clear

memories

Module Information Reports following module information:

Software version, Serial number, Rear Panel ID,

Frame Slot

Dual Channel 3G/HD-SDI Down Converter with Frame Synchronizer

Technical Specification cont...

Specifications

Electrical 3Gbit/s SDI, SMPTE 424M 1.5Gbit/s HD-SDI, SMPTE

292M 270 Mbit/s SDI, SMPTE 259M-C

Connector / Format BNC/75ohm panel jack on standard IQ

connector panel

Return loss >-15dB (270Mbit/s, 1.5Gbit/s) >-10dB (3Gbit/s)

Output Jitter SD-SDI 0.2 UI (10Hz) / 0.2 UI (1KHz)

Reference Source External – HD Tri-Level / SD Bi-level / Input Video

syncs

Electrical Black (HD tri-level and SD bi-level) and Black Burst

(SD bi-level) SD bi-level – RS170A

HD Tr-level – SMPTE 240M and 274M BNC/75 ohm panel jack on standard IQ

Connector / Format BNC/75 ohm panel jo connector panel

Optical 1310 nm Tx

Wavelength 1310 nm Spectral width (FWHM) >1.5 nm (typ)

Output power 0 to -5 dBm typical (-2 dBm typical)

Extinction ratio >7.5:1 (typ)

Optical Rx

Input wavelength range Min. 1260 nm, Max. 1620 nm Optical power input range > -0 dBm, < -20 dBm

Link distance Up to 30 Km

Embedded audio handling

HD - 24-bit synchronous 48 kHz to SMPTE 299M, SD - 20-bit synchronous 48 kHz to SMPTE 272M-A

Power Consumption

Module Power Consumption with Fiber

16PR (B frames)

Ordering Information

Order codes for IQH3B enclosures

IQDNC3100-1B3

Dual channel down converter. 2 SDI inputs, external reference loop & enclosure reference inputs, 4 SDI outputs

IQDNC3101-1B3

Dual channel down converter. 2 SDI inputs, 5 SDI outputs, 2 GPI/Os, reference inputs from enclosure

IQDNC3102-1B3

Dual channel down converter. 2 SDI inputs, external reference input & enclosure reference inputs, 3 SDI outputs, single SFP cage

IQDNC3103-1B3

Dual channel down converter. 2 SDI inputs, 4 SDI outputs, single SFP cage, reference inputs from enclosure

For more details on enclosure types please refer to datasheet IQH3B

Software Options

IQOPTM-2NR - Software option to add noise reduction on both processing channels

IQOPTM-2SBK - Software option to add side-bar keying on both processing channels

IQOPTM-2UDC - Software option for upgrade to up, down and cross conversion for both processing channels

IQOPTM-LC - Software option to upgrade with Linear frame rate conversion

SFP options

FC1-13T1 - Single 1310nm fiber Tx

FC1-13T2 - Dual 1310nm fiber Tx

FC1-15T1 - Single 1550nm fiber Tx

FC1-15T2 - Dual 1550nm fiber Tx

FC1-R1 - Single fiber Rx

FC1-R2 - Dual fiber Rx

FC1-13TR - Fiber transceiver 1310nmTx/Rx

FC1-HDBT2 - HD-BNC Dual Tx

FC1-HDBR2 - HD-BNC Dual Rx

Fiber CWDM Tx - Wavelengths available on request

Note: SFP type must be ordered in addition to the module.

3G/HD/SD-SDI Down Converter with AES I/O

The IQDNC32 provides down conversion and AES embedding and de-embedding for 3G/HD-SDI signals. Using high quality motion adaptive de-interlacing and flexible scaling technology the IQDNC32 is a broadcast quality conversion module able to handle a wide variety of common applications such as downconversion to maintain SD output feeds.

IQDNC32 includes a frame synchronizer, capable of referencing to a SD bi-level or HD tri-level reference and a variable aspect ratio converter with reading and writing of WSS, VI and 2016 AFD signalling. Audio handling includes 8 user configurable AES inputs or outputs, audio channel routing, delay adjustment and level controls. Video metadata such as timecode, closed captions and teletext captions can also be passed through the module or processed according to the required output standard.

To allow the module to be further tailored to system requirements software options are available to provide noise reduction and side-bar keying, and versions are available with SFP cages enabling fiber conversion or additional electrical outputs on HD-BNCs.

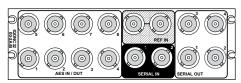
Features

- High quality down conversion for SDI video inputs including conversion aperture control
- Frame synchronizer with HD Tri-sync / SD Bi-Level Reference Input and input loss detection
- Aspect ratio conversion including preset ARC maps relative to conversion modes, selectable pan, tilt, aspect, size, and output crop adjustments
- Aspect ratio control (signalling reading and writing) using ETSI WSS and AFD Video Index signaling (RP186, SMPTE 2016)
- Video proc. features include: gain, offset, hue, horizontal and vertical picture enhancement, and RGB gamut legalization
- Metadata support Closed caption passing or processing for CEA608/708 and OP42/OP47/WST captions, VITC or SMPTE12M timecode translation, and Ancillary data bridge for 7 blocks of ANC data passing
- Additional processing options including; noise reduction (adaptive spatial and recursive), side-bar keying and linear frame rate conversion
- 8 AES audio I/O, balanced or unbalanced, available to/from any processed internal pair, and audio proc. features including: channel routing, gain, invert, delay and eight internal tone generators
- Processing for 16 channels of embedded audio present on the incoming SDI stream with no disturbance during video synchronizer frame wraps or drops
- Non-PCM processing features pair level routing and delay compensation. Dolby-E data is passed with a delay to match the video and with co-timed audio frame drop or repeat
- Dolby E support Detection of PCM/non-PCM audio to SMPTE 337/338M, pair routing and Dolby E header re-alignment
- In-built test pattern generator and 19 character scrolling caption generator
- Integrated Fiber I/O support via SFP module
- 16 x user memories and 2 GPI/O ports
- RollCall control and monitoring compatible with standard logging and reporting features
- RollTrack triggers available for detected module states including: Input loss and reference loss


Why should you choose this module?

- High quality down conversion and frame synchronization allows multiformat working and provides integration with existing SD workflows
- Comprehensive audio I/O and processing allows complete control over audio signals for embedding and de-embedding, and where channel routing, gain control or delay is required
- Full RollCall and SNMP compatibility allows easy integration with SAM or third party network management systems providing an all-inclusive monitoring and control solution

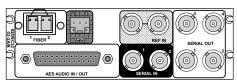
Inputs & Outputs - IQH3A/1A/3B enclosures



IQDNC3200-2A3, IQDNC3200-2B3



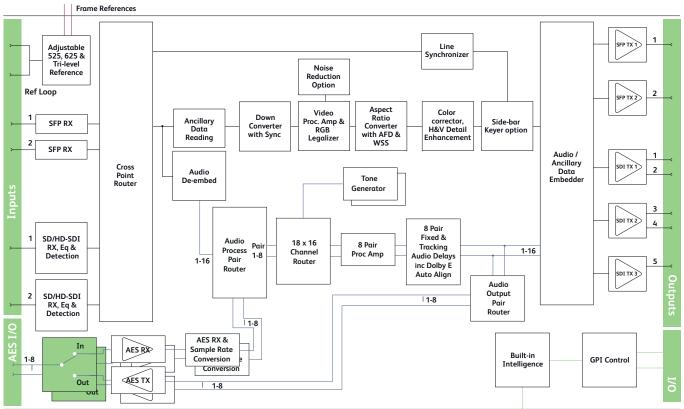
IQDNC3202-2A3, IQDNC3202-2B3



IQDNC3203-2A3, IQDNC3203-2B3

For more details on enclosure types please refer to datasheet IQH3B.

3G/HD/SD-SDI Down Converter with AES I/O



Note: Number of inputs and outputs depends on SFP and rear panel type

Network Intelligence, Control & Monitoring

Technical Specification

Inputs & Outputs

Video Signal Inputs

SDI Inputs 22

Input Cable Length Up to 80m Belden 1694A @ 3 Gbit/s

Up to 120m Belden 1694A @ 1.5 Gbit/s 100m typical (with output set to 1080p rates),

Belden 1694A @ 270 Mbit/s

Input Standard (auto detect)

625(576)/25i, 525(480)/29i 720 50/59p1080 50/59i 1080 50/59p level A/B

1080 25/29psf

Analog Reference 1 x Analog Reference with passive loop-through Black (HD tri-level and SD bi-level) and Black

Burst (SD bi-level)

SD bi-level – RS170A

HD Tri-level - SMPTE 240M, 274M

Fiber Signal Input

Inputs Up to 2

Optical 3 GBit/s HD-SDI, 1.485 GBit/s HD-SDI or 270 Mbit/s

SD-SDI

Connector / Format LC singlemode Standard SMPTE 297-2006

Video Signal Outputs

SDI Outputs up to 4

Output standard 625(576)/25i, 525(480)/29i

720 50/59p, 1080 50/59i 1080 50/59p level A/B

Fiber Signal Output

Optical 3 GBit/s HD-SDI, 1.485 Gbit/s HD-SDI or 270 Mbit/s

SD-SDI

Connector / Format LC singlemode
Conforms to SMPTE 297-2006
Outputs Up to 2

*Note: Optical I/O and control dependant on type of SFP module fitted

Μ	ap c	of input				Ου	tput			
t	to output		25		50		29.97		59.94	
S	tano	dards	576i	1080i	720P	1080P	480i	1080i	720P	1080P
	25	576i	>	×	×	×	×	×	×	×
	2	1080i	>	×	×	×	×	×	×	×
	20	720P	>	×	×	×	×	×	×	×
Input	5	1080P	>	×	×	×	×	×	×	×
Ē	29.97	480i	×	×	×	×	>	×	×	×
	29	1080i	×	×	×	×	>	×	×	×
	59.94	720P	×	×	×	×	>	×	×	×
		1080P	×	×	×	×	•	×	×	×

Format Conversion I/O Grid

[○] Block Diagram for IQDNC32 Range

3G/HD/SD-SDI Down Converter with AES I/O

Technical Specification cont...

Audio Signal Inputs/Outputs

AES/EBU I/O (software selectable)

8 Unbalanced (BNC) 8 Balanced (25D Type)

Control Interface

2 x Closing contact I/O interface (ST) (rear panel

dependant)

Conversion Functions

down conversion Modes

Aspect ratio conversion synchronization Conversion processing Still process: Detects still images and applies

an aperture with full (progressive) vertical

frequency response

Enhanced still: Adds field motion detection to still process. Prevents artifacts on moving

repetitive patterns

Aspect ratio conversion (manual or auto)

AFD (SMPTE 2016), VI (RP186), WSS (L23)

SD input format

Normal 4:3, Anamorphic 16:9, Letterbox 14:9,

Letterbox 16:9

SD output format Normal 4:3, Anamorphic 16:9, Letterbox 14:9,

Letterbox 16:9

Metadata Closed caption CE608 <> CE708

Timecode conversions

Teletext subtitles WST/RDD8 conversion

Audio Functions

16-channel embedded audio processing Embedded audio

PCM audio processing includes channel level gain and delay compensation, as well as channel level routing with L/R swap and phase

invert feature

Non-PCM processing features pair level routing and delay compensation. Dolby E data is passed with a delay to match the video and with co-timed audio frame drop or repeat

Embedded audio Enable/Blank

Audio Routing

Processed pair 1-8 Disembed 1-8, AES 1-8, Analog 1-2

Embedded Output Channels 1-16

Processed pair 1-8, Tone, Silence **AES 1-8** Processed pair 1-8, Tone, Silence

Processed Audio Control

Channels 1-16 Invert Phase

Pair 1 to 8 Gain L/R +18 dB to -18 dB in 0.1 dB steps Pair 1-8 Manual Delay -40 to +200 ms in 1 ms steps -40 to +200 ms in 1 ms steps Global Manual Delay

Dolby-E

Dolby-E Auto Alignment

+/- 10 line offset in 1 line steps

Tone

Frequency 100Hz to 10kHz in 100Hz steps

Processing Functions

Ancillary Data Pass/Strip Freeze On/Off Legalizer On/Off

Genlock Reference lock (Ext, Int A, Int B), Input lock (same format), Free run

Memories 16 user memories Pattern Off, Black, Ramp, Bars Caption On/Off, Scrollina Edit Caption 19 characters available

Proc amp

Black Level: +100 to -100 mV (0) in 0.8 mV steps Contrast: -6 dB to +6 dB (0) in 0.2 dB steps Saturation: -6 dB to +6 dB (0) in 0.2 dB steps Y Gamma: 0.4 to 1.7 (1) in 0.1 steps

YC Offset: -20 to 20 (0) in 2 Luma pixel steps

Note: Defaults shown in brackets

Enhancement

Frequency Band Selection: Low, Med, High Nonlinear Enhancer

Four preset enhancement modes: Low, Med.

High, Super

Manual enhancement mode with H Gain and

H Noise rejection levels

Conversion Aperture

Vertical Frequency Band Selection: Low, Med, High

Five vertical preset enhancement levels: Soft 2,

Soft 1, Normal, Sharp 1, Sharp 2

Horizontal Five horizontal preset sharpness levels: Low 2,

Low 1, Normal, High 1, High 2

Five horizontal preset detail levels: Soft 2, Soft 1,

Normal, Sharp 1, Sharp 2

Other Controls

Laser Wavelength

GPI input Low/High Select

Black, Freeze, Pattern, User Memories 1-16

GPI Output Source Black, Freeze, Pattern **User Memories** 16 x Save, Recall, Rename Memory Naming User configurable naming of memories 1 – 16

RollTrack Index Up to 50 RollTrack destinations Optical Logging* Tx Laser Bias High Warning

Tx Power Low Warnina Tx Power High Warning Input 1 (2) Rx Power High Warning

Input 1 (2) Rx Power Low Warning Input 1 (2) Rx Power Measurement

RollTrack Sources Unused, Input Present (1&2, Fiber 1 & 2), Input Loss (1&2, Fiber 1 & 2), Reference OK & Loss

Information Window Video Input Status, Reference Status

Resets all module settings to Factory Default

factory specified default values and clears

memories

Default Settings Resets all module settings to

factory specified defaults but does not clear

memories

Module Information Reports following module information:

Software version, Serial number, Rear Panel ID, Frame Slot

Specifications

Reference Source

3Gbit/s SDI, SMPTE 424M 1.5Gbit/s HD-SDI, SMPTE Electrical

292M 270 Mbit/s SDI, SMPTE 259M-C

Connector / Format BNC/75ohm panel jack on standard IQ

connector panel

>-15dB (270Mbit/s, 1.5Gbit/s) >-10dB (3Gbit/s) Return loss SD-SDI 0.2 UI (10Hz) / 0.2 UI (1KHz), 3G/HD-SDI 1.0 Output Jitter

UI (10Hz) / 0.2 UI (100KHz)

External – HD Tri-Level / SD Bi-level / Input Video

Electrical Black (HD tri-level and SD bi-level) and Black

Burst (SD bi-level) SD bi-level - RS170A HD Tr-level – SMPTE 240M and 274M

Connector / Format BNC/75 ohm panel jack on standard IQ

connector panel

Embedded audio handling

HD - 24-bit synchronous 48 kHz to SMPTE 299M, SD - 20-bit synchronous 48 kHz to SMPTE 272M-A

Digital Audio Input (Unbalanced)

Connector/Format BNC

Sample Frequency PCM: 25 - 96 kHz; Non-PCM: 48 kHz

>500 m of RG59 cable Input Cable Length

Impedance 75 Ohms AES3id Standard

3G/HD/SD-SDI Down Converter with AES I/O

Digital Audio Input (Balanced)

Connector/Format 25Way-D

Sample Frequency PCM: 25 – 96 kHz; Non-PCM: 48 kHz

Input Cable Length >150 m of AES3 cable

Impedance 110 Ohms Standard AES3

Digital Audio Output (Unbalanced)

Connector/Format BNC

Level 1 V p-p typical into 75 Ohms

Standard AES3id

Digital Audio Output (Balanced)

Connector/Format 25Way-D

Level 3 V p-p typical into 110 Ohms

Standard AES3

Optical 1310 nm Tx

Wavelength 1310 nm Spectral width (FWHM) >1.5 nm (typ)

Output power 0 to -5 dBm typical (-2 dBm typical)

Extinction ratio >7.5:1 (typ)

Link distance Up to 30 Km @ 270Mbit/s

Up to 21 Km @ 1.5Gbit/s Up to 10 Km @ 3Gbit/s

Optical 1550 nm Tx

Wavelength 1550 nm Spectral width (FWHM) 1 nm Output power 4 to 0 dBm Extinction ratio >7.5:1 (typ)

Link distance Up to 50 Km @ 270Mbit/s, 1.5Gbit/s or 3Gbit/s

Optical Rx

Input wavelength range Min. 1260 nm, Max. 1620 nm Optical power input range >-0 dBm, <-20 dBm

Link distance Up to 30 Km

Power Consumption

Module Power Consumption with Fiber

13W (A frames) 13PR (B frames)

Ordering Information

Order codes for IQH3B enclosures

IQDNC3200-2B3

Down converter with AES I/O. 2 SDI inputs, External & Frame reference inputs, 4 SDI outputs, 8 unbalanced AES inputs or outputs

IQDNC3202-2B3

Down converter with AES I/O. 2 SDI inputs, External & Frame reference inputs, 3 SDI outputs, 8 unbalanced AES inputs or outputs, 1 Fiber SFP cage. Includes rear but not SFP module

IQDNC3203-2B3

Down converter with AES I/O. 2 SDI inputs, External & Frame reference inputs, 4 SDI outputs, 8 balanced AES inputs or outputs, 2 x GPI, 1 Fiber SFP cage. Includes rear but not SFP module

Order codes for IQH3A/1A enclosures

IQDNC3200-2A3

Down converter with AES I/O. 2 SDI inputs, reference loop, 4 SDI outputs, 8 unbalanced AES inputs or outputs

IQDNC3202-2A3

Down converter with AES I/O. 2 SDI inputs, reference input, 3 SDI outputs, 8 unbalanced AES inputs or outputs, 1 Fiber SFP cage. Includes rear but not SFP module

IQDNC3203-2A3

Down converter with AES I/O. 2 SDI inputs, reference loop, 4 SDI outputs, 8 balanced AES inputs or outputs, 2 x GPI, 1 Fiber SFP cage. Includes rear but not SFP module

For more details on enclosure types please refer to datasheet IQH3B

Software Options

IQOPTM-NR - Software option to add noise reduction

IQOPTM-SBK - Software option to add side-bar keying

IQOPTM-LC - Software option to upgrade with Linear frame rate conversion

IQOPTM-UDC - Software option for upgrade to up, down and cross conversion

SFP options

FC1-13T1 - Single 1310nm fiber Tx

FC1-13T2 - Dual 1310nm fiber Tx

FC1-15T1 - Single 1550nm fiber Tx

FC1-15T2 - Dual 1550nm fiber Tx

FC1-R1 - Single fiber Rx

FC1-R2 - Dual fiber Rx

FC1-13TR - Fiber transceiver 1310nmTx/Rx

FC1-HDBT2 - HD-BNC Dual Tx

FC1-HDBR2 - HD-BNC Dual Rx

Fiber CWDM Tx - Wavelengths available on request

Note: SFP type must be ordered in addition to the module.

3G/HD/SD-SDI Dual Down Converter with AES I/O

The IQDNC33 provides two channels of down conversion and AES embedding and de-embedding for 3G/HD-SDI signals. Using high quality motion adaptive de-interlacing and flexible scaling technology the IQDNC33 is a broadcast quality conversion module able to handle a wide variety of common applications such as downconversion to maintain SD output feeds.

IQDNC33 includes frame synchronizers, capable of referencing to a SD bi-level or HD tri-level reference and a variable aspect ratio converter with reading and writing of WSS, VI and 2016 AFD signalling. Audio handling includes 8 user configurable AES inputs or outputs, shared between the video channels, plus audio channel routing, delay adjustment and level controls. Video metadata such as timecode, closed captions and teletext captions can also be passed through the module or processed according to the required output standard.

To allow the module to be further tailored to system requirements software options are available to provide noise reduction and side-bar keying, and versions are available with SFP cages enabling fiber conversion or additional electrical outputs on HD-BNCs.


Features

- High quality down conversion including conversion aperture control
- Frame synchronizer with HD Tri-sync / SD Bi-Level Reference Input and input loss detection
- Aspect ratio conversion including preset ARC maps relative to conversion modes, selectable pan, tilt, aspect, size, and output crop adjustments
- Aspect ratio control (signalling reading and writing) using ETSI WSS and AFD Video Index signaling (RP186, SMPTE 2016)
- Video proc. features include: gain, offset, hue, horizontal and vertical picture enhancement, and RGB gamut legalization
- Metadata support Closed caption passing or processing for CEA608/708 and OP42/OP47/WST captions, and VITC or SMPTE12M timecode translation
- Additional processing options including; noise reduction (adaptive spatial and recursive), side-bar keying and linear frame rate conversion
- 8 AES audio I/O, balanced or unbalanced, available to/from any processed internal pair, and audio proc. features including: channel routing, gain, invert, delay and eight internal tone generators
- Processing for 16 channels of embedded audio present on the incoming SDI stream with no disturbance during video synchronizer frame wraps or drops
- Non-PCM processing features pair level routing and delay compensation. Dolby-E data is passed with a delay to match the video and with co-timed audio frame drop or repeat
- Dolby E support Detection of PCM/non-PCM audio to SMPTE 337/338M, pair routing and Dolby E header re-alignment
- In-built test pattern generator and 19 character scrolling caption generator
- Integrated Fiber I/O support via SFP module
- 16 x user memories and 2 GPI/O ports
- RollCall control and monitoring compatible with standard logging and reporting features
- RollTrack triggers available for detected module states including: Input loss and reference loss

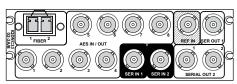
Why should you choose this module?

- With it's ability to provide two independent channels of down conversion, AES audio interfacing and metadata handling, IQDNC33 allows efficient multi-format working in a compact and cost effective package
- Full RollCall and SNMP compatibility allows easy integration with SAM or third party network management systems providing an all-inclusive monitoring and control solution

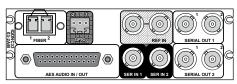
Inputs & Outputs - IQH3A/1A/3B enclosures



IQDNC3300-2A3, IQDNC3300-2B3



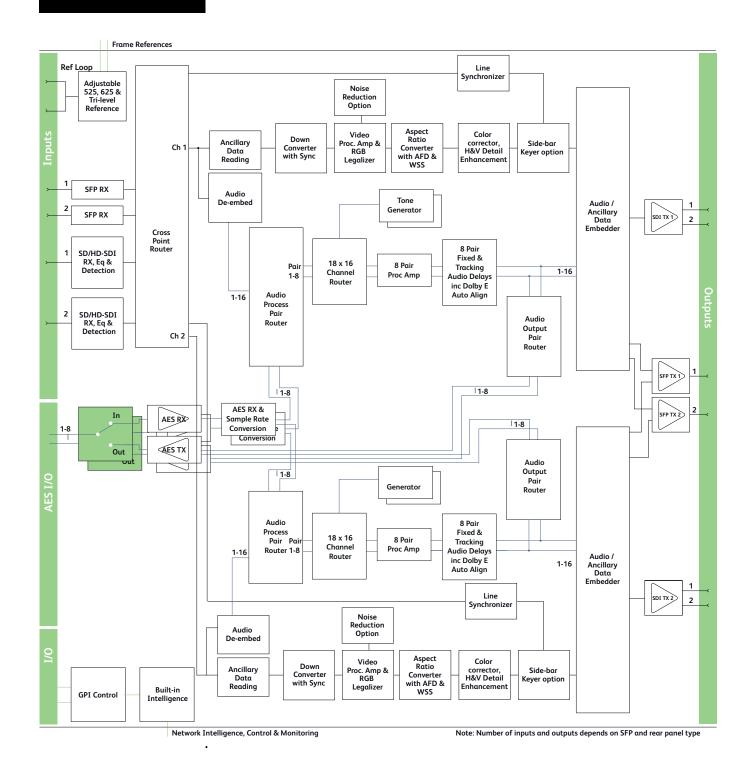
IQDNC3302-2A3, IQDNC3302-2B3



IQDNC3303-2A3, IQDNC3303-2B3

For more details on enclosure types please refer to datasheet IQH3B.

3G/HD/SD-SDI Dual Down Converter with AES I/O



Block Diagram for IQDNC33 Range

3G/HD/SD-SDI Dual Down Converter with AES I/O

Technical Specification

Inputs & Outputs

Video Signal Inputs
SDI Inputs 2

Input Cable Length Up to 80m Belden 1694A @ 3 Gbit/s

Up to 120m Belden 1694A @ 1.5 Gbit/s 100m typical (with output set to 1080p rates),

Belden 1694A @ 270 Mbit/s

Input Standard (auto detect)

. 625(576)/25i, 525(480)/29i 720 50/59p1080 50/59i 1080 50/59p level A/B

1080 25/29psf

Analog Reference 1 x Analog Reference with passive loop-through

Black (HD tri-level and SD bi-level) and Black

Burst (SD bi-level) SD bi-level – RS170A

HD Tri-level - SMPTE 240M, 274M

Fiber Signal Input

Inputs Up to 2

Optical 3 GBit/s HD-SDI, 1.485 GBit/s HD-SDI or 270 Mbit/s

SD-SDI

Connector / Format LC singlemode Standard SMPTE 297-2006

Video Signal Outputs

SDI Outputs up to 4

Output standard 625(576)/25i, 525(480)/29i

720 50/59p, 1080 50/59i 1080 50/59p level A/B

Fiber Signal Output

Optical 3 GBit/s HD-SDI, 1.485 Gbit/s HD-SDI or 270 Mbit/s

SD-SDI

Connector / Format LC singlemode
Conforms to SMPTE 297-2006
Outputs Up to 2

*Note: Optical I/O and control dependant on type

of SFP module fitted

Audio Signal Inputs/Outputs

AES/EBU I/O (software selectable)

8 Unbalanced (BNC) 8 Balanced (25D Type)

Control Interface

GPI 2 x Closing contact I/O interface (ST) (rear panel

dependant)

Conversion Functions (per channel)

Modes Down conversion

Aspect ratio conversion synchronization

Conversion processing

Still process: Detects still images and applies

an aperture with full (progressive) vertical

frequency response

Enhanced still: Adds field motion detection to still process. Prevents artifacts on moving

repetitive patterns

Aspect ratio conversion AFD (SMPTE 2016), VI (RP186), WSS (L23)

(manual or auto)

SD input format Normal 4:3, Anamorphic 16:9, Letterbox 14:9,

Letterbox 16:9

SD output format Normal 4:3, Anamorphic 16:9, Letterbox 14:9,

Letterbox 16:9

М	ap c	of input		Output										
1	to output		25		50		29.97		59.94					
S	tand	dards	576i	1080i	720P	1080P	480i	1080i	720P	1080P				
	25	576i	•	×	×	×	×	×	×	×				
		1080i	v	×	×	×	×	×	×	×				
	20	720P	•	×	×	×	×	×	×	×				
Input		1080P	•	×	×	×	×	×	×	×				
Ē	26.	480i	×	×	×	×	>	×	×	×				
	56	1080i	×	×	×	×	>	×	×	×				
	94	720P	×	×	×	×	>	×	×	×				
	59.94	1080P	×	×	×	×	,	×	×	×				

Format Conversion I/O Grid

Metadata Closed caption CE608 <> CE708

Timecode conversions

Teletext subtitles WST/RDD8 conversion

Audio Functions

Embedded audio 16-channel embedded audio processing

PCM audio processing includes channel level gain and delay compensation, as well as channel level routing with L/R swap and phase

invert feature

Non-PCM processing features pair level routing and delay compensation. Dolby E data is passed with a delay to match the video and with co-timed audio frame drop or repeat

Embedded audio Enable/Blank

Audio Routing

Processed pair 1-8 Disembed 1-8, AES 1-8, Analog 1-2

Embedded Output Channels 1-16

Processed pair 1-8, Tone, Silence
AES 1-8 Processed pair 1-8, Tone, Silence

Processed Audio Control

Invert Phase Channels 1-16

Pair 1 to 8 Gain L/R +18 dB to -18 dB in 0.1 dB steps
Pair 1-8 Manual Delay -40 to +200 ms in 1 ms steps
Global Manual Delay -40 to +200 ms in 1 ms steps

Dolby-EDolby-E Auto

Alignment +/- 10 line offset in 1 line steps

Tone

Frequency 100Hz to 10kHz in 100Hz steps

Processing Functions (per channel)

Ancillary Data Pass/Strip Freeze On/Off Legalizer On/Off

Genlock Reference lock (Ext, Int A, Int B), Input lock (same

format), Free run

Memories16 user memoriesPatternOff, Black, Ramp, BarsCaptionOn/Off, ScrollingEdit Caption19 characters available

3G/HD/SD-SDI Dual Down Converter with AES I/O

Technical Specification cont...

Proc amp

 Black Level:
 +100 to -100 mV (0) in 0.8 mV steps

 Contrast:
 -6 dB to +6 dB (0) in 0.2 dB steps

 Saturation:
 -6 dB to +6 dB (0) in 0.2 dB steps

 Y Gamma:
 0.4 to 1.7 (1) in 0.1 steps

YC Offset: -20 to 20 (0) in 2 Luma pixel steps
Note: Defaults shown in brackets

Enhancement

Nonlinear Enhancer Frequency Band Selection: Low, Med, High

Four preset enhancement modes: Low, Med,

High, Super

Manual enhancement mode with H Gain and H

Noise rejection levels

Conversion Aperture

Vertical Frequency Band Selection: Low, Med, High

Five vertical preset enhancement levels: Soft 2,

Soft 1, Normal, Sharp 1, Sharp 2

Horizontal Five horizontal preset sharpness levels: Low 2, Low

1, Normal, High 1, High 2

Five horizontal preset detail levels: Soft 2, Soft 1,

Normal, Sharp 1, Sharp 2

Other Controls

GPI input Low/High Select

Black, Freeze, Pattern, User Memories 1-16

GPI Output Source
User Memories
Memory Naming
Black, Freeze, Pattern
16 x Save, Recall, Rename
User configurable naming of

memories 1 – 16

RollTrack Index
Optical Logging*
Up to 50 RollTrack destinations
Tx Laser Bias High Warning
Tx Power Low Warning
Tx Power High Warning

Laser Wavelength Input 1 (2) Rx Power High Warning

Input 1 (2) Rx Power Low Warning
Input 1 (2) Rx Power Measurement

Input 1 (2) Rx Power Measurement
RollTrack Sources Unused, Input Present (1&2, Fiber 1

Unused, Input Present (1&2, Fiber 1 & 2), Input Loss (1&2, Fiber 1 & 2), Reference OK & Loss

Information Window Video Input Status, Reference Status

Factory Default Resets all module settings to

factory specified default values and clears

memories

Default Settings Resets all module settings to

factory specified defaults but does not clear

memories

Module Information Reports following module information:

Software version, Serial number, Rear Panel ID,

Frame Slot Specifications

Electrical 3Gbit/s SDI, SMPTE 424M 1.5Gbit/s HD-SDI, SMPTE

292M 270 Mbit/s SDI, SMPTE 259M-C

Connector / Format BNC/75ohm panel jack on standard IQ

connector panel

 Return loss
 >-15dB (270Mbit/s, 1.5Gbit/s) >-10dB (3Gbit/s)

 Output Jitter
 SD-SDI 0.2 UI (10Hz) / 0.2 UI (1KHz), 3G/HD-SDI 1.0

UI (10Hz) / 0.2 UI (100KHz)

Reference Source External – HD Tri-Level / SD Bi-level / Input Video

syncs

Electrical Black (HD tri-level and SD bi-level) and Black Burst

(SD bi-level)

SD bi-level – RS170A

HD Tr-level – SMPTE 240M and 274M
Connector / Format BNC/75 ohm panel jack on standard IQ

connector panel

Embedded audio handling

HD - 24-bit synchronous 48 kHz to SMPTE 299M, SD - 20-bit synchronous 48 kHz to SMPTE 272M-A Digital Audio Input (Unbalanced)

Connector/Format BNC

Sample Frequency PCM: 25 – 96 kHz; Non-PCM: 48 kHz

Input Cable Length >500 m of RG59 cable

Impedance 75 Ohms Standard AES3id

Digital Audio Input (Balanced)

Connector/Format 25Way-D Sample Frequency PCM: 25 – 96 kHz; Non-PCM: 48 kHz

Input Cable Length >150 m of AES3 cable

Impedance 110 Ohms Standard AES3

Digital Audio Output (Unbalanced)

Connector/Format BNC

Level 1 V p-p typical into 75 Ohms

Standard AES3id

Digital Audio Output (Balanced)

Connector/Format 25Way-D

Level 3 V p-p typical into 110 Ohms

Standard AES3

Optical 1310 nm Tx

Wavelength 1310 nm Spectral width (FWHM) >1.5 nm (typ)

Output power 0 to -5 dBm typical (-2 dBm typical)

Extinction ratio >7.5:1 (typ)

Link distance Up to 30 Km @ 270Mbit/s

Up to 21 Km @ 1.5Gbit/s Up to 10 Km @ 3Gbit/s

Optical 1550 nm Tx

Wavelength 1550 nm
Spectral width (FWHM) 1 nm
Output power 4 to 0 dBm
Extinction ratio >7.5:1 (typ)

Link distance Up to 50 Km @ 270Mbit/s, 1.5Gbit/s or 3Gbit/s

Optical Rx

Input wavelength range Min. 1260 nm, Max. 1620 nm

Optical power input

range > -0 dBm, < -20 dBm Link distance Up to 30 Km

Power Consumption

Module Power Consumption with Fiber

18W (A frames) 18PR (B frames)

3G/HD/SD-SDI Dual Down Converter with AES I/O

Ordering Information

Order codes for IQH3B enclosures

IQDNC3300-2B3

Dual down converter with AES I/O. 2 SDI inputs, External & Frame reference inputs, 2 SDI outputs per channel, 8 shared unbalanced AES inputs or outputs

IQDNC3302-2B3

Dual down converter with AES I/O. 2 SDI inputs, External & Frame reference inputs, 1 SDI output for channel 1, 2 SDI outputs for channel 2, 8 shared unbalanced AES inputs or outputs, 1 Fiber SFP cage. Includes rear but not SFP module

IQDNC3303-2B3

Dual down converter with AES I/O. 2 SDI inputs, External & Frame reference inputs, 2 SDI outputs per channel, 8 shared balanced AES inputs or outputs, 2 x GPI, 1 Fiber SFP cage. Includes rear but not SFP module

Order codes for IQH3A/1A enclosures

IQDNC3300-2A3

Dual down converter with AES I/O. 2 SDI inputs, reference loop, 2 SDI outputs per channel, 8 shared unbalanced AES inputs or outputs

IQDNC3302-2A3

Dual down converter with AES I/O. 2 SDI inputs, reference input, 1 SDI output for channel 1, 2 SDI outputs for channel 2, 8 shared unbalanced AES inputs or outputs, 1 Fiber SFP cage. Includes rear but not SFP module

IQDNC3303-2A3

Dual down converter with AES I/O. 2 SDI inputs, reference loop, 2 SDI outputs per channel, 8 shared balanced AES inputs or outputs, 2 x GPI, 1 Fiber SFP cage. Includes rear but not SFP module

For more details on enclosure types please refer to datasheet IQH3B

Software Options

IQOPTM-2NR - Software option to add noise reduction on both channels

IQOPTM-2SBK - Software option to add side-bar keying on both channels

IQOPTM-2LC - Software option to upgrade with linear frame rate conversion on both channels

IQOPTM-UDC - Software option for upgrade to up, down and cross conversion

SFP options

FC1-13T1 - Single 1310nm fiber Tx

FC1-13T2 - Dual 1310nm fiber Tx

FC1-15T1 - Single 1550nm fiber Tx

FC1-15T2 - Dual 1550nm fiber Tx

FC1-R1 - Single fiber Rx

FC1-R2 - Dual fiber Rx

FC1-13TR - Fiber transceiver 1310nmTx/Rx

FC1-HDBT2 - HD-BNC Dual Tx

FC1-HDBR2 - HD-BNC Dual Rx

Fiber CWDM Tx - Wavelengths available on request

Note: SFP type must be ordered in addition to the module.

Dual Channel 3G/HD-SDI Down Converter with Analog Outputs

The IQDNC34 provides two channels of multi-rate down conversion for 3Gbps SDI, and HD-SDI digital video signals along with both composite and analog audio outputs suitable for monitoring applications where space is of the essence.

IQDNC34 includes frame synchronizers, capable of referencing to a SD bi-level or HD tri-level reference and independent variable aspect ratio converters with frame accurate reading and writing of WSS, VI and 2016 AFD signalling. Audio handling includes audio channel routing, delay adjustment and level controls with audio monitoring outputs selectable from either video channel. Video metadata such as timecode, closed captions and teletext captions can also be passed through the module or processed according to the required output standard.

To allow the module to be further tailored to system requirements software options are available to provide noise reduction and side-bar keying, and versions are available with SFP cages enabling fiber conversion, or additional electrical outputs on HD-BNCs.

Features

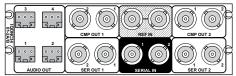
- High quality down conversion for SDI video inputs with composite 12bit encoded and analog audio monitoring outputs
- Frame synchronizer with HD Tri-sync / SD Bi-Level Reference Input and input loss detection
- Aspect ratio conversion including preset ARC maps relative to conversion modes, selectable pan, tilt, aspect, size, and output crop adjustments
- Aspect ratio control (signalling reading and writing) using ETSI WSS and AFD Video Index signaling (RP186, SMPTE 2016)
- Video proc. features include: gain, offset, hue, horizontal and vertical picture enhancement, and RGB gamut legalization
- Metadata support Closed caption passing or processing for CEA608/708, and WST/OP42 and OP47 teletext captions, and VITC or SMPTE12M timecode translation
- In-built test pattern generator
- Additional processing options including; noise reduction (adaptive spatial and recursive) and side-bar keying
- Processing for 16 channels of embedded audio present on the incoming SDI stream with no disturbance during video synchronizer frame wraps or drops
- Audio proc. features including: channel routing, gain, invert, delay and tone generator
- Non-PCM processing features pair level routing and delay compensation. Dolby-E data is passed with a delay to match the video and with co-timed audio frame drop or repeat
- Integrated SFP module supports Fiber or HD-BNC I/O, and HDMI output
- 16 x user memories
- RollCall control and monitoring compatible with standard logging and reporting features
- RollTrack triggers available for detected module states including: Input loss and reference loss

Why should you choose this module?

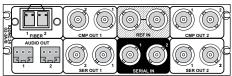
- Including composite video and analog audio outputs along with the SDI and embedded audio outputs enables the IQDNC34 to downconvert HD Signals for the main signal chain, and provide a monitoring output for built-in QC
- Comprehensive audio processing functions allow complete control over embedded audio signals for applications where channel routing, gain control or delay is required
- Full RollCall and SNMP compatibility allows easy integration with SAM or third party network management systems providing an all-inclusive monitoring and control solution

Inputs & Outputs - IQH3A/1A/3B enclosures





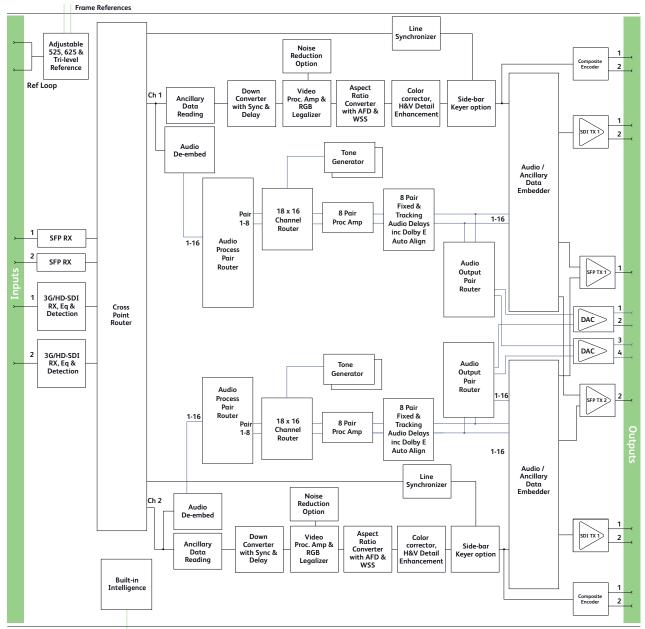
IQDNC3401-2A3, IQDNC3401-2B3



IQDNC3102-2A3, IQDNC3102-2B3

For more details on enclosure types please refer to datasheet IQH3B.

Dual Channel 3G/HD-SDI Down Converter with Analog Outputs



Network Intelligence, Control & Monitoring

Note: Number of inputs and outputs depends on SFP and rear panel type $% \left\{ 1,2,\ldots ,n\right\}$

Technical Specification

Inputs & Outputs

Video Signal Inputs

SDI Inputs 2x

Input Cable Length $$\operatorname{\mathsf{Up}}$ to 80m Belden 1694A @ 3 Gbit/s

Up to 120m Belden 1694A @ 1.5 Gbit/s

100m typical (with output set to 1080p rates),

Belden 1694A @ 270 Mbit/s

Input Standard (auto detect)

625(576)/25i, 525(480)/29i 720 50/59p1080 50/59i 1080 50/59p level A/B 1080 25/29psf

Analog Reference

1 x Analog Reference with passive loop-through

Black (HD tri-level and SD bi-level) and Black

Burst (SD bi-level) SD bi-level – RS170A

HD Tri-level - SMPTE 240M, 274M

M	1ap of input					Ου	tput			
ı	to output		25		5	50		29.97		.94
S	standards		576i	1080i	720P	1080P	480i	1080i	720P	1080P
	25	576i	>	×	×	×	×	×	×	×
	2	1080i	>	×	×	×	×	×	×	×
	20	720P	>	×	×	×	×	×	×	×
Input	2	1080P	>	×	×	×	×	×	×	×
=	29.97	480i	×	×	×	×	>	×	×	×
	29.	1080i	×	×	×	×	>	×	×	×
	59.94	720P	×	×	×	×	,	×	×	×
		1080P	×	×	×	×	,	×	×	×

Format Conversion I/O Grid

Block Diagram for IQDNC34 Range

Dual Channel 3G/HD-SDI Down Converter with Analog Outputs

Technical Specification cont...

Fiber Signal Input

Inputs Up to 2

3 GBit/s HD-SDI, 1.485 GBit/s HD-SDI or 270 Mbit/s Optical

SD-SDI

Connector / Format LC singlemode Standard SMPTE 297-2006

Video Signal Outputs

Up to 5 (3 from Channel 1, 2 from Channel 2) SDI Outputs

Output standard 625(576)/25i, 525(480)/29i Composite Outputs Up to 2 per channel Output standard 625(576)/25i, 525(480)/29i

Audio Signal Outputs

Analog Audio Outputs Up to 4 channels (selectable from either video

channel)

Fiber Signal Output

270 Mbit/s SD-SDI Optical Connector / Format LC singlemode Conforms to SMPTE 297-2006 Outputs Up to 2

*Note: Optical I/O and control dependant on type of SFP module fitted

Control Interface

2x Closing contact I/O interface (ST) (rear panel **GPI**

dependant)

Conversion Functions (per channel)

Down conversion

Aspect ratio conversion synchronization Conversion processing Still process: Detects still images and applies

an aperture with full (progressive) vertical

frequency response

Enhanced still: Adds field motion detection to still process. Prevents artifacts on moving

repetitive patterns

Aspect ratio conversion

AFD (SMPTE 2016), VI (RP186), WSS (L23)

(manual or auto)

SD input format Normal 4:3, Anamorphic 16:9, Letterbox 14:9,

Letterbox 16:9

SD output format Normal 4:3, Anamorphic 16:9, Letterbox 14:9,

Letterbox 16:9

Metadata Closed caption CE608 <> CE708

Timecode conversions

Teletext subtitles WST/RDD8 conversion

Audio Functions

Analog audio Four channels (two pairs) of analog outputs,

separately assignable to any processing

channel

Headroom +24 dBu, balanced connection

Level adjustment +12 dB to +24 dB (+18)

Analog Audio Routing

Select from configured embedded audio Output Pair1-2

output pairs (Ch1: 1-8, Ch2: 1-8)

Audio Functions (per channel)

16-channel embedded audio processing Embedded audio

PCM audio processing includes channel level gain and delay compensation, as well as channel level routing with L/R swap and phase

invert feature

Non-PCM processing features pair level routing and delay compensation. Dolby E data is passed with a delay to match the video and with co-timed audio frame drop or repeat

Embedded audio Enable/Blank **Embedded Audio Routing**

Processed pair 1-8 Disembed 1-8

Output Channels 1-16 Processed pair 1-8, Tone, Silence

Processed Audio Control

Invert Phase Channels 1-16

Pair 1 to 8 Gain L/R +18 dB to -18 dB in 0.1 dB steps Pair 1-8 Manual Delay -40 to +200 ms in 1 ms steps Global Manual Delay -40 to +200 ms in 1 ms steps

Tone

Frequency 100Hz to 10kHz in 100Hz steps

Processing Functions (per channel) Ancillary Data Pass/Strip

On/Off Legalizer On/Off

Genlock Reference lock, Input lock (same format),

Free run

Pattern Off, Black, Ramp, Bars

Proc amp

Black Level: +100 to -100 mV (0) in 0.8 mV steps -6 dB to +6 dB (0) in 0.2 dB steps Contrast: Saturation: -6 dB to +6 dB (0) in 0.2 dB steps Y Gamma: 0.4 to 1.7 (1) in 0.1 steps YC Offset: -20 to 20 (0) in 2 Luma pixel steps

Note: Defaults shown in brackets

Enhancement

Nonlinear Enhancer Frequency Band Selection: Low, Med, High

Four preset enhancement modes: Low, Med.

High, Super

Manual enhancement mode with H Gain and

H Noise rejection levels

Conversion Aperture

Vertical Frequency Band Selection: Low, Med, High

Five vertical preset enhancement levels: Soft 2,

Soft 1, Normal, Sharp 1, Sharp 2

Five horizontal preset sharpness levels: Low 2,

Low 1, Normal, High 1, High 2

Five horizontal preset detail levels: Soft 2, Soft 1,

Normal, Sharp 1, Sharp 2

Other Controls

Horizontal

GPI input Low/High Select

Black, Freeze, Pattern, User Memories 1-16

GPI Output Source Black, Freeze, Pattern User Memories 16 x Save, Recall, Rename Memory Naming User configurable naming of

memories 1 - 16

Up to 50 RollTrack destinations RollTrack Index Optical Logging* Tx Laser Bias High Warning Tx Power Low Warning

Tx Power High Warning

Input 1 (2) Rx Power High Warning Laser Wavelenath Input 1 (2) Rx Power Low Warning

Input 1 (2) Rx Power Measurement

Dual Channel 3G/HD-SDI Down Converter with Analog Outputs

Technical Specification cont...

RollTrack Sources Unused, Input Present (1&2, Fiber 1 & 2), Input

Loss (1&2, Fiber 1 & 2), Reference OK & Loss Information Window Video Input Status, Reference Status

Factory Default Resets all module settings to

factory specified default values and clears

memories

Default Settings Resets all module settings to

factory specified defaults but does not clear

memories

Module Information Reports following module information:

Software version, Serial number, Rear Panel ID,

Frame Slot

Specifications

Electrical 3Gbit/s SDI, SMPTE 424M 1.5Gbit/s HD-SDI, SMPTE 292M 270 Mbit/s SDI, SMPTE 259M-C

Connector / Format BNC/ 75ohm panel jack on standard IQ

connector panel

Return loss >-15dB (270Mbit/s, 1.5Gbit/s) >-10dB (3Gbit/s)

Output Jitter SD-SDI 0.2 UI (10Hz) / 0.2 UI (1KHz)

Reference Source External – HD Tri-Level / SD Bi-level / Input Video

syncs

Electrical Black (HD tri-level and SD bi-level) and Black Burst

(SD bi-level) SD bi-level – RS170A

HD Tr-level – SMPTE 240M and 274M

Connector / Format BNC/75 ohm panel jack on standard IQ

connector panel

Optical 1310 nm Tx

Wavelength 1310 nm Spectral width (FWHM) >1.5 nm (typ)

Output power 0 to -5 dBm typical (-2 dBm typical)

Extinction ratio >7.5:1 (typ)

Optical Rx

Input wavelength range Min. 1260 nm, Max. 1620 nm

Optical power input

range > -0 dBm, < -20 dBm Link distance Up to 30 Km

Link distance up to 30 km

Embedded audio handling

HD - 24-bit synchronous 48 kHz to SMPTE 299M, SD - 20-bit synchronous 48 kHz to SMPTE 272M-A

Power Consumption

Module Power Consumption

15.5 W Max (A Frames) 14.5 PR (B Frames) Module Power Consumption with Fiber

> 16.5 W Max (A Frames) 15.5 PR (B Frames)

Order codes for IQH3B enclosures

IQDNC3400-1B3

Dual channel down converter with analog I/O. 2 SDI inputs, reference inputs from enclosure, 1 SDI outputs per channel, 1 composite output per channel, 2 analog audio outputs

IQDNC3401-2B3

Dual channel down converter with analog I/O. 2 SDI inputs, external reference loop & enclosure reference inputs, 2 SDI outputs per channel, 2 composite output per channel, 4 analog audio outputs

IQDNC3402-2B3

Dual channel down converter with analog I/O. 2 SDI inputs, external reference loop & enclosure reference inputs, 2 SDI outputs per channel, 2 composite output per channel, 4 analog audio outputs, single SFP cage

Order codes for IQH3A/1A enclosures

IQDNC3400-1A3

Dual channel down converter with analog I/O. 2 SDI inputs, 1 SDI outputs per channel, 1 composite output per channel, 2 analog audio outputs

IQDNC3401-2A3

Dual channel down converter with analog I/O. 2 SDI inputs, external reference loop, 2 SDI outputs per channel, 2 composite output per channel, 4 analog audio outputs

IQDNC3402-2A3

Dual channel down converter with analog I/O. 2 SDI inputs, external reference loop, 2 SDI outputs per channel, 2 composite output per channel, 4 analog audio outputs, single SFP cage

For more details on enclosure types please refer to datasheet IQH3B.

Software Options

IQOPTM-NR - Software option to add noise reduction

IQOPTM-SBK - Software option to add side-bar keying

IQOPTM-UDC - Software option for upgrade to up, down and cross conversion

SFP options

FC1-13T1 - Single 1310nm fiber Tx

FC1-13T2 - Dual 1310nm fiber Tx

FC1-15T1 - Single 1550nm fiber Tx

FC1-15T2 - Dual 1550nm fiber Tx

FC1-R1 - Single fiber Rx

FC1-R2 - Dual fiber Rx

FC1-13TR - Fiber transceiver 1310nmTx/Rx

FC1-HDBT2 - HD-BNC Dual Tx

FC1-HDBR2 - HD-BNC Dual Rx

Fiber CWDM Tx - Wavelengths available on request

Note: SFP type must be ordered in addition to the module.

3G/HD/SD-SDI Down Converter with Analog Monitoring Outputs

The IQDNC01 provides down conversion for 3Gbps SDI, and HD-SDI digital video signals. Using high quality motion adaptive de-interlacing and flexible scaling technology the IQDNC01 is a high quality conversion module featuring analog monitoring outputs with comprehensive audio and video processing to provide an efficient monitoring and processing package. IQDNC01 includes a variable aspect ratio converter with reading and writing of WSS, VI and 2016 AFD signalling. Audio is also comprehensively handled with audio channel routing, delay adjustment and level controls. Video metadata such as timecode, SMPTE2020 Dolby, closed captions and teletext captions can also be passed through the module or processed according to the required output standard.

To allow the module to be further tailored to system requirements a series of hardware and software options is available to provide color correction for video, and advanced audio processing features such as Dolby E/D encoding or decoding, stereo to 5.1 upmixing and loudness processing using industry recognised technology from Linear Acoustic.

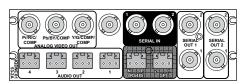
Features

- High quality down conversion for 3G/HD-SDI video inputs with additional Component, YC or composite outputs
- De-embed existing audio channels and output them as analog audio with 24-bit resolution
- Dual SDI inputs with auto switching on pre-defined input errors
- Aspect ratio conversion including 9 preset ARC maps, up to 22 ARC memories, selectable border color and pan, tilt, size, and input crop adjustments
- Aspect ratio control (signalling reading and writing) using ETSI WSS and AFD Video Index signaling (RP186, SMPTE 2016)
- Video proc. features include: gain, offset, hue, horizontal picture enhancement, RGB gamut legalization and noise reduction
- Metadata support Closed caption passing or processing for CEA608/708 and OP42/OP47/WST captions, and VITC or RP188 timecode translation
- In-built test pattern generator and 2 x 16 character caption generator
- Processed and reclocked signal paths allow the selected SDI input to be converted or passed through at the same format
- Processing for 16 channels of embedded audio present on the incoming SDI stream
- Audio proc. features including: channel routing, gain, invert, fixed and tracking delays, mixing, and eight internal tone generators
- Dolby E support Optional Dolby E/D decoding or encoding with both RS485 and SMPTE2020 metadata support, plus detection of PCM/non-PCM audio to SMPTE 337/338M, pair routing and Dolby E header alignment
- Advanced audio processing options from Linear Acoustic for stereo upmixing to 5.1 surround sound and loudness level measurement and control
- 16 x user memories and 2 GPI/O ports
- RollCall control and monitoring compatible with standard logging and reporting features
- RollTrack triggers available for detected module states including: PCM/non-PCM audio and input loss/freeze

Why should you choose this module?

- Analog video and audio outputs make this module ideal for local monitoring applications
- High quality down conversion technology provides sharp SD outputs suitable for broadcast applications
- Comprehensive audio processing functions allow complete control over embedded audio feeds
- Full RollCall and SNMP compatibility allows easy integration with SAM or third party network management systems providing an all-inclusive monitoring and control solution

Order codes



IQDNC0153-2A3, IQDNC0153-2B3

3G/HD/SD-SDI Down converter with analog outputs. 2 SDI inputs, 4 selectable main or bypassed SDI outputs, 1 component or 3 composite PAL/NTSC ouputs, 4 analog audio outputs, 2 GPI/O

Hardware and Software Options

IQOPTA-DBD Hardware option to add a single Dolby E/D decoder

IQOPTA-DBE-D Hardware option to add a single Dolby D encoder

IQOPTA-DBE-E Hardware option to add a single Dolby E encoder

IQOPTA-LOUD51 Software option to add Linear Accoustic AeroMax 5.1 loudness processing

IQOPTA-LOUDA2 Software option to add first channel of Linear Accoustic AeroMax 2.0 loudness processing

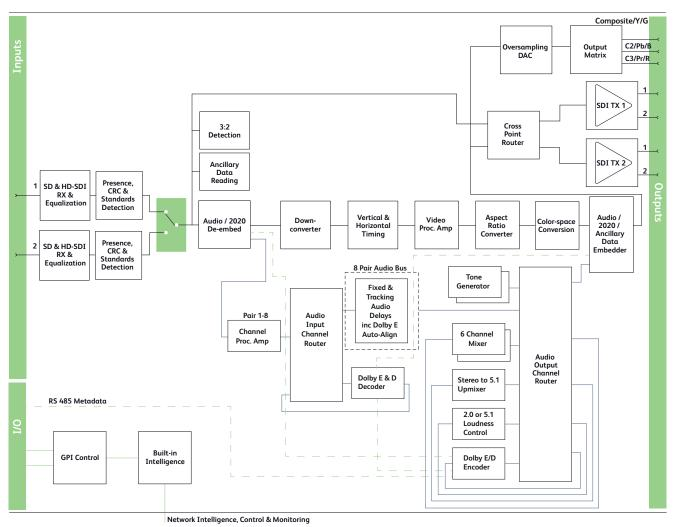
IQOPTA-LOUDB2 Software option to add second channel of Linear Accoustic AeroMax 2.0 loudness processing

IQOPTA-UPMIX Software option to add Linear Acoustic UPMAX stereo to 5.1 upmixing

IQOPTA-CC Software option to add color correction

For more details on enclosure types please refer to Frames & Hardware section.

3G/HD/SD-SDI Down Converter with Analog Monitoring Outputs



Block Diagram for IQDNC0153-2A3

Technical Specification

Inputs & Outputs Video Signal Inputs	
SDI Inputs	2x
Input Cable Length	Up to 80m Belden 1694A @ 3 Gbit/s Up to 180m Belden 1694A @ 1.5 Gbit/s >350m Belden 1694A @ 270 Mbit/s
Video Signal Outputs	
SDI Outputs	x 4
Analog Outputs	x 3 composite outputs, x 1 YC,
	x 1 component output, YPbPr or GBR
Control Interface GPI	2 x Closing contact I/O interface (ST)
Controls Video Delay	
Video H-Delay	0 – 1 Line in pixel clock steps
Video V-Delay	0 – 1 Frame in 1 line steps

M	ap o	finput	Output										
		tput	25		50		29.97		59.94				
S	tand	lards	576i	1080i	720P	1080P	480i	1080i	720P	1080P			
	25	576i	>	×	×	×	×	×	×	×			
	2	1080i	>	•	×	×	×	×	×	×			
	8	720P	>	×	~	X	×	×	×	×			
Indut	5	1080P	>	×	×	<	×	×	×	×			
Ē	29.97	480i	×	×	×	×	V	×	×	×			
	29	1080i	×	×	×	×	•	•	×	×			
	94	720P	×	×	×	×	•	×	•	×			
	58	1080P	×	×	×	×	•	×	×	•			

Format Conversion I/O Grid

3G/HD/SD-SDI Down Converter with Analog Monitoring Outputs

Technical Specification cont...

Video Delay Frames 0-26 frames @ 1080 59p 0-21 frames @ 1080 50p

0-26 frames @ 1080 29i 0-21 frames @ 1080 25i 0-54 frames @ 720 59p 0-44 frames @ 720 50p 0 - 147 frames @ 525 29i

0 - 122 frames @ 625 25i Dolby E auto line select Std, user select

Dolby E auto align On/Off

Video Controls

Input Select Input 1, Input 2

Input Backup Enable On/Off

Priority None, Master (input 1), Backup (input 2)

Change-over Parameters Carrier Loss, Standard mismatch, CRC and ANC

Error, Embedded audio loss

Change-over Time Delay 0s to 10s Reversion Delay 0 to 100s

Down Conversion

1080p, 1080i, 720p, SD

Default Video Output Type

Pattern, Freeze, Black

Pattern Select 100% Color Bars, 75% Color Bars, SMPTE Bars,

Tartan Bars, Black, Pluge, Ramp, H Sweep, Pulse

& Bar. Multi-burst

Output Routing Processed, Reclocked Bypass

Analog Output Select Composite, YC, YPbPr, GBR

Analog Output Standard SMPTE, Betacam

NTSC Pedestal On/Off

Output Mode Input, Black, Freeze, Pattern Colorimetry Auto, None, Rec601, BT709 H Enhance Frequency Off, Low, Medium, High

H Enhance Presets Low, Medium, High, Super, Custom

R/G/B 0-255 in steps of 1 Borders Border Adjust Left, Right, Top, Bottom **RGB** Legalizer 700 mV, 721 mV, 735 mV, 746 mV Black Level ±200 mV in steps of 1 mV

Hue Adjust ±180° in steps of 1° Master Video Gain +6 to -120 dB +6 to -120 dB Y-Gain Cb/Cr Gain +6 to -120 dB Caption Enable On/Off 16 characters **Edit Caption** X-Y Size & Position Caption Adjust

Closed Captions CC608-708 (compatibility Metadata support

bytes), WST-OP47, VITC-ATC

Aspect Ratio Conversion

Signalling type WSS (ETSI or AFD), VI (SMPTE or AFD), SMPTE 2016

Select from 9 standard preset conversions:

Full Frame Box 16:9 top > 16:9 4:3 box 14:9 top > 16:9 Box 16:9 > 16:9 Box 4:3 > 4:34:3 > box 16:9 16:9 > box 4:3 4:3 box 14:9 > 16:9

16:9 box 14:9 > 4:3 32 User configurable ARC display memories **Display Memories**

60% to 150% in 0.1% steps. Size Aspect 60% to 200% in 0.1% steps Pan / Tilt ±75% in 0.1% steps Input crop Left / Right / Top / Bottom **Audio Controls**

Audio In - Embedded

Audio In-Disembed Pairs 1-8 Channel 1 – 16 Mute On/Off Channel 1 – 16 Polarity Inv On/Off

Channel 1 - 16 Gain +12 dB to -80 dB in 0.1 dB steps

Pair 1 – 8 Stereo Link channel pairs

Audio Out - Embedded

Group 1 -4 Enable On/Off Audio Out-embed Pairs 1-8 Channel 1 - 16 Mute On/Off

+12 dB to -80 dB in 0.1 dB steps Channel 1 – 16 Gain

Pair 1 – 8 Stereo Link channel pairs

Audio Out - Analog

Channel 1 – 4 Mute On/Off

Channel 1 - 4 Gain +12 dB to -80 dB in 0.1 dB steps

Analog 1 – 2 Stereo Link Channel Pairs

Audio Routing

Input routing Bus 1-8 Disembed 1-8, Dolby Decoder 1-5*

Output routing embed 1-8

Bus 1-8, Mixers 1-4, Downmixer 1-2, silence, Tones 1-8, Upmix*/Loudness*, Dolby Encoder

Output routing Analog 1-2

Bus 1-8, Mixers 1-4, Downmixer 1-2, silence, Tones 1-8, Upmix*/Loudness*, Dolby Encoder

* indicates optional feature

Audio Setup Controls - Bus 1-8

Delay Add-In Bulk, RollTrack, current video

On/Off

Bulk Manual Delay -520ms to +2s in 0.17ms steps

Coarse Manual Pair Delay

±1.995s in 1ms steps

Fine Manual Delay ±5ms in 0.02ms steps

Fast or smooth delay limit

5ms to 80ms

Silence Detect -2dBFS to -128dBFS in steps of 1dB Signal Overload Detect -1dBFS to -127dBFS in steps of 1dB

1 to 20 seconds in steps of 1 second Warning Timer Tone Frequency 1-8 100Hz to 16kHz in 100Hz steps

Analog Output Headroom

4dB to 24dB in 1dB steps

Analog Output Line Up Level

-20dBU to 20dBU in 1dB steps (with 4dB

Headroom setting)

Dolby Decoder

Decoder Source Disembed 1-8

Detection Mode Auto, dolby E, Dolby D, Mute

AES Channel Select Channel 1, 2

PCM Latency Single Frame, Minimum

Dolby D listening mode Full, EX, 3 Stereo, Phantom, Stereo, Mono

Dolby D Dynamic Range Line, RF, Bypass

Metadata Program

RS-485, SMPTE 2020 Input Metadata

IQDNC01

3G/HD/SD-SDI Down Converter with Analog Monitoring Outputs

Technical Specification cont...

Dolby Encoder

Encoder Source Bus 1-8, Upmix*/Loudness*, Silence

Metadata Source Prog 1-8, Internal

Internal Metadata control

Program Descriptor, Dialog Norm, Audio Production information, Extended BS11, BS12, Internal Config, Bitstream Mode, RF Mode, Line Mode, Surround Mode, Mix Level (Surround, Centre, LtRt, LoRo), Internal Config setting (e.g.

5.1+2

Mode Encode, Pass through
Bit Depth Dolby D - 32 bit, 16 bit
Dolby E - 20 bit, 16 bit

SRC Enable, Disable

Stream Number 0-6

Audio Mixers

Mixer Select 1-4, Downmix 1 -2
Source select Bus 1-8, Silence, Tones 1-8
Source Gain 12dB to -80dB in 0.1dB steps

Mixer 1-4 invert On/Off Mixer 1-4, Downmix 1-2 Mute

Downmix Configuration LoRo, 4 level selections

Other Controls

RS-485 Port

GPI input High/Low Select

Input 1-2, Black, Freeze, Pattern, User Memories

1-16, ARC Display Memories 1-32

GPI Level Invert High/Low

GPI Output Source Current input OK, Input 1-2 OK, Input 1-2 Selected,

Black, Freeze, Pattern, No User Memories Selected, User Memories 1-16, No ARC Display Memories Selected, ARC Display Memories 1-32 Output Dolby decoder, Output SMPTE 2020

Disembed, Input

SMPTE 2020 embedder Dolby decoder, RS-485 Port, SMPTE 2020

Disembed

User Memories Save/Recall/Rename

Memory Naming User configurable naming of Memories 1 – 16 Information Window Video Input Status, Audio Input Status, EDH/CRC

& ANC Status

EDH/CRC Reset Resets all EDH/CRC counts
RollTrack Index Allows up to 70 destinations

RollTrack Sources Unused, Video Delay, Audio Delay, Input Present

(1-2), Input Loss (1-2), Output Std, Input selected (1-2), Output Black, Freeze or Pattern on, Output Black, Freeze or Pattern off, Output Caption on, Output Caption off, Embedded Audio (Pairs 1-8) PCM, Embedded Audio (Pairs 1-8) Non-PCM, Embedded Audio (Pairs 1-8) Loss, Dolby Decoder Input Type, Encoder active/pass-through, Dolby

Metadata valid/missing

Factory Default Resets all module settings to factory specified

default values and clears memories
Resets all module settings to factory specified

Default Settings Resets all module settings to factory specifications and clear user memories

Restart Software reset of module Module Information Reports: Product Name

Software version, Serial number, Build number, KOS version, PCB version, Licensed Options

Input Names 19 Character editable name

Specifications

Electrical 3Gbit/s SDI, SMPTE 424M 1.5Gbit/s HD-SDI, SMPTE 292M 270 Mbit/s SDI, SMPTE 259M-C / DVB-ASI

Connector / Format BNC/75ohm panel jack on standard IQ

connector panel

 Return loss
 >-15dB (270Mbit/s, 1.5Gbit/s) >-10dB (3Gbit/s)

 Output Jitter
 SD-SDI 0.2 UI (10Hz) / 0.2 UI (1KHz), 3G/HD-SDI 1.0

UI (10Hz) / 0.2 UI (100KHz)

Video Standards 1125(1080)/50p, 1125(1080)/59p, 750(720)/50p,

750(720)/59p, 1125(1080)/25i, 1125(1080)/25p, 1125(1080)/25psf, 1125(1080)/29i, 625(576)/25i,

525(480)/29i

Embedded audio handling

HD - 24-bit synchronous 48 kHz to SMPTE 299M, SD - 20-bit synchronous 48 kHz to SMPTE 272M-A

Analog Audio Outputs

Output Level Adjustable +12 dBu to +24 dBu

Output Impedance ~25 Ohms

THD+N -97 dB at 18 dBu, typical at 1 kHz

Conversion 32-bit sampling @ 48kHz – 107 dB dynamic range

typical

Power Consumption

Module Power Consumption

28 W Max (A Frames) 25.5 PR (B Frames)

Note: Dolby option adds 2.5W (PR)

SDI Upconverter with Frame Synchronizer

The IQUPC30 provides multi-rate up conversion for SD-SDI digital video signals. Using high quality motion adaptive deinterlacing and flexible scaling technology the IQUPC30 is a broadcast quality conversion module able to handle applications such as upconversion for SD content repurposing on HD channels.

IQUPC30 includes a frame synchronizer, capable of referencing to a SD bi-level or HD tri-level reference and a variable aspect ratio converter with reading and writing of WSS, VI and 2016 AFD signalling. Audio handling includes audio channel routing, delay adjustment and level controls. Video metadata such as timecode, closed captions and teletext captions can also be passed through the module or processed according to the required output standard.

To allow the module to be further tailored to system requirements software options are available to provide noise reduction and side-bar keying, and versions are available with SFP cages enabling fiber conversion or additional electrical outputs on HD-BNCs.


Features

- High quality up conversion for SDI video inputs including conversion aperture control
- Frame synchronizer with HD Tri-sync / SD Bi-Level Reference Input and input loss detection
- Aspect ratio conversion including preset ARC maps relative to conversion modes, selectable pan, tilt, aspect, size, and output crop adjustments
- Aspect ratio control (signalling reading and writing) using ETSI WSS and AFD Video Index signaling (RP186, SMPTE 2016)
- Video proc. features include: gain, offset, hue, horizontal and vertical picture enhancement, and RGB gamut legalization
- Metadata support Closed caption passing or processing for CEA608/708 and OP42/OP47/WST captions, VITC or SMPTE12M timecode translation, and Ancillary data bridge for 7 blocks of ANC data passing
- In-built test pattern generator and 19 character scrolling caption generator
- Additional processing options including; noise reduction (adaptive spatial and recursive), side-bar keying and linear frame rate conversion
- Processing for 16 channels of embedded audio present on the incoming SDI stream with no disturbance during video synchronizer frame wraps or drops
- Audio proc. features including: channel routing, gain, invert, delay and tone generator
- Non-PCM processing features pair level routing and delay compensation. Dolby-E data is passed with a delay to match the video and with co-timed audio frame drop or repeat
- Dolby E support Detection of PCM/non-PCM audio to SMPTE 337/338M, pair routing and Dolby E header re-alignment
- Integrated Fiber I/O support via SFP module
- 16 x user memories and 2 GPI/O ports
- RollCall control and monitoring compatible with standard logging and reporting features
- RollTrack triggers available for detected module states including: Input loss and reference loss

Why should you choose this module?

- High quality video conversion and frame synchronization allows fully flexible multi-format working and provides a future proof migration path as digital workflows evolve
- Comprehensive audio processing functions allow complete control over embedded audio signals for applications where channel routing, gain control or delay is required
- Full RollCall and SNMP compatibility allows easy integration with SAM or third party network management systems providing an all-inclusive monitoring and control solution

Inputs & Outputs - IQH3B enclosures



IQUPC3001-183



IQUPC3003-1B3

Inputs & Outputs - IQH3A/1A/3B enclosures



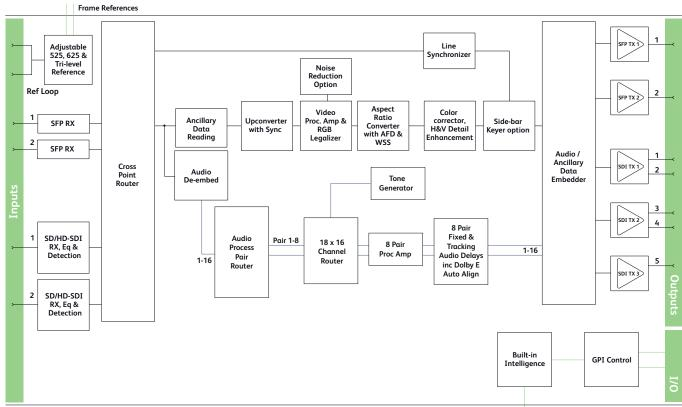
|QUPC3000-1A3, |QUPC3000-1B3



QUPC3002-1A3, IQUPC3002-1B3

For more details on enclosure types please refer to datasheet IQH3B.

SDI Upconverter with Frame Synchronizer



Note: Number of inputs and outputs depends on SFP and rear panel type

Network Intelligence, Control & Monitoring

Technical Specification

Inputs & Outputs

Video Signal Inputs

SDI Inputs 2x

Input Cable Length Up to 80m Belden 1694A @ 3 Gbit/s

Up to 120m Belden 1694A @ 1.5 Gbit/s

100m typical (with output set to 1080p rates),

Belden 1694A @ 270 Mbit/s

Input Standard (auto detect)

625(576)/25i, 525(480)/29i

Analog Reference 1 x Analog Reference with passive loop-through

Black (HD tri-level and SD bi-level) and Black

Burst (SD bi-level) SD bi-level – RS170A

HD Tri-level – SMPTE 240M, 274M

Fiber Signal Input

Inputs Up to 2

Optical 270 Mbit/s SD-SDI Connector / Format LC singlemode Standard SMPTE 297-2006

Ма	ap o	f input				Out	put			
t	0 0	ıtput	2	25	5	50		.97	59.94	
s	tanc	lards	576i	1080i	720P	1080P	480i	1080i	720P	1080P
	25	576i	>	>	>	✓	×	×	×	×
	2	1080i	×	×	×	×	×	×	×	×
	20	720P	×	×	×	×	×	×	×	×
Input		1080P	X	×	×	×	X	×	×	X
Ē	29.97	480i	×	×	×	×	>	~	>	~
	59	1080i	×	×	×	×	×	×	×	×
	.94	720P	×	×	×	×	×	×	X	X
	59.94	1080P	×	×	×	X	×	×	×	X

Format Conversion I/O Grid

Block Diagram for IQUPC30 Range

SDI Upconverter with Frame Synchronizer

Technical Specification cont...

Video Signal Outputs

SDI Outputs up to 5

Output standard 625(576)/25i, 525(480)/29i 720 50/59p, 1080 50/59i

1080 50/59p level A/B

Fiber Signal Output

 $3\,\mbox{GBit/s}$ HD-SDI, 1.485 Gbit/s HD-SDI or 270 Mbit/s Optical

SD-SDI

Connector / Format LC singlemode Conforms to SMPTE 297-2006 Outputs Up to 2

> *Note: Optical I/O and control dependant on type of SFP module fitted

Control Interface

2x Closing contact I/O interface (ST) (rear panel

dependant)

Conversion Functions

Modes Up conversion

Aspect ratio conversion synchronization Conversion processing

Still process: Detects still images and applies an aperture with full (progressive) vertical

frequency response

Enhanced still: Adds field motion detection to still process. Prevents artifacts on moving

repetitive patterns

Aspect ratio conversion AFD (SMPTE 2016), VI (RP186), WSS (L23)

(manual or auto)

SD input format Normal 4:3, Anamorphic 16:9, Letterbox 14:9,

Letterbox 16:9

SD output format Normal 4:3, Anamorphic 16:9, Letterbox 14:9,

Letterbox 16:9

Metadata Closed caption CE608 <> CE708

Timecode conversions

Teletext subtitles WST/RDD8 conversion

Audio Functions

Embedded audio 16-channel embedded audio processing

> PCM audio processing includes channel level gain and delay compensation, as well as channel level routing with L/R swap and phase

Non-PCM processing features pair level routing and delay compensation. Dolby E data is passed with a delay to match the video and with co-timed audio frame drop or repeat

Embedded audio Enable/Blank

Embedded Audio Routing

Processed pair 1-8 Disembed 1-8

Output Channels 1-16 Processed pair 1-8, Tone, Silence

Processed Audio Control

Invert Phase Channels 1-16

Pair 1 to 8 Gain L/R +18 dB to -18 dB in 0.1 dB steps Pair 1-8 Manual Delay -40 to +200 ms in 1 ms steps Global Manual Delay -40 to +200 ms in 1 ms steps

Dolby-E Dolby-E Auto

Alignment +/- 10 line offset in 1 line steps Tone

Frequency 100Hz to 10kHz in 100Hz steps

Processing Functions

Ancillary Data Pass/Strip Freeze On/Off Legalizer On/Off

Genlock Reference lock, Input lock (same format),

Free run

Memories 16 user memories Pattern Off, Black, Ramp, Bars Caption On/Off, Scrolling Edit Caption 19 characters available

Proc amp

Black Level: +100 to -100 mV (0) in 0.8 mV steps Contrast: -6 dB to +6 dB (0) in 0.2 dB steps -6 dB to +6 dB (0) in 0.2 dB steps Saturation: Y Gamma: 0.4 to 1.7 (1) in 0.1 steps YC Offset:

-20 to 20 (0) in 2 Luma pixel steps Note: Defaults shown in brackets

Enhancement

Nonlinear Enhancer Frequency Band Selection: Low, Med, High

Four preset enhancement modes: Low, Med,

High, Super

Manual enhancement mode with H Gain and

H Noise rejection levels

Conversion Aperture

Vertical Frequency Band Selection: Low, Med, High

Five vertical preset enhancement levels: Soft 2,

Soft 1, Normal, Sharp 1, Sharp 2

Horizontal Five horizontal preset sharpness levels: Low 2,

Low 1, Normal, High 1, High 2

Five horizontal preset detail levels: Soft 2, Soft 1,

Normal, Sharp 1, Sharp 2

Other Controls **GPI input Low/High Select**

Laser Wavelength

RollTrack Sources

Black, Freeze, Pattern, User Memories 1-16

GPI Output Source Black, Freeze, Pattern 16 x Save, Recall, Rename User Memories Memory Naming User configurable naming of

memories 1 – 16

Up to 50 RollTrack destinations RollTrack Index Optical Logging* Tx Laser Bias High Warning Tx Power Low Warning

Tx Power High Warning Input 1 (2) Rx Power High Warning

Input 1 (2) Rx Power Low Warning Input 1 (2) Rx Power Measurement

Unused, Input Present (1&2, Fiber 1 & 2), Input Loss (1&2, Fiber 1 & 2), Reference OK & Loss

Information Window Video Input Status, Reference Status Factory Default

Resets all module settings to

factory specified default values and clears

memories Resets all module settings to

Default Settings factory specified defaults but does not clear

memories

Module Information Reports following module information:

Software version, Serial number, Rear Panel ID,

Frame Slot

SDI Upconverter with Frame Synchronizer

Technical Specification cont...

Specifications

Electrical 3Gbit/s SDI, SMPTE 424M 1.5Gbit/s HD-SDI, SMPTE

292M 270 Mbit/s SDI, SMPTE 259M-C

Connector / Format BNC/75ohm panel jack on standard IQ

connector panel

>-15dB (270Mbit/s, 1.5Gbit/s) >-10dB (3Gbit/s) Return loss Output Jitter SD-SDI 0.2 UI (10Hz) / 0.2 UI (1KHz), 3G/HD-SDI 1.0

UI (10Hz) / 0.2 UI (100KHz)

Reference Source External - HD Tri-Level / SD Bi-level / Input Video

syncs

Flectrical Black (HD tri-level and SD bi-level) and Black Burst

(SD bi-level)

SD bi-level - RS170A

HD Tr-level - SMPTE 240M and 274M Connector / Format

BNC/75 ohm panel jack on standard IQ

connector panel

Embedded audio handling

SD - 20-bit synchronous 48 kHz to SMPTE 272M-A

HD - 24-bit synchronous 48 kHz to SMPTE 299M,

Optical 1310 nm Tx

Wavelength 1310 nm Spectral width (FWHM) >1.5 nm (typ)

Output power 0 to -5 dBm typical (-2 dBm typical)

Extinction ratio >7.5:1 (typ)

Optical Rx

Input wavelength range Min. 1260 nm, Max. 1620 nm

Optical power input

> -0 dBm. < -20 dBmrange Link distance Up to 30 Km

Power Consumption

Module Power Consumption with Fiber

13W (A frames) 13PR (B frames)

Ordering Information

Order codes for IQH3B enclosures

IQUPC3000-1B3

Upconverter . 2 SDI inputs, external reference loop & enclosure reference inputs, 4 SDI outputs

IQUPC3001-1B3

Upconverter . 2 SDI inputs, 5 SDI outputs, 2 GPI/Os, reference inputs from enclosure

IQUPC3002-1B3

Upconverter . 2 SDI inputs, external reference input & enclosure reference inputs, 3 SDI outputs, single SFP cage

IQUPC3003-1B3

Upconverter. 2 SDI inputs, 4 SDI outputs, single SFP cage, reference inputs from enclosure

Order codes for IQH3A/1A enclosures

IQUPC3000-1A3

Upconverter . 2 SDI inputs, reference loop, 4 SDI outputs

IQUPC3002-1A3

Upconverter . 2 SDI inputs, reference input, 3 SDI outputs, single SFP cage

For more details on enclosure types please refer to datasheet IQH3B

Software Options

IQOPTM-NR - Software option to add noise reduction

IQOPTM-SBK - Software option to add side-bar keying

IQOPTM-UDC - Software option for upgrade to up, down and cross conversion

IQOPTM-LC - Software option to upgrade with Linear frame rate conversion

SFP options

FC1-13T1 - Single 1310nm fiber Tx

FC1-13T2 - Dual 1310nm fiber Tx

FC1-15T1 - Single 1550nm fiber Tx

FC1-15T2 - Dual 1550nm fiber Tx

FC1-R1 - Single fiber Rx

FC1-R2 - Dual fiber Rx

FC1-13TR - Fiber transceiver 1310nmTx/Rx

FC1-HDBT2 - HD-BNC Dual Tx

FC1-HDBR2 - HD-BNC Dual Rx

Fiber CWDM Tx - Wavelengths available on request

Note: SFP type must be ordered in addition to the module.

HD/SD-SDI Up Converter with Synchronizer

The IQUPC00 provides same frame rate up conversion for digital video signals from SD to HD, or 3Gbps. Using high quality motion adaptive de-interlacing and flexible scaling technology the IQUPC00 is a broadcast quality conversion module combining a large amount video and audio processing features to provide a highly integrated space efficient package.

IQUPC00 includes a frame synchronizer, capable of referencing to a SD bi-level or HD tri-level reference and a variable aspect ratio converter with reading and writing of WSS, VI and 2016 AFD signalling. Audio is also comprehensively handled with audio channel routing, delay adjustment and level controls. Video metadata such as timecode, SMPTE2020 Dolby, closed captions and teletext captions can also be passed through the module or processed according to the required output standard.

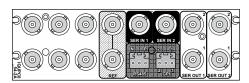
To allow the module to be further tailored to system requirements a series of hardware and software options is available to provide color correction for video, and advanced audio processing features such as Dolby E/D encoding or decoding, stereo to 5.1 upmixing and loudness processing using industry recognised technology from Linear Acoustic.

- · High quality up conversion for SDI video inputs
- Dual SDI inputs with auto switching on pre-defined input errors
- Frame synchronizer with HD Tri-sync / SD Bi-Level Reference Input, input loss detection and video delay up to 21 frames at 1080, 44 frames at 720 and 122 frames at 625
- Aspect ratio conversion including 9 preset ARC maps, up to 22 ARC memories, selectable border color and pan, tilt, size, and input crop adiustments
- Aspect ratio control (signalling reading and writing) using ETSI WSS and AFD Video Index signaling (RP186, SMPTE 2016)
- Video proc. features include: gain, offset, hue, horizontal picture enhancement, RGB gamut legalization and noise reduction
- Metadata support Closed caption passing or processing for CEA608/708 and OP42/OP47/WST captions, and VITC or RP188 timecode translation
- In-built test pattern generator and 2 x 16 character caption generator
- Processed and reclocked signal paths allow the selected SDI input to be converted or passed through at the same format
- Processing for 16 channels of embedded audio present on the incoming SDI stream with no disturbance during video synchronizer frame wraps or drops
- Audio proc. features including: channel routing, gain, invert, fixed and tracking delays, mixing, synchronizer wrap/drop processing and eight internal tone generators
- Dolby E support Optional Dolby E/D decoding or encoding with both RS485 and SMPTE2020 metadata support, plus detection of PCM/non-PCM audio to SMPTE 337/338M, pair routing and Dolby E header alignment
- Advanced audio processing options from Linear Acoustic for stereo upmixing to 5.1 surround sound and loudness level measurement and control
- 16 x user memories and 2 GPI/O ports
- RollCall control and monitoring compatible with standard logging and reporting features
- RollTrack triggers available for detected module states including: PCM/non-PCM audio, input loss/freeze and reference loss

Why should you choose this module?

- High quality video conversion and frame synchronization allows fully flexible multi-format working and provides a future proof migration path as digital workflows evolve
- Comprehensive audio processing functions allow complete control over embedded audio signals for applications where channel routing or mixing is required
- Full RollCall and SNMP compatibility allows easy integration with SAM or third party network management systems providing an allinclusive monitoring and control solution

Order codes



IQUPC0054-2A3, IQUPC0054-2B3

Up converter with frame synchronizer. 2 SDI inputs, reference loop, 4 selectable main or bypassed SDI outputs, 2 GPI/Os

Hardware and Software Options

IQOPTA-DBD Hardware option to add a single Dolby E/D decoder

IQOPTA-DBE-D Hardware option to add a single Dolby D encoder

IQOPTA-DBE-E Hardware option to add a single Dolby E encoder

IQOPTA-LOUD51 Software option to add Linear Accoustic AeroMax 5.1 loudness processing

IQOPTA-LOUDA2 Software option to add first channel of Linear Accoustic AeroMax 2.0 loudness processing

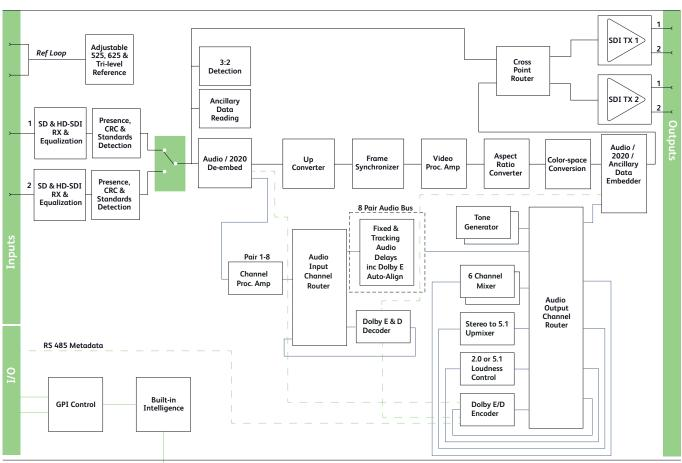
IQOPTA-LOUDB2 Software option to add second channel of Linear Accoustic AeroMax 2.0 loudness processing

IQOPTA-UPMIX Software option to add Linear Acoustic UPMAX stereo to 5.1 upmixing

IQOPTA-CC Software option to add color correction

For more details on enclosure types please refer to Frames & Hardware section.

HD/SD-SDI Up Converter with Synchronizer



→ Block Diagram for IQUPC0054-2A3

Network Intelligence, Control & Monitoring

Technical Specification

Inputs & Outputs

Video Signal Inputs SDI Inputs

Input Cable Length

Up to 80m Belden 1694A @ 3 Gbit/s >350m Belden 1694A @ 270 Mbit/s

Up to 180m Belden 1694A @ 1.5 Gbit/s

Analog Reference

1 x Analog Reference with passive loop-through

Black (HD tri-level and SD bi-level) and Black

Burst (SD bi-level) SD bi-level - RS170A

HD Tri-level – SMPTE 240M, 274M and 296M

Video Signal Outputs

SDI Outputs

Control Interface

2 x Closing contact I/O interface (ST) GPI

Controls

Genlock & Video Delay

Free-run, Lock to Reference, Lock to input Genlock Mode

Genlock H-Phase ± 1 H in pixel clock steps Genlock V-Phase ±1 Fin 1 line steps

Video H-Delay 0-1 Line in pixel clock steps Video V-Delay 0-1 Frame in 1 line steps

1	Map of input					Out				
	to ou	ıtput	2	5	5	iO	29	.97	59.94	
L	stand	dards	576i	1080i	720P	1080P	480i	1080i	720P	1080P
	55	576i	>	>	>	•	×	×	×	×
	2	1080i	×	•	×	×	×	×	×	×
	 S	720P	×	×	•	×	×	×	×	×
ting!		1080P	×	×	×	•	×	×	×	×
-	26	480i	×	×	×	×	•	•	>	•
	29	1080i	×	×	×	×	×	•	×	×
	94	720P	×	×	×	×	×	×	>	×
	86	1080P	×	×	×	×	×	×	×	•

Format Conversion I/O Grid

HD/SD-SDI Up Converter with Synchronizer

Technical Specification cont...

Video Delay Frames 0-26 frames @ 1080 59p

> 0-21 frames @ 1080 50p 0-26 frames @ 1080 29i 0-21 frames @ 1080 25i 0-54 frames @ 720 59p 0-44 frames @ 720 50p 0 - 147 frames @ 525 29i

0 - 122 frames @ 625 25i

Std, user select Dolby E auto line select Dolby E auto align On/Off

Video Controls

Input Select Input 1, Input 2

Input Backup Enable On/Off

Priority None, Master (input 1), Backup (input 2)

Change-over Parameters Carrier Loss, Standard mismatch, CRC and ANC

Error, Embedded audio loss

Change-over Time Delay 0s to 10s Reversion Delay 0 to 100s

Conversion 1080p, 1080i, 720p, SD

Default Video Output Type

Pattern, Freeze, Black

Pattern Select 100% Color Bars, 75% Color Bars, SMPTE Bars,

Tartan Bars, Black, Pluge, Ramp, H Sweep, Pulse

& Bar, Multi-burst

Output Routing Processed Reclocked Bypass Output Mode Input, Black, Freeze, Pattern Colorimetry Auto, None, Rec601, BT709 H Enhance Frequency Off, Low, Medium, High

H Enhance Presets Low, Medium, High, Super, Custom

R/G/B 0-255 in steps of 1 **Borders** Border Adjust Left, Right, Top, Bottom **RGB** Legalizer 700 mV, 721 mV, 735 mV, 746 mV

Black Level ±200 mV in steps of 1 mV ±180° in steps of 1° **Hue Adjust** Master Video Gain +6 to -120 dB Y-Gain +6 to -120 dB Cb/Cr Gain +6 to -120 dB Caption Enable On/Off Edit Caption 16 characters Caption Adjust X-Y Size & Position

Metadata support Closed Captions CC608-708 (compatibility

bytes), WST-OP47, VITC-ATC

Aspect Ratio Conversion

WSS (ETSI or AFD), VI (SMPTE or AFD), SMPTE 2016 Signalling type

Select from 9 standard preset conversions:

Full Frame

Box 16:9 top > 16:9 4:3 box 14:9 top > 16:9 Box 16:9 > 16:9 Box 4:3 > 4:3 4:3 > box 16:9

16:9 > box 4:34:3 box 14:9 > 16:9 16:9 box 14:9 > 4:3

Display Memories 32 User configurable ARC display memories

60% to 150% in 0.1% steps. Size Aspect 60% to 200% in 0.1% steps. Pan / Tilt ±75% in 0.1% steps Input crop Left / Right / Top / Bottom **Audio Controls** Audio In - Embedded

Audio In-Disembed Pairs 1-8 Channel 1 – 16 Mute On/Off Channel 1 – 16 Polarity Inv

On/Off

Channel 1 - 16 Gain +12 dB to -80 dB in 0.1 dB steps

Link channel pairs Pair 1 – 8 Stereo

Audio Out - Embedded

Group 1 -4 Enable On/Off Audio Out-embed Pairs 1-8 Channel 1 – 16 Mute On/Off

Channel 1 - 16 Gain +12 dB to -80 dB in 0.1 dB steps

Pair 1 - 8 Stereo Link channel pairs

Audio Routing

Input routing Bus 1-8 Disembed 1-8, Dolby Decoder 1-5*

Output routing embed 1-8

Bus 1-8, Mixers 1-4, Downmixer 1-2, silence, Tones 1-8, Upmix*/Loudness*, Dolby Encoder

* indicates optional feature

Audio Setup Controls - Bus 1-8

Delay Add-In Bulk, RollTrack, current video

On/Off

Bulk Manual Delay -520ms to +2s in 0.17ms steps

Coarse Manual Pair Delay

±1.995s in 1ms steps

±5ms in 0.02ms steps Fine Manual Delay

Fast or smooth delay limit

5ms to 80ms

Silence Detect -2dBFS to -128dBFS in steps of 1dB Signal Overload Detect -1dBFS to -127dBFS in steps of 1dB Warning Timer 1 to 20 seconds in steps of 1 second

Tone Frequency 1-8 100Hz to 16kHz in 100Hz steps

Dolby Decoder

Decoder Source Disembed 1-8

Detection Mode Auto, dolby E, Dolby D, Mute

AES Channel Select Channel 1, 2

PCM Latency Single Frame, Minimum

Dolby D listening mode Full, EX, 3 Stereo, Phantom, Stereo, Mono

Dolby D Dynamic RangeLine, RF, Bypass

Metadata Program 1, 2

Input Metadata RS-485, SMPTE 2020

Dolby Encoder

SRC

Encoder Source Bus 1-8, Upmix*/Loudness*, Silence

Metadata Source Prog 1-8 Internal

Internal Metadata control

Program Descriptor, Dialog Norm, Audio Production information, Extended BSI1, BSI2, Internal Config, Bitstream Mode, RF Mode, Line Mode, Surround Mode, Mix Level (Surround) Centre, LtRt, LoRo), Internal Config setting (e.g.

Mode Encode, Pass through Bit Depth Dolby D - 32 bit, 16 bit Dolby E - 20 bit, 16 bit

Enable, Disable

Stream Number

HD/SD-SDI Up Converter with Synchronizer

Technical Specification cont...

Audio Mixers

Mixer Select 1-4, Downmix 1-2
Source select Bus 1-8, Silence, Tones 1-8
Source Gain 12dB to -80dB in 0.1dB steps

Mixer 1-4 invert On/Off Mixer 1-4, Downmix 1-2 Mute On/Off

Downmix Configuration LoRo, 4 level selections

Other Controls

GPI input High/Low Select

Input 1-2, Black, Freeze, Pattern, User Memories

1-16, ARC Display Memories 1-32

GPI Level Invert High/Low

GPI Output Source Current input OK, Input 1-2 OK, Input 1-2

Selected, Black, Freeze, Pattern, No User Memories Selected, User Memories 1-16, No ARC Display Memories Selected, ARC Display

Memories 1-32

RS-485 Port Output Dolby decoder, Output SMPTE 2020

Disembed, Input

SMPTE 2020 embedder Dolby decoder, RS-485 Port, SMPTE 2020

Disembed

User Memories Save/Recall/Rename

Memory Naming User configurable naming of Memories 1 – 16 Information Window Video Input Status, Audio Input Status, EDH/CRC

& ANC Status

EDH/CRC Reset Resets all EDH/CRC counts RollTrack Index Allows up to 70 destinations

RollTrack Sources Unused, Video Delay, Audio Delay, Input

Present (1-2), Input Loss (1-2), Output Std, Input selected (1-2), Output Black, Freeze or Pattern on, Output Black, Freeze or Pattern off, Output Caption on, Output Caption off, Embedded Audio (Pairs 1-8) PCM, Embedded Audio (Pairs 1-8) Non-PCM, Embedded Audio (Pairs 1-8) Loss, Reference OK & Loss, Dolby Decoder Input Type, Encoder active/pass-through, Dolby

Metadata valid/missing

Factory Default Resets all module settings to factory specified

default values and clears memories Resets all module settings to factory specified

Default Settings Resets all module settings to factory specified defaults but does not clear user memories

Restart Software reset of module

Module Information Reports: Product Name

Software version, Serial number, Build number,

KOS version, PCB version, Licensed Options

Input Names 19 Character editable name

Specifications

Electrical 3Gbit/s SDI, SMPTE 424M 1.5Gbit/s HD-SDI, SMPTE

292M 270 Mbit/s SDI, SMPTE 259M-C / DVB-ASI

Connector / Format BNC/75ohm panel jack on standard IQ

connector panel

 Return loss
 >-15dB (270Mbit/s, 1.5Gbit/s) >-10dB (3Gbit/s)

 Output Jitter
 SD-SDI 0.2 UI (10Hz) / 0.2 UI (1KHz), 3G/HD-SDI 1.0

UI (10Hz) / 0.2 UI (100KHz)

Reference Source External – HD Tri-Level / SD Bi-level / Input Video

yncs

Electrical Black (HD tri-level and SD bi-level) and Black

Burst (SD bi-level) SD bi-level – RS170A

HD Tr-level – SMPTE 240M, 274M and 296M

Connector / Format BNC/75 ohm panel jack on standard IQ

connector panel

Analog Reference Return Loss

SD bi-level > 40 dB to $5.5\,\mathrm{MHz}$, HD tri-level > $35\,\mathrm{mHz}$

dB to 30 MHz

Video Standards 1125(1080)/50p, 1125(1080)/59p, 750(720)/50p,

750(720)/59p, 1125(1080)/25i, 1125(1080)/25p, 1125(1080)/25psf, 1125(1080)/29i, 625(576)/25i,

525(480)/29i

Embedded audio handling

HD - 24-bit synchronous 48 kHz to SMPTE 299M,

SD - 20-bit synchronous 48 kHz to SMPTE 272M-A

Power Consumption

Module Power Consumption

23.5 W Max (A Frames)

22 PR (B Frames)

Note: Dolby option adds 2.5W (PR)

Dual Channel SDI Upconverter with Frame Synchronizer

The IQUPC31 provides two channels of multi-rate up conversion for SD-SDI digital video signals. Using high quality motion adaptive de-interlacing and flexible scaling technology the IQUPC31 is a broadcast quality conversion module ideal for space constrained installations, or for applications requiring simultaneous HD snd SD output feeds.

IQUPC31 includes frame synchronizers, capable of referencing to a SD bi-level or HD tri-level reference and independent variable aspect ratio converters with frame accurate reading and writing of WSS, VI and 2016 AFD signalling. Audio handling includes audio channel routing, delay adjustment and level controls. Video metadata such as timecode, closed captions and teletext captions can also be passed through the module or processed according to the required output standard.

To allow the module to be further tailored to system requirements software options are available to provide noise reduction and side-bar keying, and versions are available with SFP cages enabling fiber conversion, or additional electrical outputs on HD-BNCs.

Features

- High quality up conversion for SDI video inputs including conversion aperture control
- Frame synchronizer with HD Tri-sync / SD Bi-Level Reference Input and input loss detection
- Aspect ratio conversion including preset ARC maps relative to conversion modes, selectable pan, tilt, aspect, size, and output crop adjustments
- Aspect ratio control (signalling reading and writing) using ETSI WSS and AFD Video Index signaling (RP186, SMPTE 2016)
- Video proc. features include: gain, offset, hue, horizontal and vertical picture enhancement, and RGB gamut legalization
- Metadata support Closed caption passing or processing for CEA608/708, and WST/OP42 and OP47 teletext captions, and VITC or SMPTE12M timecode translation
- In-built test pattern generator and 19 character scrolling caption generator
- Additional processing options including; noise reduction (adaptive spatial and recursive), side-bar keying and linear frame rate conversion
- Processing for 16 channels of embedded audio present on the incoming SDI stream with no disturbance during video synchronizer frame wraps or drops
- Audio proc. features including: channel routing, gain, invert, delay and tone generator
- Non-PCM processing features pair level routing and delay compensation. Dolby-E data is passed with a delay to match the video and with co-timed audio frame drop or repeat
- Dolby E support Detection of PCM/non-PCM audio to SMPTE 337/338M, pair routing and Dolby E header re-alignment
- Integrated Fiber I/O support via SFP module
- 16 x user memories and 2 GPI/O ports
- RollCall control and monitoring compatible with standard logging and reporting features
- RollTrack triggers available for detected module states including: Input loss/freeze and reference loss

Why should you choose this module?

- With it's ability to provide outputs of different formats at independent aspect ratios, coupled with high quality video conversion and metadata handling, IQUPC31 allows fully flexible multi-format working in a compact and cost effective package
- Comprehensive audio processing functions allow complete control over embedded audio signals for applications where channel routing, gain control or delay is required
- Full RollCall and SNMP compatibility allows easy integration with SAM or third party network management systems providing an all-inclusive monitoring and control solution

Inputs & Outputs - IQH3B enclosures



IQUPC3101-1B3



IQUPC3103-1B3



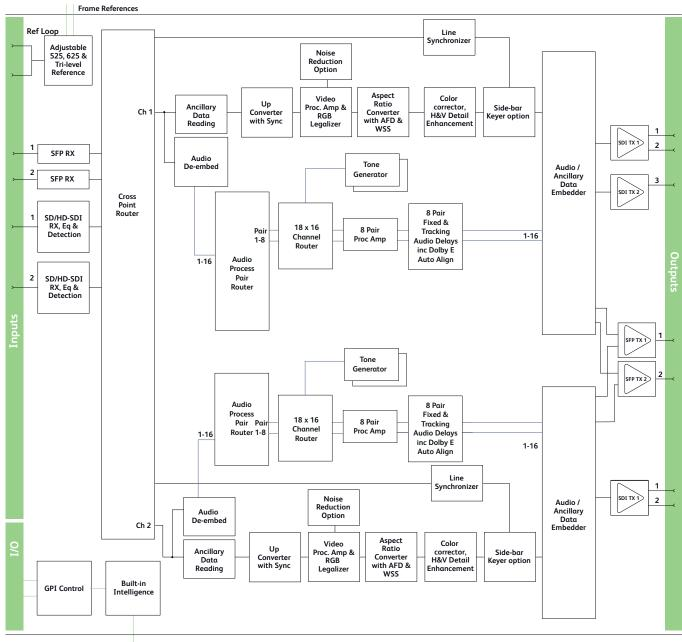
IQUPC3100-1B3



IQUPC3102-1B3

For more details on enclosure types please refer to datasheet IQH3B.

Dual Channel SDI Upconverter with Frame Synchronizer



Network Intelligence, Control & Monitoring

○ Block Diagram for IQUPC31 Range

Technical Specification

Inputs & Outputs

Video Signal Inputs

SDI Inputs 2

Input Cable Length Up to 80m Belden 1694A @ 3 Gbit/s

Up to 120m Belden 1694A @ 1.5 Gbit/s 100m typical (with output set to 1080p rates),

Belden 1694A @ 270 Mbit/s

Input Standard (auto detect)

625(576)/25i, 525(480)/29i

Analog Reference 1 x Analog Reference with passive loop-through

Black (HD tri-level and SD bi-level) and Black

Burst (SD bi-level) SD bi-level – RS170A

HD Tri-level - SMPTE 240M, 274M

Note: Number of inputs and outputs depends on SFP and rear panel type $% \left\{ 1,2,\ldots ,n\right\}$

	Ma	ар о	f input				Out	put			
	t	0 0	ıtput	2	25	Ę	50	29	.97	59	.94
L	S	tand	lards	576i	1080i	720P	1080P	480i	1080i	720P	1080P
		25	576i	>	~	>	~	×	×	×	×
			1080i	×	×	×	×	×	×	×	×
		20	720P	×	×	×	×	×	×	×	×
	Input		1080P	×	×	×	×	×	×	×	×
	Ξ	29.97	480i	×	×	×	×	>	>	>	~
			1080i	×	×	×	×	×	×	×	×
		59.94	720P	×	×	×	×	×	×	X	×
			1080P	×	×	×	×	×	×	×	×

Format Conversion I/O Grid

Dual Channel SDI Upconverter with Frame Synchronizer

Technical Specification cont...

Fiber Signal Input

Inputs Up to 2

Optical 270 Mbit/s SD-SDI Connector / Format LC singlemode Standard SMPTE 297-2006

Video Signal Outputs

SDI Outputs up to 5 (3 from Channel 1, 2 from Channel 2)

Output standard 625(576)/25i, 525(480)/29i 720 50/59p, 1080 50/59i

1080 50/59p level A/B

Fiber Signal Output

Optical 3 GBit/s HD-SDI, 1.485 Gbit/s HD-SDI or 270 Mbit/s

SD-SDI

Connector / Format LC singlemode
Conforms to SMPTE 297-2006
Outputs Up to 2

*Note: Optical I/O and control dependant on type

of SFP module fitted

Control Interface

GPI 2 x Closing contact I/O interface (ST) (rear panel

dependant)

Conversion Functions (per channel)

Modes Up conversion

Aspect ratio conversion synchronization

Conversion processing Still process: Detects still images and applies

an aperture with full (progressive) vertical

frequency response

Enhanced still: Adds field motion detection to still process. Prevents artifacts on moving

repetitive patterns AFD (SMPTE 2016), VI (RP186), WSS (L23)

Aspect ratio conversion

(manual or auto)

SD input format Normal 4:3, Anamorphic 16:9, Letterbox 14:9,

Letterbox 16:9

SD output format Normal 4:3, Anamorphic 16:9, Letterbox 14:9,

Letterbox 16:9

Metadata Closed caption CE608 <> CE708

Timecode conversions

Teletext subtitles WST/RDD8 conversion

Audio Functions (per channel)

Embedded audio 16-channel embedded audio processing

PCM audio processing includes channel level gain and delay compensation, as well as channel level routing with L/R swap and phase

invert feature

Non-PCM processing features pair level routing and delay compensation. Dolby E data is passed with a delay to match the video and with co-timed audio frame drop or repeat

Embedded audio Enable/Blank

Embedded Audio Routing

Processed pair 1-8 Disembed 1-8

Output Channels 1-16 Processed pair 1-8, Tone, Silence

Processed Audio Control

Invert Phase Channels 1-16

Pair 1 to 8 Gain L/R +18 dB to -18 dB in 0.1 dB steps
Pair 1-8 Manual Delay -40 to +200 ms in 1 ms steps
Global Manual Delay -40 to +200 ms in 1 ms steps

Dolby-EDolby-E Auto

Alignment +/- 10 line offset in 1 line steps

Tone

Frequency 100Hz to 10kHz in 100Hz steps

Processing Functions (per channel)
Ancillary Data Pass/Strip

Ancillary Data Pass/Stri Freeze On/Off Legalizer On/Off

Genlock Reference lock, Input lock (same format),

Free run

Pattern Off, Black, Ramp, Bars
Caption On/Off, Scrolling
Edit Caption 19 characters available

Proc amp

 Black Level:
 +100 to -100 mV (0) in 0.8 mV steps

 Contrast:
 -6 dB to +6 dB (0) in 0.2 dB steps

 Saturation:
 -6 dB to +6 dB (0) in 0.2 dB steps

 Y Gamma:
 0.4 to 1.7 (1) in 0.1 steps

YC Offset: -20 to 20 (0) in 2 Luma pixel steps

Note: Defaults shown in brackets

Enhancement

Nonlinear Enhancer Frequency Band Selection: Low, Med, High

Four preset enhancement modes: Low, Med,

High, Super

Manual enhancement mode with H Gain and

H Noise rejection levels

Conversion Aperture

Vertical Frequency Band Selection: Low, Med, High

Five vertical preset enhancement levels: Soft 2,

Soft 1, Normal, Sharp 1, Sharp 2

Horizontal Five horizontal preset sharpness levels: Low 2,

Low 1, Normal, High 1, High 2

Five horizontal preset detail levels: Soft 2, Soft 1,

Normal, Sharp 1, Sharp 2

Other Controls

GPI input Low/High Select

Black, Freeze, Pattern, User Memories 1-16
GPI Output Source Black, Freeze, Pattern

User Memories 16 x Save, Recall, Rename
Memory Naming User configurable naming of

memories 1 - 16

RollTrack Index
Optical Logging*
Up to 50 RollTrack destinations
Tx Laser Bias High Warning
Tx Power Low Warning

Laser Wavelength Input 1 (2) Rx Power High Warning

Input 1 (2) Rx Power Low Warning Input 1 (2) Rx Power Measurement

RollTrack Sources Unused, Input Present (1&2, Fiber 1 & 2), Input

Tx Power High Warning

Loss (1&2, Fiber 1 & 2), Reference OK & Loss Video Input Status, Reference Status

Information Window Video Input Status, Reference Statu

Factory Default Resets all module settings to

factory specified default values and clears

memories

Default Settings Resets all module settings to

factory specified defaults but does not clear

memories

Module Information Reports following module information:

Software version, Serial number, Rear Panel ID,

Frame Slot

Dual Channel SDI Upconverter with Frame Synchronizer

Technical Specification cont...

Specifications

Electrical 3Gbit/s SDI, SMPTE 424M 1.5Gbit/s HD-SDI, SMPTE

292M 270 Mbit/s SDI, SMPTE 259M-C

Connector / Format BNC/75ohm panel jack on standard IQ

connector panel

 Return loss
 >-15dB (270Mbit/s, 1.5Gbit/s) >-10dB (3Gbit/s)

 Output Jitter
 SD-SDI 0.2 UI (10Hz) / 0.2 UI (1KHz), 3G/HD-SDI 1.0

UI (10Hz) / 0.2 UI (100KHz)

Reference Source External – HD Tri-Level / SD Bi-level / Input Video

syncs

Electrical Black (HD tri-level and SD bi-level) and Black Burst

(SD bi-level)

SD bi-level - RS170A

HD Tr-level – SMPTE 240M and 274M
Connector / Format BNC/75 ohm panel jack on standard IQ

connector panel

Optical 1310 nm Tx

Wavelength 1310 nm Spectral width (FWHM) >1.5 nm (typ)

Output power 0 to -5 dBm typical (-2 dBm typical)

Extinction ratio >7.5:1 (typ)

Optical Rx

Input wavelength range Min. 1260 nm, Max. 1620 nm

Optical power input

range > -0 dBm, < -20 dBm Link distance Up to 30 Km

Embedded audio handling

HD - 24-bit synchronous 48 kHz to SMPTE 299M, SD - 20-bit synchronous 48 kHz to SMPTE 272M-A

Power Consumption

Module Power Consumption with Fiber

16PR (B frames)

Ordering Information

Order codes for IQH3B enclosures

IQUPC3100-1B3

Dual channel up converter. 2 SDI inputs, external reference loop & enclosure reference inputs, 4 SDI outputs

IQUPC3101-1B3

Dual channel up converter. 2 SDI inputs, 5 SDI outputs, 2 GPI/Os, reference inputs from enclosure

IQUPC3102-1B3

Dual channel up converter. 2 SDI inputs, external reference input & enclosure reference inputs, 3 SDI outputs, single SFP cage

IQUPC3103-1B3

Dual channel up converter. 2 SDI inputs, 4 SDI outputs, single SFP cage, reference inputs from enclosure

For more details on enclosure types please refer to datasheet IQH3B.

Software Options

IQOPTM-2NR - Software option to add noise reduction on both processing channels

IQOPTM-2SBK - Software option to add side-bar keying on both processing channels

IQOPTM-2UDC - Software option for upgrade to up, down and cross conversion for both processing channels

IQOPTM-LC - Software option to upgrade with Linear frame rate conversion

SFP options

FC1-13T1 - Single 1310nm fiber Tx

FC1-13T2 - Dual 1310nm fiber Tx

FC1-15T1 - Single 1550nm fiber Tx

FC1-15T2 - Dual 1550nm fiber Tx

FC1-R1 - Single fiber Rx

FC1-R2 - Dual fiber Rx

FC1-13TR - Fiber transceiver 1310nmTx/Rx

FC1-HDBT2 - HD-BNC Dual Tx

FC1-HDBR2 - HD-BNC Dual Rx

Fiber CWDM Tx - Wavelengths available on request

Note: SFP type must be ordered in addition to the module.

3G/HD/SD-SDI Up Converter with AES I/O

The IQUPC32 provides up conversion and AES embedding and de-embedding for HD/SD-SDI signals. Using high quality motion adaptive de-interlacing and flexible scaling technology the IQUPC32 is a broadcast quality conversion module able to handle a wide variety of common applications such as upconversion for SD content repurposing on HD channels.

IQUPC32 includes a frame synchronizer, capable of referencing to a SD bi-level or HD tri-level reference and a variable aspect ratio converter with reading and writing of WSS, VI and 2016 AFD signalling. Audio handling includes 8 user configurable AES inputs or outputs, audio channel routing, delay adjustment and level controls. Video metadata such as timecode, closed captions and teletext captions can also be passed through the module or processed according to the required output standard.

To allow the module to be further tailored to system requirements software options are available to provide noise reduction and side-bar keying, and versions are available with SFP cages enabling fiber conversion or additional electrical outputs on HD-BNCs.

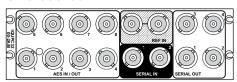
Features

- High quality up conversion for SDI video inputs including conversion aperture control
- Frame synchronizer with HD Tri-sync / SD Bi-Level Reference Input and input loss detection
- Aspect ratio conversion including preset ARC maps relative to conversion modes, selectable pan, tilt, aspect, size, and output crop adjustments
- Aspect ratio control (signalling reading and writing) using ETSI WSS and AFD Video Index signaling (RP186, SMPTE 2016)
- Video proc. features include: gain, offset, hue, horizontal and vertical picture enhancement, and RGB gamut legalization
- Metadata support Closed caption passing or processing for CEA608/708 and OP42/OP47/WST captions, VITC or SMPTE12M timecode translation, and Ancillary data bridge for 7 blocks of ANC data passing
- Additional processing options including; noise reduction (adaptive spatial and recursive), side-bar keying and linear frame rate conversion
- 8 AES audio I/O, balanced or unbalanced, available to/from any processed internal pair, and audio proc. features including: channel routing, gain, invert, delay and eight internal tone generators
- Processing for 16 channels of embedded audio present on the incoming SDI stream with no disturbance during video synchronizer frame wraps or drops
- Non-PCM processing features pair level routing and delay compensation. Dolby-E data is passed with a delay to match the video and with co-timed audio frame drop or repeat
- Dolby E support Detection of PCM/non-PCM audio to SMPTE 337/338M, pair routing and Dolby E header re-alignment
- In-built test pattern generator and 19 character scrolling caption generator
- Integrated Fiber I/O support via SFP module
- 16 x user memories and 2 GPI/O ports
- RollCall control and monitoring compatible with standard logging and reporting features
- RollTrack triggers available for detected module states including: Input loss and reference loss

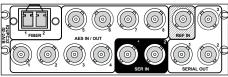
Why should you choose this module?

- High quality up conversion and frame synchronization allows multiformat working and provides integration with HD workflows
- Comprehensive audio I/O and processing allows complete control over audio signals for embedding and de-embedding, and where channel routing, gain control or delay is required
- Full RollCall and SNMP compatibility allows easy integration with SAM or third party network management systems providing an all-inclusive monitoring and control solution

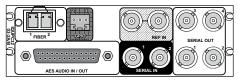
Inputs & Outputs - IQH3A/1A/3B enclosures



IQUPC3200-2A3, IQUPC3200-2B3



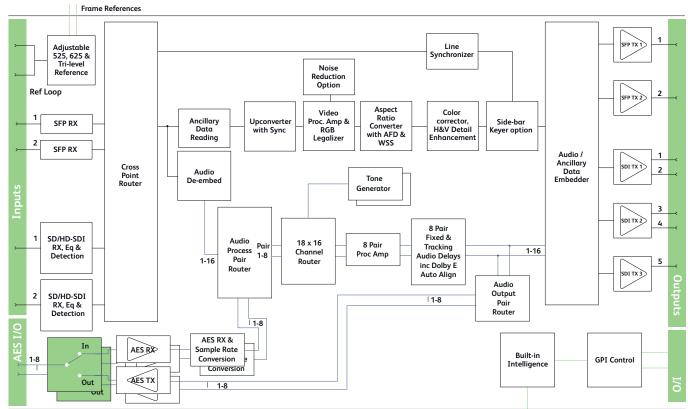
IQUPC3202-2A3. IQUPC3202-2B3



IQUPC3203-2A3, IQUPC3203-2B3

For more details on enclosure types please refer to datasheet IQH3B.

3G/HD/SD-SDI Up Converter with AES I/O



Note: Number of inputs and outputs depends on SFP and rear panel type

Block Diagram for IQUPC32 Range

Network Intelligence, Control & Monitoring

Technical Specification

Inputs & Outputs

Video Signal Inputs

SDI Inputs 2:

Input Cable Length Up to 80m Belden 1694A @ 3 Gbit/s

Up to 120m Belden 1694A @ 1.5 Gbit/s 100m typical (with output set to 1080p rates),

Belden 1694A @ 270 Mbit/s

Input Standard (auto detect)

625(576)/25i, 525(480)/29i 720 50/59p1080 50/59i 1080 50/59p level A/B 1080 25/29psf

Analog Reference

1 x Analog Reference with passive loop-through

Black (HD tri-level and SD bi-level) and Black

Burst (SD bi-level) SD bi-level – RS170A

HD Tri-level – SMPTE 240M, 274M

Fiber Signal Input

Inputs Up to 2

Optical 3 GBit/s HD-SDI, 1.485 GBit/s HD-SDI or 270 Mbit/s

SD-SDI

Connector / Format LC singlemode Standard SMPTE 297-2006

Video Signal Outputs

SDI Outputs up to 4

Output standard 625(576)/25i, 525(480)/29i 720 50/59p, 1080 50/59i 1080 50/59p level A/B

Fiber Signal Output

Optical 3 GBit/s HD-SDI, 1.485 Gbit/s HD-SDI or 270 Mbit/s

SD-SDI

Connector / Format LC singlemode
Conforms to SMPTE 297-2006
Outputs Up to 2

*Note: Optical I/O and control dependant on type of SFP module fitted

Ma	ар о	f input				Out	put			
t	0 0	ıtput	2	25	5	50		.97	59.94	
s	tanc	lards	576i	1080i	720P	1080P	480i	1080i	720P	1080P
	25	576i	>	>	>	✓	×	×	×	×
	2	1080i	×	×	×	×	×	×	×	×
	20	720P	×	×	×	×	×	×	×	×
Input		1080P	×	×	×	×	×	×	×	X
Ē	29.97	480i	×	×	×	×	>	y	>	~
	29	1080i	×	×	×	×	×	×	×	×
	59.94	720P	×	×	×	×	×	×	×	×
	29	1080P	×	×	×	×	×	×	×	X

Format Conversion I/O Grid

3G/HD/SD-SDI Up Converter with AES I/O

Technical Specification cont...

Audio Signal Inputs/Outputs

AES/EBU I/O (software selectable)

8 Unbalanced (BNC) 8 Balanced (25D Type)

Control Interface

2 x Closing contact I/O interface (ST) (rear panel

dependant)

Conversion Functions

Modes Up conversion

Aspect ratio conversion synchronization Still process: Detects still images and applies Conversion processing

an aperture with full (progressive) vertical

frequency response

Enhanced still: Adds field motion detection to still process. Prevents artifacts on moving

repetitive patterns

Aspect ratio conversion

AFD (SMPTE 2016), VI (RP186), WSS (L23)

(manual or auto)

SD input format Normal 4:3, Anamorphic 16:9, Letterbox 14:9,

Letterbox 16:9

SD output format Normal 4:3, Anamorphic 16:9, Letterbox 14:9,

Letterbox 16:9 Closed caption CE608 <> CE708

Metadata

Timecode conversions

Teletext subtitles WST/RDD8 conversion

Audio Functions

16-channel embedded audio processing Embedded audio

PCM audio processing includes channel level gain and delay compensation, as well as channel level routing with L/R swap and phase

invert feature

Non-PCM processing features pair level routing and delay compensation. Dolby E data is passed with a delay to match the video and with co-timed audio frame drop or repeat

Embedded audio Enable/Blank

Audio Routina

Processed pair 1-8 Disembed 1-8, AES 1-8, Analog 1-2

Embedded Output Channels 1-16

Processed pair 1-8, Tone, Silence AES 1-8 Processed pair 1-8, Tone, Silence

Processed Audio Control

Invert Phase Channels 1-16

Pair 1 to 8 Gain L/R +18 dB to -18 dB in 0.1 dB steps Pair 1-8 Manual Delay -40 to +200 ms in 1 ms steps Global Manual Delay -40 to +200 ms in 1 ms steps

Dolby-E

Dolby-E Auto

Alignment +/- 10 line offset in 1 line steps

Tone

Frequency 100Hz to 10kHz in 100Hz steps

Processing Functions

Ancillary Data Pass/Strip Freeze On/OffOn/OffLegalizer

Genlock Reference lock (Ext, Int A, Int B), Input lock

(same format), Free run

16 user memories Memories Pattern Off, Black, Ramp, Bars Caption On/Off, Scrolling **Edit Caption** 19 characters available

Proc amp

Black Level: +100 to -100 mV (0) in 0.8 mV steps Contrast: -6 dB to +6 dB (0) in 0.2 dB steps -6 dB to +6 dB (0) in 0.2 dB steps Saturation: Y Gamma: 0.4 to 1.7 (1) in 0.1 steps -20 to 20 (0) in 2 Luma pixel steps YC Offset:

Note: Defaults shown in brackets

Enhancement

Nonlinear Enhancer Frequency Band Selection: Low, Med, High

Four preset enhancement modes: Low, Med,

Manual enhancement mode with H Gain and

H Noise rejection levels

Conversion Aperture

Frequency Band Selection: Low, Med, High Vertical

Five vertical preset enhancement levels: Soft 2,

Soft 1, Normal, Sharp 1, Sharp 2

Horizontal Five horizontal preset sharpness levels: Low 2.

Low 1, Normal, High 1, High 2

Five horizontal preset detail levels: Soft 2, Soft 1,

Normal, Sharp 1, Sharp 2

Other Controls

GPI input Low/High Select

Black, Freeze, Pattern, User Memories 1-16 **GPI Output Source** Black, Freeze, Pattern

User Memories 16 x Save, Recall, Rename Memory Naming User configurable naming of

memories 1 - 16 RollTrack Index Up to 50 RollTrack destinations

Tx Laser Bias High Warning Optical Logging* Tx Power Low Warning Tx Power High Warning

Input 1 (2) Rx Power High Warning Laser Wavelength Input 1 (2) Rx Power Low Warning

Input 1 (2) Rx Power Measurement RollTrack Sources Unused, Input Present (1&2, Fiber 1 & 2), Input

Loss (1&2, Fiber 1 & 2), Reference OK & Loss

Video Input Status, Reference Status Information Window

Resets all module settings to Factory Default

factory specified default values and clears

memories

Default Settings Resets all module settings to

factory specified defaults but does not clear

memories

Reports following module information: Module Information

Software version, Serial number, Rear Panel ID,

Frame Slot

Specifications

Connector / Format

3Gbit/s SDI, SMPTE 424M 1.5Gbit/s HD-SDI, SMPTE Electrical

292M 270 Mbit/s SDI, SMPTE 259M-C BNC/75ohm panel jack on standard IQ

connector panel

Return loss >-15dB (270Mbit/s, 1.5Gbit/s) >-10dB (3Gbit/s) Output Jitter SD-SDI 0.2 UI (10Hz) / 0.2 UI (1KHz), 3G/HD-SDI 1.0

UI (10Hz) / 0.2 UI (100KHz)

External – HD Tri-Level / SD Bi-level / Input Video Reference Source

Electrical Black (HD tri-level and SD bi-level) and Black

Burst (SD bi-level) SD bi-level - RS170A HD Tr-level - SMPTE 240M and 274M

BNC/75 ohm panel jack on standard IQ

connector panel

Embedded audio handling

Connector / Format

HD - 24-bit synchronous 48 kHz to SMPTE 299M, SD - 20-bit synchronous 48 kHz to SMPTE 272M-A

3G/HD/SD-SDI Up Converter with AES I/O

Digital Audio Input (Unbalanced)

Connector/Format BNC

Sample Frequency PCM: 25 – 96 kHz; Non-PCM: 48 kHz

Input Cable Length >500 m of RG59 cable

Impedance 75 Ohms Standard AES3id

Digital Audio Input (Balanced)

Connector/Format 25Way-D

Sample Frequency PCM: 25 – 96 kHz; Non-PCM: 48 kHz

Input Cable Length >150 m of AES3 cable

Impedance 110 Ohms Standard AES3

Digital Audio Output (Unbalanced)

Connector/Format BNC

Level 1 V p-p typical into 75 Ohms

Standard AES3id

Digital Audio Output (Balanced)

Connector/Format 25Way-D

Level 3 V p-p typical into 110 Ohms

Standard AES3

Optical 1310 nm Tx

Wavelength 1310 nm Spectral width (FWHM) >1.5 nm (typ)

Output power 0 to -5 dBm typical (-2 dBm typical)

Extinction ratio >7.5:1 (typ)

Link distance Up to 30 Km @ 270Mbit/s

Up to 21 Km @ 1.5Gbit/s Up to 10 Km @ 3Gbit/s

Optical 1550 nm Tx

Wavelength 1550 nm
Spectral width (FWHM) 1 nm
Output power 4 to 0 dBm
Extinction ratio >7.5:1 (typ)

Link distance Up to 50 Km @ 270Mbit/s, 1.5Gbit/s or 3Gbit/s

Optical Rx

Input wavelength range Min. 1260 nm, Max. 1620 nm

Optical power input

range > -0 dBm, < -20 dBm Link distance Up to 30 Km

Power Consumption

Module Power Consumption with Fiber

13W (A frames) 13PR (B frames)

Ordering Information

Order codes for IQH3B enclosures

IQUPC3200-2B3

Up converter with AES I/O. 2 SDI inputs, External & Frame reference inputs, 4 SDI outputs, 8 unbalanced AES inputs or outputs

IQUPC3202-2B3

Up converter with AES I/O. 2 SDI inputs, External & Frame reference inputs, 3 SDI outputs, 8 unbalanced AES inputs or outputs, 1 Fiber SFP cage. Includes rear but not SFP module

IQUPC3203-2B3

Up converter with AES I/O. 2 SDI inputs, External & Frame reference inputs, 4 SDI outputs, 8 balanced AES inputs or outputs, 2 x GPI, 1 Fiber SFP cage. Includes rear but not SFP module

Order codes for IQH3A/1A enclosures

IQUPC3200-2A3

Up converter with AES I/O. 2 SDI inputs, reference loop, 4 SDI outputs, 8 unbalanced AES inputs or outputs

IQUPC3202-2A3

Up converter with AES I/O. 2 SDI inputs, reference input, 3 SDI outputs, 8 unbalanced AES inputs or outputs, 1 Fiber SFP cage. Includes rear but not SFP module

IQUPC3203-2A3

Up converter with AES I/O. 2 SDI inputs, reference loop, 4 SDI outputs, 8 balanced AES inputs or outputs, 2 x GPI, 1 Fiber SFP cage. Includes rear but not SFP module

For more details on enclosure types please refer to datasheet IQH3B.

Software Options

IQOPTM-NR - Software option to add noise reduction

IQOPTM-SBK - Software option to add side-bar keying

IQOPTM-LC - Software option to upgrade with Linear frame rate conversion

IQOPTM-UDC - Software option for upgrade to up, down and cross conversion

SFP options

FC1-13T1 - Single 1310nm fiber Tx

FC1-13T2 - Dual 1310nm fiber Tx

FC1-15T1 - Single 1550nm fiber Tx

FC1-15T2 - Dual 1550nm fiber Tx

FC1-R1 - Single fiber Rx

FC1-R2 - Dual fiber Rx

FC1-13TR - Fiber transceiver 1310nmTx/Rx

FC1-HDBT2 - HD-BNC Dual Tx

FC1-HDBR2 - HD-BNC Dual Rx

Fiber CWDM Tx - Wavelengths available on request

Note: SFP type must be ordered in addition to the module.

3G/HD/SD-SDI Dual Up Converter with AES I/O

The IQUPC33 provides two channels of up conversion and AES embedding and de-embedding for 3G/HD-SDI signals. Using high quality motion adaptive de-interlacing and flexible scaling technology the IQUPC33 is a broadcast quality conversion module ideal for space constrained installations, or for applications requiring simultaneous HD snd SD output feeds.

IQUPC33 includes frame synchronizers, capable of referencing to a SD bi-level or HD tri-level reference and a variable aspect ratio converter with reading and writing of WSS, VI and 2016 AFD signalling. Audio handling includes 8 user configurable AES inputs or outputs, shared between the video channels, plus audio channel routing, delay adjustment and level controls. Video metadata such as timecode, closed captions and teletext captions can also be passed through the module or processed according to the required output standard.

To allow the module to be further tailored to system requirements software options are available to provide noise reduction and side-bar keying, and versions are available with SFP cages enabling fiber conversion or additional electrical outputs on HD-BNCs.

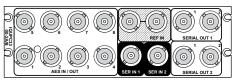
Features

- High quality up conversion including conversion aperture control
- Frame synchronizer with HD Tri-sync / SD Bi-Level Reference Input and input loss detection
- Aspect ratio conversion including preset ARC maps relative to conversion modes, selectable pan, tilt, aspect, size, and output crop adjustments
- Aspect ratio control (signalling reading and writing) using ETSI WSS and AFD Video Index signaling (RP186, SMPTE 2016)
- Video proc. features include: gain, offset, hue, horizontal and vertical picture enhancement, and RGB gamut legalization
- Metadata support Closed caption passing or processing for CEA608/708 and OP42/OP47/WST captions, and VITC or SMPTE12M timecode translation
- Additional processing options including; noise reduction (adaptive spatial and recursive), side-bar keying and linear frame rate conversion
- 8 AES audio I/O, balanced or unbalanced, available to/from any processed internal pair, and audio proc. features including: channel routing, gain, invert, delay and eight internal tone generators
- Processing for 16 channels of embedded audio present on the incoming SDI stream with no disturbance during video synchronizer frame wraps or drops
- Non-PCM processing features pair level routing and delay compensation. Dolby-E data is passed with a delay to match the video and with co-timed audio frame drop or repeat
- Dolby E support Detection of PCM/non-PCM audio to SMPTE 337/338M, pair routing and Dolby E header re-alignment
- In-built test pattern generator and 19 character scrolling caption generator
- Integrated Fiber I/O support via SFP module
- 16 x user memories and 2 GPI/O ports
- RollCall control and monitoring compatible with standard logging and reporting features
- RollTrack triggers available for detected module states including: Input loss and reference loss

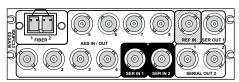
Why should you choose this module?

- With it's ability to provide outputs of different formats at independent aspect ratios, coupled with high quality video conversion, AES audio interfacing and metadata handling IQUPC33 allows efficient multiformat working in a compact and cost effective package
- Full RollCall and SNMP compatibility allows easy integration with SAM or third party network management systems providing an all-inclusive monitoring and control solution

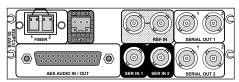
Inputs & Outputs - IQH3A/1A/3B enclosures



IQUPC3300-2A3, IQUPC3300-2B3



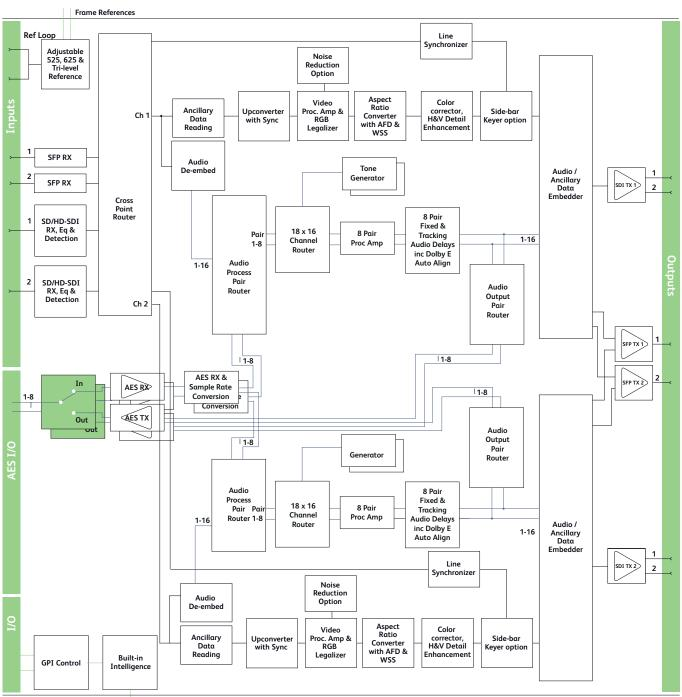
IQUPC3302-2A3, IQUPC3302-2B3



IQUPC3303-2A3. IQUPC3303-2B3

For more details on enclosure types please refer to datasheet IQH3B.

3G/HD/SD-SDI Dual Up Converter with AES I/O



Network Intelligence, Control & Monitoring

Note: Number of inputs and outputs depends on SFP and rear panel type

Block Diagram for IQUPC33 Range

3G/HD/SD-SDI Dual Up Converter with AES I/O

Technical Specification

Inputs & Outputs

Video Signal Inputs SDI Inputs 2

Input Cable Length Up to 80m Belden 1694A @ 3 Gbit/s

Up to 120m Belden 1694A @ 1.5 Gbit/s 100m typical (with output set to 1080p rates),

Belden 1694A @ 270 Mbit/s

Input Standard (auto detect)

625(576)/25i, 525(480)/29i 720 50/59p1080 50/59i 1080 50/59p level A/B

1080 25/29psf

Analog Reference 1 x Analog Reference with passive loop-through

Black (HD tri-level and SD bi-level) and Black

Burst (SD bi-level) SD bi-level – RS170A

HD Tri-level - SMPTE 240M, 274M

Fiber Signal Input

Inputs Up to 2

Optical 3 GBit/s HD-SDI, 1.485 GBit/s HD-SDI or 270 Mbit/s

SD-SDI

Connector / Format LC singlemode Standard SMPTE 297-2006

Video Signal Outputs

SDI Outputs up to 4

Output standard 625(576)/25i, 525(480)/29i

720 50/59p, 1080 50/59i 1080 50/59p level A/B

Fiber Signal Output

Optical 3 GBit/s HD-SDI, 1.485 Gbit/s HD-SDI or 270 Mbit/s

SD-SDI

Connector / Format LC singlemode
Conforms to SMPTE 297-2006
Outputs Up to 2

*Note: Optical I/O and control dependant on type

of SFP module fitted

Audio Signal Inputs/Outputs

AES/EBU I/O (software selectable)

8 Unbalanced (BNC) 8 Balanced (25D Type)

Control Interface

GPI 2 x Closing contact I/O interface (ST) (rear panel

dependant)

Conversion Functions (per channel)

Modes Up conversion

Aspect ratio conversion synchronization
Conversion processing Still process: Detects still images and applies

an aperture with full (progressive) vertical

frequency response

Enhanced still: Adds field motion detection to still process. Prevents artifacts on moving

repetitive patterns

Aspect ratio conversion AFD (SMPTE 2016), VI (RP186), WSS (L23)

(manual or auto)

Ма	ap o	f input				Out	put			
t	:0 OL	tput	2	:5	5	50		29.97		.94
s	tanc	lards	576i	1080i	720P	1080P	480i	1080i	720P	1080P
	25	576i	>	>	~	~	×	×	×	×
	2	1080i	×	×	×	×	×	×	×	×
	90	720P	×	×	×	×	×	×	×	×
Input		1080P	×	×	×	×	×	×	×	×
=	29.97	480i	×	×	×	×	>	>	>	>
		1080i	X	×	×	×	×	×	×	×
	.94	720P	×	×	×	×	×	×	×	×
	59.	1080P	X	X	×	X	X	X	×	X

Format Conversion I/O Grid

SD input format Normal 4:3, Anamorphic 16:9, Letterbox 14:9,

Letterbox 16:9

SD output format Normal 4:3, Anamorphic 16:9, Letterbox 14:9,

Letterbox 16:9

Metadata Closed caption CE608 <> CE708

Timecode conversions

Teletext subtitles WST/RDD8 conversion

Audio Functions

Embedded audio 16-channel embedded audio processing

PCM audio processing includes channel level gain and delay compensation, as well as channel level routing with L/R swap and phase

invert feature

Non-PCM processing features pair level routing and delay compensation. Dolby E data is passed with a delay to match the video and with co-timed audio frame drop or repeat

Embedded audio Enable/Blank

Audio Routing

Processed pair 1-8 Disembed 1-8, AES 1-8, Analog 1-2

Embedded Output Channels 1-16

Processed pair 1-8, Tone, Silence
AES 1-8 Processed pair 1-8, Tone, Silence

Processed Audio Control

Invert Phase Channels 1-16

Pair 1 to 8 Gain L/R +18 dB to -18 dB in 0.1 dB steps
Pair 1-8 Manual Delay -40 to +200 ms in 1 ms steps
Global Manual Delay -40 to +200 ms in 1 ms steps

Dolby-E Dolby-E Auto

Alignment +/- 10 line offset in 1 line steps

Tone

Frequency 100Hz to 10kHz in 100Hz steps

3G/HD/SD-SDI Dual Up Converter with AES I/O

Technical Specification cont...

Processing Functions (per channel)

Ancillary Data Pass/Strip Freeze On/Off Legalizer On/Off

Genlock Reference lock (Ext, Int A, Int B), Input lock (same format), Free run

Memories 16 user memories
Pattern Off, Black, Ramp, Bars
Caption On/Off, Scrolling
Edit Caption 19 characters available

Proc amp

Black Level: +100 to -100 mV (0) in 0.8 mV steps
Contrast: -6 dB to +6 dB (0) in 0.2 dB steps
Saturation: -6 dB to +6 dB (0) in 0.2 dB steps
Y Gamma: 0.4 to 1.7 (1) in 0.1 steps
YC Offset: -20 to 20 (0) in 2 Luma pixel steps
Note: Defaults shown in brackets

Enhancement

Nonlinear Enhancer Frequency Band Selection: Low, Med, High

Four preset enhancement modes: Low, Med,

High, Super

Manual enhancement mode with H Gain and H

Noise rejection levels

Conversion Aperture

Vertical Frequency Band Selection: Low, Med, High

Five vertical preset enhancement levels: Soft 2,

Soft 1, Normal, Sharp 1, Sharp 2

Horizontal Five horizontal preset sharpness levels: Low 2, Low

1, Normal, High 1, High 2

Five horizontal preset detail levels: Soft 2, Soft 1,

Normal, Sharp 1, Sharp 2

Other Controls

GPI input Low/High Select

Black, Freeze, Pattern, User Memories 1-16

GPI Output Source
User Memories
Memory Naming
Black, Freeze, Pattern
16 x Save, Recall, Rename
User configurable naming of

memories 1 - 16

RollTrack Index
Up to 50 RollTrack destinations
Optical Logging*
Tx Laser Bias High Warning
Tx Power Low Warning
Tx Power High Warning

Laser Wavelength Input 1 (2) Rx Power High Warning Input 1 (2) Rx Power Low Warning

Input 1 (2) Rx Power Low Warning Input 1 (2) Rx Power Measurement

RollTrack Sources Unused, Input Present (1&2, Fiber 1 & 2), Input

Loss (1&2, Fiber 1 & 2), Reference OK & Loss

Information Window Video Input Status, Reference Status Factory Default Resets all module settings to

factory specified default values and clears

memories

Default Settings Resets all module settings to

factory specified defaults but does not clear

memories

Module Information Reports following module information:

Software version, Serial number, Rear Panel ID,

Frame Slot

Specifications

Electrical 3Gbit/s SDI, SMPTE 424M 1.5Gbit/s HD-SDI, SMPTE

292M 270 Mbit/s SDI, SMPTE 259M-C

Connector / Format BNC/75ohm panel jack on standard IQ

connector panel

Return loss >-15dB (270Mbit/s, 1.5Gbit/s) >-10dB (3Gbit/s)
Output Jitter SD-SDI 0.2 UI (10Hz) / 0.2 UI (1KHz), 3G/HD-SDI 1.0

UI (10Hz) / 0.2 UI (100KHz)

Reference Source External – HD Tri-Level / SD Bi-level / Input Video

syncs

Electrical Black (HD tri-level and SD bi-level) and Black Burst

(SD bi-level)

SD bi-level – RS170A

HD Tr-level – SMPTE 240M and 274M
Connector / Format BNC/75 ohm panel jack on standard IQ

connector panel

Embedded audio handling

 \mbox{HD} - 24-bit synchronous 48 kHz to SMPTE 299M, SD - 20-bit synchronous 48 kHz to SMPTE 272M-A

Digital Audio Input (Unbalanced)

Connector/Format BNC

Sample Frequency PCM: 25 – 96 kHz; Non-PCM: 48 kHz

Input Cable Length >500 m of RG59 cable

Impedance 75 Ohms Standard AES3id

Digital Audio Input (Balanced)

Connector/Format 25Way-D

Sample Frequency PCM: 25 – 96 kHz; Non-PCM: 48 kHz

Input Cable Length >150 m of AES3 cable

Impedance 110 Ohms Standard AES3

Digital Audio Output (Unbalanced)

Connector/Format BNC

Level 1 V p-p typical into 75 Ohms

Standard AES3id

Digital Audio Output (Balanced)

Connector/Format 25Way-D

Level 3 V p-p typical into 110 Ohms

Standard AES3

Optical 1310 nm Tx

Wavelength 1310 nm Spectral width (FWHM) >1.5 nm (typ)

Output power 0 to -5 dBm typical (-2 dBm typical)

Extinction ratio >7.5:1 (typ)

Link distance Up to 30 Km @ 270Mbit/s

Up to 21 Km @ 1.5Gbit/s Up to 10 Km @ 3Gbit/s

Optical 1550 nm Tx

Wavelength 1550 nm Spectral width (FWHM) 1 nm Output power 4 to 0 dBm Extinction ratio >7.5:1 (typ)

Link distance Up to 50 Km @ 270Mbit/s, 1.5Gbit/s or 3Gbit/s

Optical Rx

Input wavelength range Min. 1260 nm, Max. 1620 nm Optical power input range >-0 dBm, <-20 dBm

Link distance Up to 30 Km

Power Consumption

Module Power Consumption with Fiber

18W (A frames) 18PR (B frames)

3G/HD/SD-SDI Dual Up Converter with AES I/O

Ordering Information

Order codes for IQH3B enclosures

IQUPC3300-2B3

Dual up converter with AES I/O. 2 SDI inputs, External & Frame reference inputs, 2 SDI outputs per channel, 8 shared unbalanced AES inputs or outputs

IQUPC3302-2B3

Dual up converter with AES I/O. 2 SDI inputs, External & Frame reference inputs, 1 SDI output for channel 1, 2 SDI outputs for channel 2, 8 shared unbalanced AES inputs or outputs, 1 Fiber SFP cage. Includes rear but not SFP module

IQUPC3303-2B3

Dual up converter with AES I/O. 2 SDI inputs, External & Frame reference inputs, 2 SDI outputs per channel, 8 shared balanced AES inputs or outputs, 2 x GPI, 1 Fiber SFP cage. Includes rear but not SFP module

Order codes for IQH3A/1A enclosures

IQUPC3300-2A3

Dual up converter with AES I/O. 2 SDI inputs, reference loop, 2 SDI outputs per channel, 8 shared unbalanced AES inputs or outputs

IQUPC3302-2A3

Dual up converter with AES I/O. 2 SDI inputs, reference input, 1 SDI output for channel 1, 2 SDI outputs for channel 2, 8 shared unbalanced AES inputs or outputs, 1 Fiber SFP cage. Includes rear but not SFP module

IQUPC3303-2A3

Dual up converter with AES I/O. 2 SDI inputs, reference loop, 2 SDI outputs per channel, 8 shared balanced AES inputs or outputs, 2 x GPI, 1 Fiber SFP cage. Includes rear but not SFP module

For more details on enclosure types please refer to datasheet IQH3B

Software Options

IQOPTM-2NR - Software option to add noise reduction on both channels

IQOPTM-2SBK - Software option to add side-bar keying on both channels

IQOPTM-2LC - Software option to upgrade with linear frame rate conversion on both channels

IQOPTM-UDC - Software option for upgrade to up, down and cross conversion

SFP options

FC1-13T1 - Single 1310nm fiber Tx

FC1-13T2 - Dual 1310nm fiber Tx

FC1-15T1 - Single 1550nm fiber Tx

FC1-15T2 - Dual 1550nm fiber Tx

FC1-R1 - Single fiber Rx

FC1-R2 - Dual fiber Rx

FC1-13TR - Fiber transceiver 1310nmTx/Rx

FC1-HDBT2 - HD-BNC Dual Tx

FC1-HDBR2 - HD-BNC Dual Rx

Fiber CWDM Tx - Wavelengths available on request

Note: SFP type must be ordered in addition to the module.

HD/SD-SDI Up Converter with Synchronizer and Analog Interfacing

The IQUPC01 provides up conversion for both analog video and digital SDI signals from SD to HD, or 3Gbps.

Using high quality motion adaptive de-interlacing and flexible scaling technology the IQUPC01 is a broadcast quality conversion module that includes 12-bit composite decoding and a component video ADC to allow legacy analog video standards to be repurposed along with their associated analog audio which can be embedded into the resulting SDI stream.

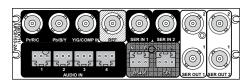
IQUPC01 includes a frame synchronizer, capable of referencing to a SD bi-level or HD tri-level reference and a variable aspect ratio converter with reading and writing of WSS, VI and 2016 AFD signalling. Audio is also comprehensively handled with audio channel routing, delay adjustment and level controls. Video metadata such as timecode, SMPTE2020 Dolby, closed captions and teletext captions can also be passed through the module or processed according to the required output standard.

To allow the module to be further tailored to system requirements a series of hardware and software options is available to provide color correction for video, and advanced audio processing features such as Dolby E/D encoding or decoding, stereo to 5.1 upmixing and loudness processing using industry recognised technology from Linear Acoustic.

Features

- High quality up conversion for SD-SDI and analog video inputs
- SD/HD component ADC with support for SMPTE 274M (1080i) or SMPTE 296M (720p) in HD, and SMPTE /EBU N10, MII, or BetaCam in SD
- 12-bit 3D PAL/NTSC composite decoding
- Dual SDI inputs with auto switching on pre-defined input errors
- Frame synchronizer with HD Tri-sync / SD Bi-Level Reference input, input loss detection and video delay up to 21 frames at 1080, 44 frames at 720 and 122 frames at 625
- Aspect ratio conversion including 9 preset ARC maps, up to 22 ARC memories, selectable border color and pan, tilt, size, and input crop adjustments
- Aspect ratio control (signalling reading and writing) using ETSI WSS and AFD Video Index signaling (RP186, SMPTE 2016)
- Video proc. features include: gain, offset, hue, horizontal picture enhancement, RGB gamut legalization and noise reduction
- Metadata support Closed caption passing or processing for CEA608/708 and OP42/OP47/WST captions, and VITC or RP188 timecode translation
- In-built test pattern generator and 2 x 16 character caption generator
- Processed and reclocked signal paths allow the selected SDI input to be converted or passed through at the same format
- Embed analog audio onto 3G/HD/SD-SDI video streams with channellevel control
- Processing for 16 channels of embedded audio present on the incoming SDI stream with no disturbance during video synchronizer frame wraps or drops
- Audio proc. features including: channel routing, gain, invert, fixed and tracking delays, mixing, synchronizer wrap/drop processing and eight internal tone generators
- Dolby E support Optional Dolby E/D decoding or encoding with both RS485 and SMPTE2020 metadata support, plus detection of PCM/non-PCM audio to SMPTE 337/338M, pair routing and Dolby E header alianment
- Advanced audio processing options from Linear Acoustic for stereo upmixing to 5.1 surround sound and loudness level measurement and control
- 16 x user memories and 2 GPI/O ports
- RollCall control and monitoring compatible with standard logging and reporting features
- RollTrack triggers available for detected module states including: PCM/non-PCM audio, input loss/freeze and reference loss

Order codes



IQUPC0153-2A3, IQUPC0153-2B3

Up converter with analog inputs. 2 SDI inputs, 1 composite/component input, 4 analog audio inputs, reference input, 4 selectable main or bypassed SDI outputs, 2 GPI/Os

Hardware and Software Options

IQOPTA-DBD Hardware option to add a single Dolby E/D decoder

IQOPTA-DBE-D Hardware option to add a single Dolby D encoder

IQOPTA-DBE-E Hardware option to add a single Dolby E encoder

IQOPTA-LOUD51 Software option to add Linear Accoustic AeroMax 5.1 loudness processing

IQOPTA-LOUDA2 Software option to add first channel of Linear Accoustic AeroMax 2.0 loudness processing

IQOPTA-LOUDB2 Software option to add second channel of Linear Accoustic AeroMax 2.0 loudness processing

IQOPTA-UPMIX Software option to add Linear Acoustic UPMAX stereo to 5.1 upmixing

IQOPTA-CC Software option to add color correction

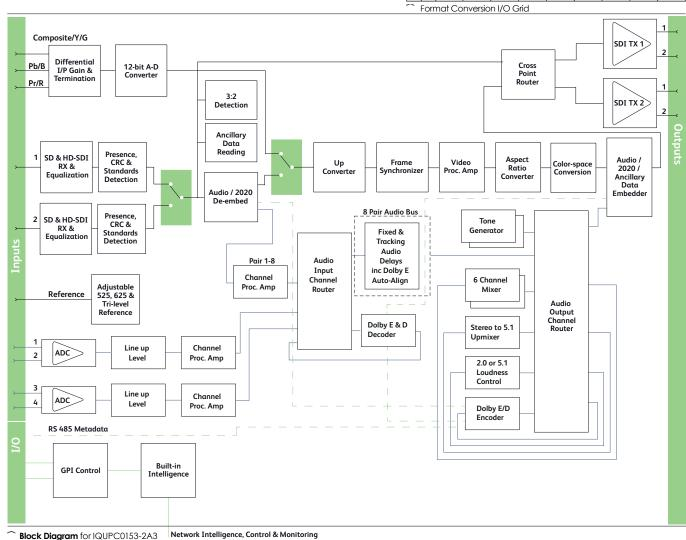
For more details on enclosure types please refer to Frames & Hardware section.

HD/SD-SDI Up Converter with Synchronizer and Analog Interfacing

Why should you choose this module?

- High quality video conversion and frame synchronization allows fully flexible multi-format working and provides a future proof migration path as digital workflows evolve
- Comprehensive audio processing functions allow complete control over embedded audio signals for applications where channel routing or mixing is required
- Full RollCall and SNMP compatibility allows easy integration with SAM or third party network management systems providing an all-inclusive monitoring and control

N 4	on 0	f input		Output											
		i iriput Itput	2	95	- 5	50		.97	59	.94					
		lards	576i	1080i	720P	1080P	480i	1080i	720P	1080P					
	25	576i	•	•	•	•	×	×	×	×					
	52	1080i	×	•	×	×	×	×	×	×					
	99	720P	×	×	>	×	×	×	×	×					
Input		1080P	×	×	×	•	×	×	×	×					
=	26	480i	×	×	×	×	>	•	•	•					
	29.	1080i	×	×	×	×	×	>	×	×					
	94	720P	×	×	×	×	×	×	•	×					
	59	1080P	×	×	×	×	×	×	×	•					



Technical Specification

Inputs & Outputs

Video Signal Inputs

SDI Inputs

Input Cable Length Up to 80m Belden 1694A @ 3 Gbit/s . Up to 180m Belden 1694A @ 1.5 Gbit/s

>350m Belden 1694A @ 270 Mbit/s

Analog Video inputs 1 x Composite / YC / YPbPr / GBR

1 x Analog Reference input Analoa Reference

Black (HD tri-level and SD bi-level) and Black

Burst (SD bi-level) SD bi-level - RS170A

HD Tri-level – SMPTE 240M, 274M and 296M

Balanced analog audio 4 channels (25 Way D-Type)

HD/SD-SDI Up Converter with Synchronizer and Analog Interfacing

Technical Specification cont...

Video Signal Outputs

SDI Outputs x 4

Control Interface

GPI 2 x Closing contact I/O interface (ST)

Controls

Genlock & Video Delay

Genlock Mode Free-run, Lock to Reference, Lock to input

Genlock H-Phase ± 1 H in pixel clock steps Genlock V-Phase ± 1 F in 1 line steps

Video H-Delay 0 – 1 Line in pixel clock steps Video V-Delay 0 – 1 Frame in 1 line steps Video Delay Frames 0 – 26 frames @ 1080 59p

0 – 21 frames @ 1080 50p 0 – 26 frames @ 1080 29i 0 – 21 frames @ 1080 25i 0 – 54 frames @ 720 59p 0 – 44 frames @ 720 50p 0 – 147 frames @ 525 29i 0 – 122 frames @ 625 25i

Dolby E auto line select Std, user select Dolby E auto align On/Off

Video Controls

Input Select Input 1, Input 2, Composite, YC, YPbPr, GBR

Input Backup Enable On/Off

Priority None, Master (input 1), Backup (input 2) Change-over Parameters Carrier Loss, Standard mismatch, CRC and ANC

Error, Embedded audio loss

Change-over Time Delay 0s to 10s Reversion Delay 0 to 100s

Conversion 1080p, 1080i, 720p, SD

Default Video Output Type

Pattern, Freeze, Black

Pattern Select 100% Color Bars, 75% Color Bars, SMPTE Bars,

Tartan Bars, Black, Pluge, Ramp, H Sweep, Pulse

& Bar, Multi-burst

Output Routing Processed, Reclocked Bypass
Output Mode Input, Black, Freeze, Pattern
Colorimetry Auto, None, Rec601, BT709
H Enhance Frequency Off, Low, Medium, High

H Enhance Presets Low, Medium, High, Super, Custom

Borders R/G/B 0-255 in steps of 1
Border Adjust Left, Right, Top, Bottom
RGB Legalizer 700 mV, 721 mV, 735 mV, 746 mV
Black Level ±200 mV in steps of 1 mV
Hue Adjust ±180° in steps of 1°

Hue Adjust ±180° in steps of 1°

Master Video Gain +6 to -120 dB

Y-Gain +6 to -120 dB

Cb/Cr Gain +6 to -120 dB

Caption Enable On/Off

Edit Caption 16 characters

Caption Adjust X-Y Size & Position

Metadata support Closed Captions CC608-708 (compatibility

bytes), WST-OP47, VITC-ATC

Aspect Ratio Conversion

Signalling type WSS (ETSI or AFD), VI (SMPTE or AFD), SMPTE 2016

Select from 9 standard preset conversions:

Full Frame
Box 16:9 top > 16:9
4:3 box 14:9 top > 16:9
Box 16:9 > 16:9
Box 4:3 > 4:3
4:3 > box 16:9
16:9 > box 4:3
4:3 box 14:9 > 16:9
16:9 box 14:9 > 4:3

Display Memories 32 User configurable ARC display memories

 Size
 60% to 150% in 0.1% steps.

 Aspect
 60% to 200% in 0.1% steps.

 Pan / Tilt
 ±75% in 0.1% steps

 Input crop
 Left / Right / Top / Bottom

Audio Controls Audio In - Embedded

Audio In-Disembed Pairs 1-8 Channel 1 – 16 Mute On/Off Channel 1 – 16 Polarity Inv

On/Off

Channel 1 – 16 Gain +12 dB to -80 dB in 0.1 dB steps

Pair 1 – 8 Stereo Link channel pairs

Audio In - Analog

Channel 1 – 4 Mute On/Off

Channel 1 – 4 Polarity Inv

On/Off

Channel 1 – 4 Gain +12 dB to -80 dB in 0.1 dB steps

Analog 1 – 2 Stereo Link Channel Pairs

Audio Out - Embedded

Group 1 -4 Enable On/Off Audio Out-embed Pairs 1-8 Channel 1 – 16 Mute On/Off

Channel 1 – 16 Gain +12 dB to -80 dB in 0.1 dB steps

Pair 1 – 8 Stereo Link channel pairs

Audio Routing

Input routing Bus 1-8 Disembed 1-8, 1-8 Analog, Dolby Decoder 1-5*

Output routing embed 1-8

Bus 1-8, Mixers 1-4, Downmixer 1-2, silence,

Tones 1-8, Upmix*/Loudness*, Dolby Encoder

1-5*

* indicates optional feature

Audio Setup Controls – Bus 1-8

Delay Add-In Bulk, RollTrack, current video

On/Off

Bulk Manual Delay -520ms to +2s in 0.17ms steps

Coarse Manual Pair Delay

±1.995s in 1ms steps

Fine Manual Delay ±5ms in 0.02ms steps

Fast or smooth delay limit

5ms to 80ms

Silence Detect
-2dBFS to -128dBFS in steps of 1dB
Signal Overload Detect
-1dBFS to -127dBFS in steps of 1dB
Warning Timer
1 to 20 seconds in steps of 1 second
100Hz to 16kHz in 100Hz steps

Analog input Headroom

4dB to 24dB in 1dB steps

Analog input Line Up Level

-20dBU to 20dBU in 1dB steps (with 4dB

Headroom setting)

Dolby Decoder

Decoder Source Disembed 1-8

Detection Mode Auto, dolby E, Dolby D, Mute

AES Channel Select Channel 1, 2

PCM Latency Single Frame, Minimum

Dolby D listening mode Full, EX, 3 Stereo, Phantom, Stereo, Mono

Dolby D Dynamic Range Line, RF, Bypass

Metadata Program 1, 2

Input Metadata RS-485, SMPTE 2020

HD/SD-SDI Up Converter with Synchronizer and Analog Interfacing

Technical Specification cont...

Dolby Encoder

Encoder Source Bus 1-8, Upmix*/Loudness*, Silence

Metadata Source Prog 1-8, Internal

Internal Metadata control

Program Descriptor, Dialog Norm, Audio Production information, Extended BSI1, BSI2, Internal Config, Bitstream Mode, RF Mode, Line Mode, Surround Mode, Mix Level (Surround, Centre, LtRt, LoRo), Internal Config setting (e.g.

5.1+2)

Encode, Pass through Mode Bit Depth Dolby D - 32 bit, 16 bit Dolby E - 20 bit, 16 bit SRC

Enable, Disable

Stream Number 0-6

Audio Mixers

Mixer Select 1-4, Downmix 1 -2 Source select Bus 1-8, Silence, Tones 1-8 Source Gain 12dB to -80dB in 0.1dB steps

Mixer 1-4 invert On/Off Mixer 1-4, Downmix 1-2 Mute On/Off

Downmix Configuration LoRo, 4 level selections

Other Controls

RS-485 Port

GPI input High/Low Select

Input 1-2, Analog, Black, Freeze, Pattern, User Memories 1-16, ARC Display Memories 1-32

GPI Level Invert High/Low

Current input OK, Input 1-2 OK, Input 1-2 **GPI Output Source**

Selected, Analog I/P OK, Analog Selected, Black, Freeze, Pattern, No User Memories Selected, User Memories 1-16, No ARC Display Memories Selected, ARC Display Memories 1-32

Output Dolby decoder, Output SMPTE 2020

Disembed, Input

SMPTE 2020 embedder Dolby decoder, RS-485 Port, SMPTE 2020

Disembed

Save/Recall/Rename **User Memories** Memory Naming

User configurable naming of Memories 1 – 16 Information Window Video Input Status, Audio Input Status, EDH/CRC

& ANC Status

EDH/CRC Reset Resets all EDH/CRC counts RollTrack Index Allows up to 70 destinations

RollTrack Sources Unused, Video Delay, Audio Delay, Input

Present (1-2, analog), Input Loss (1-2, analog), Output Std, Input selected (1-2, analog), Output Black, Freeze or Pattern on, Output Black, Freeze or Pattern off, Output Caption on, Output Caption off, Embedded Audio (Pairs 1-8) PCM, Embedded Audio (Pairs 1-8) Non-PCM, Embedded Audio (Pairs 1-8) Loss, Reference OK & Loss, Dolby Decoder Input Type, Encoder active/pass-through, Dolby

Metadata valid/missing

Factory Default Resets all module settings to factory specified

default values and clears memories

Resets all module settings to factory specified **Default Settinas**

defaults but does not clear user memories

Restart Software reset of module

Module Information Reports: Product Name

Software version, Serial number, Build number,

KOS version, PCB version, Licensed Options

Input Names 19 Character editable name Specifications

Electrical 3Gbit/s SDI, SMPTE 424M 1.5Gbit/s HD-SDI, SMPTE

292M 270 Mbit/s SDI, SMPTE 259M-C / DVB-ASI

Connector / Format BNC/75ohm panel jack on standard IQ

connector panel

>-15dB (270Mbit/s, 1.5Gbit/s) >-10dB (3Gbit/s) Return loss Output Jitter SD-SDI 0.2 UI (10Hz) / 0.2 UI (1KHz), 3G/HD-SDI 1.0

UI (10Hz) / 0.2 UI (100KHz)

Reference Source External - HD Tri-Level / SD Bi-level / Input Video

Flectrical Black (HD tri-level and SD bi-level) and Black

Burst (SD bi-level)

SD bi-level – RS170A HD Tr-level - SMPTE 240M, 274M and 296M

BNC/75 ohm panel jack on standard IQ Connector / Format

connector panel

Analog Reference Return Loss

SD bi-level > 40 dB to 5.5 MHz, HD tri-level > 35

dB to 30 MHz

1125(1080)/50p, 1125(1080)/59p, 750(720)/50p, Video Standards

750(720)/59p, 1125(1080)/25i, 1125(1080)/25p, 1125(1080)/25psf, 1125(1080)/29i, 625(576)/25i,

525(480)/29i

Embedded audio handling

HD - 24-bit synchronous 48 kHz to SMPTE 299M,

SD - 20-bit synchronous 48 kHz to SMPTE 272M-A

Analog Audio Input (Balanced)

Analog Input Impedance

10 k ohms

Frequency Response 20 Hz to 20 kHz (□0.1 dB) Distortion (THD+N) Better than -90 dB, 1kHz@ -1 dBFS

Dynamic range $> 106 \, dB$

Equal to video delay + adjustable offset Audio delay

Power Consumption

Module Power Consumption

25.5 W Max (A Frames) 23.5 PR (B Frames)

Note: Dolby option adds 2.5W (PR)

3G/HD/SD-SDI Up, Down and Cross Converter

The IQUDC30 provides multi-rate format conversion for 3Gbps SDI, and HD-SDI digital video signals. Using high quality motion adaptive de-interlacing and flexible scaling technology the IQUDC30 is a broadcast quality conversion module able to handle a wide variety of common applications such as up-conversion for SD content repurposing on HD channels, or downconversion to maintain SD output feeds.

IQUDC30 includes a frame synchronizer, capable of referencing to a SD bi-level or HD tri-level reference and a variable aspect ratio converter with reading and writing of WSS, VI and 2016 AFD signalling. Audio handling includes audio channel routing, delay adjustment and level controls. Video metadata such as timecode, SMPTE2020 Dolby, closed captions and teletext captions can also be passed through the module or processed according to the required output standard.

To allow the module to be further tailored to system requirements software options are available to provide noise reduction and side-bar keying, and versions are available with SFP cages enabling fiber conversion or additional electrical outputs on HD-BNCs.

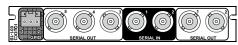
Features

- High quality up, down and cross conversion for SDI video inputs including conversion aperture control
- Frame synchronizer with HD Tri-sync / SD Bi-Level Reference Input and input loss detection
- Aspect ratio conversion including preset ARC maps relative to conversion modes, selectable border color and pan, tilt, size, and input crop adjustments
- Aspect ratio control (signalling reading and writing) using ETSI WSS and AFD Video Index signaling (RP186, SMPTE 2016)
- Video proc. features include: gain, offset, hue, horizontal and vertical picture enhancement, and RGB gamut legalization
- Metadata support Closed caption passing or processing for CEA608/708 and OP42/OP47/WST captions, VITC or SMPTE12M timecode translation, and Ancillary data bridge for 7 blocks of ANC data passing
- In-built test pattern generator and 19 character scrolling caption generator
- Additional processing options including; noise reduction (adaptive spatial and recursive), side-bar keying and linear frame rate conversion
- Processing for 16 channels of embedded audio present on the incoming SDI stream with no disturbance during video synchronizer frame wraps or drops
- Audio proc. features including: channel routing, gain, invert, delay and eight internal tone generators
- Non-PCM processing features pair level routing and delay compensation. Dolby-E data is passed with a delay to match the video and with co-timed audio frame drop or repeat
- Dolby E support Detection of PCM/non-PCM audio to SMPTE 337/338M, pair routing and Dolby E header re-alignment
- Integrated Fiber I/O support via SFP module
- 16 x user memories and 2 GPI/O ports
- RollCall control and monitoring compatible with standard logging and reporting features
- RollTrack triggers available for detected module states including: Input loss and reference loss

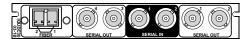
Why should you choose this module?

- High quality video conversion and frame synchronization allows fully flexible multi-format working and provides a future proof migration path as digital workflows evolve
- Comprehensive audio processing functions allow complete control over embedded audio signals for applications where channel routing, gain control or delay is required
- Full RollCall and SNMP compatibility allows easy integration with SAM or third party network management systems providing an all-inclusive monitoring and control solution

Inputs & Outputs - IQH3B enclosures




IQUDC3001-1B3



IQUDC3003-1B3

Inputs & Outputs - IQH3A/1A/3B enclosures



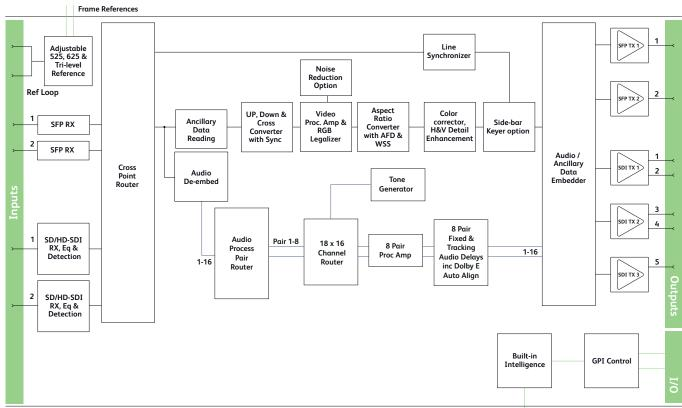
IQUDC3000-1A3. IQUDC3000-1B3



IQUDC3002-1A3, IQUDC3002-1B3

For more details on enclosure types please refer to datasheet IQH3B.

3G/HD/SD-SDI Up, Down and Cross Converter



Note: Number of inputs and outputs depends on SFP and rear panel type

Network Intelligence, Control & Monitoring

Technical Specification

Inputs & Outputs

Video Signal Inputs

SDI Inputs 2:

Input Cable Length Up to 80m Belden 1694A @ 3 Gbit/s

Up to 120m Belden 1694A @ 1.5 Gbit/s

100m typical (with output set to 1080p rates),

Belden 1694A @ 270 Mbit/s

Input Standard (auto detect)

. 625(576)/25i, 525(480)/29i 720 50/59p1080 50/59i 1080 50/59p level A/B 1080 25/29psf

Analog Reference 1 x A

1 x Analog Reference with passive loop-through

Black (HD tri-level and SD bi-level) and Black

Burst (SD bi-level) SD bi-level – RS170A

HD Tri-level – SMPTE 240M, 274M

Fiber Signal Input

Inputs Up to 2

Optical 3 GBit/s HD-SDI, 1.485 GBit/s HD-SDI or 270 Mbit/s

SD-SDI

Connector / Format LC singlemode Standard SMPTE 297-2006

M:	ap of	f input			Output									
		ıtput	2	5	50		29.97		59.94					
s	standards		576i	1080i	720P	1080P	480i	1080i	720P	1080P				
	25	576i	>	>	•	•	×	×	×	×				
	2	1080i	>	•	•	~	×	×	×	×				
		720P	>	•	•	<	×	×	×	×				
Input	S	1080P	>	>	•	<	×	×	×	×				
=	-26	480i	×	×	×	×	>	>	>	>				
	29.	1080i	×	×	×	×	•	•	>	>				
	94	720P	×	×	×	×	•	•	•	<				
	59.	1080P	×	×	×	X	•	•	V	~				

Format Conversion I/O Grid

[○] Block Diagram for IQUDC30 Range

3G/HD/SD-SDI Up, Down and Cross Converter

Technical Specification cont...

Video Signal Outputs

SDI Outputs up to 5

Output standard 625(576)/25i, 525(480)/29i 720 50/59p, 1080 50/59i

1080 50/59p level A/B

Fiber Signal Output

Optical 3 GBit/s HD-SDI, 1.485 Gbit/s HD-SDI or 270 Mbit/s

Connector / Format LC singlemode Conforms to SMPTE 297-2006 Outputs Up to 2

*Note: Optical I/O and control dependant on type

of SFP module fitted

Control Interface

2 x Closing contact I/O interface (ST) (rear panel

dependant)

Conversion Functions

Up, down, and cross conversion Modes

Aspect ratio conversion synchronization Conversion processing Still process: Detects still images and applies

an aperture with full (progressive) vertical

frequency response

Enhanced still: Adds field motion detection to still process. Prevents artifacts on moving

repetitive patterns AFD (SMPTE 2016), VI (RP186), WSS (L23)

Aspect ratio conversion

(manual or auto)

SD input format Normal 4:3, Anamorphic 16:9, Letterbox 14:9,

Letterbox 16:9

Normal 4:3, Anamorphic 16:9, Letterbox 14:9, SD output format

Letterbox 16:9

Auto zoom On/Off Zoom +/- 20% Manual zoom

Metadata Closed caption CE608 <> CE708

Timecode conversions

Teletext subtitles WST/RDD8 conversion

Audio Functions

Embedded audio 16-channel embedded audio processing

PCM audio processing includes channel level gain and delay compensation, as well as channel level routing with L/R swap and phase

invert feature

Non-PCM processing features pair level routing and delay compensation. Dolby E data is passed with a delay to match the video and with co-timed audio frame drop or repeat

Embedded audio Enable/Blank

Embedded Audio Routing

Processed pair 1-8 Disembed 1-8

Output Channels 1-16 Processed pair 1-8, Tone, Silence

Processed Audio Control

Channels 1-16 Invert Phase

Pair 1 to 8 Gain L/R +18 dB to -18 dB in 0.1 dB steps Pair 1-8 Manual Delay -40 to +200 ms in 1 ms steps Global Manual Delay -40 to +200 ms in 1 ms steps

Dolby-E Dolby-E Auto

Alignment +/- 10 line offset in 1 line steps

Tone

Frequency 100Hz to 10kHz in 100Hz steps **Processing Functions**

Ancillary Data Pass/Strip On/Off Freeze Legalizer On/Off

Genlock Reference lock, Input lock (same format), Follow input (same frame rate), Free run

Memories 16 user memories Pattern Off, Black, Ramp, Bars On/Off, Scrolling Caption **Edit Caption** 19 characters available

Proc amp

+100 to -100 mV (0) in 0.8 mV steps Black Level: -6 dB to +6 dB (0) in 0.2 dB steps Contrast: -6 dB to +6 dB (0) in 0.2 dB steps Saturation: 0.4 to 1.7 (1) in 0.1 steps Y Gamma: YC Offset: -20 to 20 (0) in 2 Luma pixel steps

Note: Defaults shown in brackets

Enhancement

Nonlinear Enhancer Frequency Band Selection: Low, Med, High

Four preset enhancement modes: Low, Med,

High, Super

Manual enhancement mode with H Gain and

H Noise rejection levels

Conversion Aperture Vertical

Frequency Band Selection: Low, Med, High Five vertical preset enhancement levels: Soft 2,

Soft 1, Normal, Sharp 1, Sharp 2

Horizontal Five horizontal preset sharpness levels: Low 2,

Low 1, Normal, High 1, High 2

Five horizontal preset detail levels: Soft 2, Soft 1,

Normal, Sharp 1, Sharp 2

Other Controls

GPI input Low/High Select

Information Window

Factory Default

Black, Freeze, Pattern, User Memories 1-16 **GPI Output Source** Black, Freeze, Pattern

16 x Save, Recall, Rename User Memories Memory Naming User configurable naming of

memories 1 - 16

RollTrack Index Up to 50 RollTrack destinations Tx Laser Bias High Warning Optical Logaina* Tx Power Low Warning

Tx Power High Warning

Laser Wavelength Input 1 (2) Rx Power High Warning Input 1 (2) Rx Power Low Warning

Input 1 (2) Rx Power Measurement

Unused, Input Present (1&2, Fiber 1 & 2), Input RollTrack Sources Loss (1&2, Fiber 1 & 2), Reference OK & Loss

Video Input Status, Reference Status

Resets all module settings to

factory specified default values and clears memories

Resets all module settings to **Default Settings** factory specified defaults but does not clear

Module Information Reports following module information:

Software version, Serial number, Rear Panel ID,

Frame Slot

3G/HD/SD-SDI Up, Down and Cross Converter

Specifications

Electrical 3Gbit/s SDI, SMPTE 424M 1.5Gbit/s HD-SDI, SMPTE

292M 270 Mbit/s SDI, SMPTE 259M-C

Connector / Format BNC/75ohm panel jack on standard IQ

connector panel

Return loss >-15dB (270Mbit/s, 1.5Gbit/s) >-10dB (3Gbit/s)
Output Jitter SD-SDI 0.2 UI (10Hz) / 0.2 UI (1KHz), 3G/HD-SDI 1.0

UI (10Hz) / 0.2 UI (100KHz)

Reference Source External – HD Tri-Level / SD Bi-level / Input Video

syncs

Electrical Black (HD tri-level and SD bi-level) and Black Burst

(SD bi-level) SD bi-level – RS170A

HD Tr-level – SMPTE 240M and 274M

Connector / Format BNC/75 ohm panel jack on standard IQ

connector panel

Embedded audio handling

HD - 24-bit synchronous 48 kHz to SMPTE 299M,

SD - 20-bit synchronous 48 kHz to SMPTE 272M-A

Optical 1310 nm Tx

Wavelength 1310 nm Spectral width (FWHM) >1.5 nm (typ)

Output power 0 to -5 dBm typical (-2 dBm typical)

Extinction ratio >7.5:1 (typ)

Optical Rx

Input wavelength range Min. 1260 nm, Max. 1620 nm

Optical power input

range > -0 dBm, < -20 dBm

Link distance Up to 30 Km

Power Consumption

Module Power Consumption with Fiber

13W (A frames) 13PR (B frames)

Ordering Information

Order codes for IQH3B enclosures

IQUDC3000-1B3

Up, down and cross converter . 2 SDI inputs, external reference loop & enclosure reference inputs, 4 SDI outputs

IQUDC3001-1B3

Up, down and cross converter . 2 SDI inputs, 5 SDI outputs, 2 GPI/Os, reference inputs from enclosure

IQUDC3002-1B3

Up, down and cross converter . 2 SDI inputs, external reference input & enclosure reference inputs, 3 SDI outputs, single SFP cage

IQUDC3003-1B3

Up, down and cross converter . 2 SDI inputs, 4 SDI outputs, single SFP cage, reference inputs from enclosure

Order codes for IQH3A/1A enclosures

IQUDC3000-1A3

Up, down and cross converter . 2 SDI inputs, reference loop, 4 SDI outputs

IQUDC3002-1A3

Up, down and cross converter . 2 SDI inputs, reference input, 3 SDI outputs, single SFP cage $\,$

For more details on enclosure types please refer to datasheet IQH3B.

Software Options

IQOPTM-NR - Software option to add noise reduction

IQOPTM-SBK - Software option to add side-bar keying

IQOPTM-LC - Software option to upgrade with Linear frame rate conversion

Fiber SFP options

FC1-13T1 - Single 1310nm Tx

FC1-13T2 - Dual 1310nm Tx

FC1-15T1 - Single 1550nm Tx

FC1-15T2 - Dual 1550nm Tx

FC1-R1 - Single Rx

FC1-R2 - Dual Rx

FC1-13TR - Transceiver 1310nm/Rx

FC1-HDBT2 - HD-BNC Dual Tx

FC1-HDBR2 - HD-BNC Dual Rx

FC1-HDMI2 - HDMI Tx with 2m cable

CWDM Tx - Wavelengths available on request

Note: Fiber SFP type must be ordered in addition to the module.

3G/HD/SD-SDI Up, Down and Cross Converter with Synchronizer

The IQUDC10 provides multi-format conversion for 3Gbps SDI, and HD-SDI digital video signals. Using high quality motion adaptive de-interlacing and flexible scaling technology the IQUDC10 is a broadcast quality conversion module able to handle a wide variety of common applications such as up-conversion for SD content repurposing on HD channels, or downconversion to maintain SD output feeds.

IQUDC10 includes a frame synchronizer, capable of referencing to a SD bi-level or HD tri-level reference and a variable aspect ratio converter with reading and writing of WSS, VI and 2016 AFD signalling. Audio is also comprehensively handled with audio channel routing, delay adjustment and level controls. Video metadata such as timecode, SMPTE2020 Dolby, closed captions and teletext captions can also be passed through the module or processed according to the required output standard.

To allow the module to be further tailored to system requirements a series of hardware and software options is available to provide color correction for video, and advanced audio processing features such as Dolby E/D encoding or decoding, stereo to 5.1 upmixing and loudness processing using industry recognised technology from Linear Acoustic.

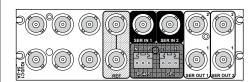
Features

- High quality up, down and cross conversion for SDI video inputs
- Dual SDI inputs with auto switching on pre-defined input errors
- Frame synchronizer with HD Tri-sync / SD Bi-Level Reference Input, input loss detection and video delay up to 21 frames at 1080, 44 frames at 720 and 122 frames at 625
- Aspect ratio conversion including 9 preset ARC maps, up to 22 ARC memories, selectable border color and pan, tilt, size, and input crop adjustments
- Aspect ratio control (signalling reading and writing) using ETSI WSS and AFD Video Index signaling (RP186, SMPTE 2016)
- Video proc. features include: gain, offset, hue, horizontal picture enhancement, RGB gamut legalization and noise reduction
- Metadata support Closed caption passing or processing for CEA608/708 and OP42/OP47/WST captions, and VITC or RP188 timecode translation
- In-built test pattern generator and 2 x 16 character caption generator
- Processed and reclocked signal paths allow the selected SDI input to be converted or passed through at the same format
- Processing for 16 channels of embedded audio present on the incoming SDI stream with no disturbance during video synchronizer frame wraps or drops
- Audio proc. features including: channel routing, gain, invert, fixed and tracking delays, mixing, synchronizer wrap/drop processing and eight internal tone generators
- Dolby E support Optional Dolby E/D decoding or encoding with both RS485 and SMPTE2020 metadata support, plus detection of PCM/non-PCM audio to SMPTE 337/338M, pair routing and Dolby E header alignment
- Advanced audio processing options from Linear Acoustic for stereo upmixing to 5.1 surround sound and loudness level measurement and control
- 16 x user memories and 2 GPI/O ports
- RollCall control and monitoring compatible with standard logging and reporting features
- RollTrack triggers available for detected module states including: PCM/non-PCM audio, input loss/freeze and reference loss

Why should you choose this module?

- High quality video conversion and frame synchronization allows fully flexible multi-format working and provides a future proof migration path as digital workflows evolve
- Comprehensive audio processing functions allow complete control over embedded audio signals for applications where channel routing or mixing is required
- Full RollCall and SNMP compatibility allows easy integration with SAM or third party network management systems providing an all-inclusive monitoring and control solution

Order codes



IQUDC1054-2A3, IQUDC1054-2B3

Up, down and cross converter . 2 SDI inputs, reference loop, 4 selectable main or bypassed SDI outputs, 2 GPI/Os

Hardware and Software Options

IQOPTA-DBD Hardware option to add a single Dolby E/D decoder

IQOPTA-DBE-D Hardware option to add a single Dolby D encoder

IQOPTA-DBE-E Hardware option to add a single Dolby E encoder

IQOPTA-LOUD51 Software option to add Linear Accoustic AeroMax 5.1 loudness processing

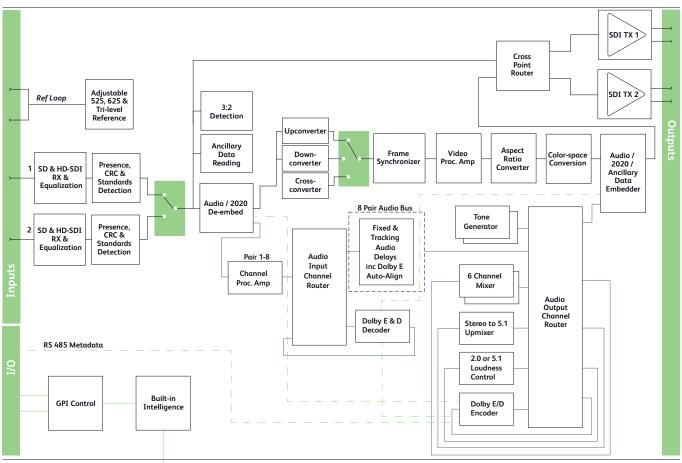
IQOPTA-LOUDA2 Software option to add first channel of Linear Accoustic AeroMax 2.0 loudness processing

IQOPTA-LOUDB2 Software option to add second channel of Linear Accoustic AeroMax 2.0 loudness processing

IQOPTA-UPMIX Software option to add Linear Acoustic UPMAX stereo to 5.1 upmixing

IQOPTA-CC Software option to add color correction

For more details on enclosure types please refer to Frames & Hardware section.



Network Intelligence, Control & Monitoring

Technical Specification

Inpu	ts &	. Ou	tputs
			. 10 0 . 0

Video Signal Inputs
SDI Inputs 2:

Input Cable Length Up to 80m Belden 1694A @ 3 Gbit/s

Up to 180m Belden 1694A @ 1.5 Gbit/s

>350m Belden 1694A @ 270 Mbit/s

Analog Reference 1 x Analog Reference with passive loop-through

Black (HD tri-level and SD bi-level) and Black

Burst (SD bi-level) SD bi-level – RS170A

HD Tri-level – SMPTE 240M, 274M and 296M

Video Signal Outputs

SDI Outputs x 4

Control Interface

GPI 2 x Closing contact I/O interface (ST)

Controls

Genlock & Video Delay

Genlock Mode Free-run, Lock to Reference, Lock to input

Genlock H-Phase \pm 1 H in pixel clock steps Genlock V-Phase \pm 1 F in 1 line steps

Video H-Delay

0 – 1 Line in pixel clock steps

Video V-Delay

0 – 1 Frame in 1 line steps

Ma	Map of input					Out	put			
t	0 00	itput	2	5	50		29.97		59.94	
s	tand	lards	576i	1080i	720P	1080P	480i	1080i	720P	1080P
	25	576i	>	>	V	>	×	×	×	×
		1080i	>	•	•	•	×	×	×	×
	20	720P	>	•	•	•	×	×	×	×
Input		1080P	>	•	•	•	×	×	×	×
=	26.	480i	×	×	×	X	>	•	•	•
	29.	1080i	×	×	×	×	>	•	•	•
	94	720P	×	×	×	×	>	•	•	•
	59.94	1080P	×	×	×	×	>	•	•	•

Format Conversion I/O Grid

[○] Block Diagram for IQUDC1054-2A3

3G/HD/SD-SDI Up, Down and Cross Converter with Synchronizer

Technical Specification cont...

Video Delay Frames 0 – 26 frames @ 1080 59p

0 – 21 frames @ 1080 50p 0 – 26 frames @ 1080 29i 0 – 21 frames @ 1080 25i 0 – 54 frames @ 720 59p 0 – 44 frames @ 720 50p 0 – 147 frames @ 525 29i

0 – 122 frames @ 625 25i

Dolby E auto line select Std, user select Dolby E auto align On/Off

Video Controls

Input Select Input 1, Input 2

Input Backup Enable On/Off

Priority None, Master (input 1), Backup (input 2)

Change-over Parameters Carrier Loss, Standard mismatch, CRC and ANC

Error, Embedded audio loss

Change-over Time Delay 0s to 10s Reversion Delay 0 to 100s

Up, Down, Cross Conversion

1080p, 1080i, 720p, SD

Default Video Output Type

Pattern, Freeze, Black

Pattern Select 100% Color Bars, 75% Color Bars, SMPTE Bars,

Tartan Bars, Black, Pluge, Ramp, H Sweep, Pulse

& Bar, Multi-burst

Output Routing Processed, Reclocked Bypass
Output Mode Input, Black, Freeze, Pattern
Colorimetry Auto, None, Rec601, BT709
H Enhance Frequency Off, Low, Medium, High

H Enhance Presets Low, Medium, High, Super, Custom

 Borders
 R/G/B 0-255 in steps of 1

 Border Adjust
 Left, Right, Top, Bottom

 RGB Legalizer
 700 mV, 721 mV, 735 mV, 746 mV

 Black Level
 ±200 mV in steps of 1 mV

Hue Adjust ±180° in steps of 1°
Master Video Gain +6 to -120 dB
Y-Gain +6 to -120 dB
Cb/Cr Gain +6 to -120 dB
Caption Enable On/Off
Edit Caption 16 characters
Caption Adjust X-Y Size & Position

Metadata support Closed Captions CC608-708 (compatibility

bytes), WST-OP47, VITC-ATC

Aspect Ratio Conversion

Signalling type WSS (ETSI or AFD), VI (SMPTE or AFD), SMPTE 2016

Select from 9 standard preset conversions:

Box 16:9 top > 16:9
4:3 box 14:9 top > 16:9
Box 16:9 > 16:9
Box 4:3 > 4:3
4:3 > box 16:9
16:9 > box 4:3
4:3 box 14:9 > 16:9
16:9 box 14:9 > 16:9

Display Memories 32 User configurable ARC display memories

 Size
 60% to 150% in 0.1% steps.

 Aspect
 60% to 200% in 0.1% steps.

 Pan / Tilt
 ±75% in 0.1% steps

 Input crop
 Left / Right / Top / Bottom

Audio Controls

Audio In - Embedded

Audio In-Disembed Pairs 1-8 Channel 1 – 16 Mute On/Off Channel 1 – 16 Polarity Inv

On/Off

Channel 1 – 16 Gain +12 dB to -80 dB in 0.1 dB steps

Pair 1 – 8 Stereo Link channel pairs

Audio Out - Embedded

Group 1 -4 Enable On/Off Audio Out-embed Pairs 1-8 Channel 1 – 16 Mute On/Off

Channel 1 – 16 Gain +12 dB to -80 dB in 0.1 dB steps

Pair 1 – 8 Stereo Link channel pairs

Audio Routing

Input routing Bus 1-8 Disembed 1-8, Dolby Decoder 1-5*

Output routing embed 1-8

Bus 1-8, Mixers 1-4, Downmixer 1-2, silence,

Tones 1-8, Upmix*/Loudness*, Dolby Encoder

1-5*

* indicates optional feature

Audio Setup Controls – Bus 1-8

Delay Add-In Bulk, RollTrack, current video

On/Off

Bulk Manual Delay -520ms to +2s in 0.17ms steps

Coarse Manual Pair Delay

±1.995s in 1ms steps

Fine Manual Delay ±5ms in 0.02ms steps

Fast or smooth delay limit

5ms to 80ms

Silence Detect
-2dBFS to -128dBFS in steps of 1dB
Signal Overload Detect
-1dBFS to -127dBFS in steps of 1dB
Warning Timer
1 to 20 seconds in steps of 1 second
Tone Frequency 1-8
100Hz to 16kHz in 100Hz steps

Dolby Decoder

Decoder Source Disembed 1-8

Detection Mode Auto, dolby E, Dolby D, Mute

AES Channel Select Channel 1, 2

PCM Latency Single Frame, Minimum

Dolby D listening mode Full, EX, 3 Stereo, Phantom, Stereo, Mono

Dolby D Dynamic Range Line, RF, Bypass

Metadata Program 1, 2

Input Metadata RS-485, SMPTE 2020

Dolby Encoder

Encoder Source Bus 1-8, Upmix*/Loudness*, Silence

Metadata Source Prog 1-8, Internal

Internal Metadata control

Program Descriptor, Dialog Norm, Audio Production information, Extended BSI1, BSI2, Internal Config, Bitstream Mode, RF Mode, Line Mode, Surround Mode, Mix Level (Surround, Centre, LtRt, LoRo), Internal Config setting (e.g.

5.1+2)

Mode Encode, Pass through
Bit Depth Dolby D - 32 bit, 16 bit

Dolby E - 20 bit, 16 bit

SRC Enable, Disable

Stream Number 0-6

3G/HD/SD-SDI Up, Down and Cross Converter with Synchronizer

Technical Specification cont...

Audio Mixers

Mixer Select 1-4, Downmix 1-2
Source select Bus 1-8, Silence, Tones 1-8
Source Gain 12dB to -80dB in 0.1dB steps

Mixer 1-4 invert On/Off Mixer 1-4, Downmix 1-2 Mute On/Off

Downmix Configuration LoRo, 4 level selections

Other Controls

GPI input High/Low Select

Input 1-2, Black, Freeze, Pattern, User Memories

1-16, ARC Display Memories 1-32

GPI Level Invert High/Low

GPI Output Source Current input OK, Input 1-2 OK, Input 1-2

Selected, Black, Freeze, Pattern, No User Memories Selected, User Memories 1-16, No ARC Display Memories Selected, ARC Display

Memories 1-32

RS-485 Port Output Dolby decoder, Output SMPTE 2020

Disembed, Input

SMPTE 2020 embedder Dolby decoder, RS-485 Port, SMPTE 2020

Disembed

User Memories Save/Recall/Rename

Memory Naming User configurable naming of Memories 1 – 16 Information Window Video Input Status, Audio Input Status, EDH/CRC

& ANC Status

EDH/CRC Reset Resets all EDH/CRC counts
RollTrack Index Allows up to 70 destinations

RollTrack Sources Unused, Video Delay, Audio Delay, Input

Present (1-2), Input Loss (1-2), Output Std, Input selected (1-2), Output Black, Freeze or Pattern on, Output Black, Freeze or Pattern off, Output Caption on, Output Caption off, Embedded Audio (Pairs 1-8) PCM, Embedded Audio (Pairs 1-8) Non-PCM, Embedded Audio (Pairs 1-8) Loss, Reference OK & Loss, Dolby Decoder Input Type, Encoder active/pass-through, Dolby

Metadata valid/missing

Factory Default Resets all module settings to factory specified

default values and clears memories

Default Settings Resets all module settings to factory specified

defaults but does not clear user memories Software reset of module

Restart Software reset of module Module Information Reports: Product Name

Software version, Serial number, Build number,

KOS version, PCB version, Licensed Options

Input Names 19 Character editable name

Specifications

Electrical 3Gbit/s SDI, SMPTE 424M 1.5Gbit/s HD-SDI, SMPTE

292M 270 Mbit/s SDI, SMPTE 259M-C / DVB-ASI

Connector / Format BNC/75ohm panel jack on standard IQ

connector panel

 Return loss
 >-15dB (270Mbit/s, 1.5Gbit/s) >-10dB (3Gbit/s)

 Output Jitter
 SD-SDI 0.2 UI (10Hz) / 0.2 UI (1KHz), 3G/HD-SDI 1.0

UI (10Hz) / 0.2 UI (100KHz)

Reference Source External – HD Tri-Level / SD Bi-level / Input Video

svncs

Electrical Black (HD tri-level and SD bi-level) and Black

Burst (SD bi-level)

SD bi-level – RS170A HD Tr-level – SMPTE 240M, 274M and 296M

Connector / Format BNC/75 ohm panel jack on standard IQ

connector panel

Analog Reference Return Loss

SD bi-level > 40 dB to 5.5 MHz, HD tri-level > 35

dB to 30 MHz

Video Standards 1125(1080)/50p, 1125(1080)/59p, 750(720)/50p,

750(720)/59p, 1125(1080)/25i, 1125(1080)/25p, 1125(1080)/25psf, 1125(1080)/29i, 625(576)/25i,

525(480)/29i

Embedded audio handling

HD - 24-bit synchronous 48 kHz to SMPTE 299M,

SD - 20-bit synchronous 48 kHz to SMPTE 272M-A

Power Consumption

Module Power Consumption

23.5 W Max (A Frames) 22 PR (B Frames)

Note: Dolby option adds 2.5W (PR)

3G/HD/SD-SDI Up, Down and Cross Converter with Sync and AES I/O

The IQUDC12 provides multi-format conversion and AES embedding and de-embedding for 3Gbps SDI, and HD-SDI digital video signals. Using high quality motion adaptive de-interlacing and flexible scaling technology the IQUDC12 is a broadcast quality conversion module able to handle a wide variety of common applications such as up-conversion for SD content repurposing on HD channels, or downconversion to maintain SD output feeds.

IQUDC12 includes a frame synchronizer, capable of referencing to a SD bi-level or HD tri-level reference and a variable aspect ratio converter with reading and writing of WSS, VI and 2016 AFD signalling. Both AES and embedded audio is also comprehensively handled with up to 8 AES inputs or outputs, audio channel routing, delay adjustment and level controls. Video metadata such as timecode, SMPTE2020 Dolby, closed captions and teletext captions can also be passed through the module or processed according to the required output standard.

To allow the module to be further tailored to system requirements a series of hardware and software options is available to provide color correction for video, and advanced audio processing features such as Dolby E/D encoding or decoding, stereo to 5.1 upmixing and loudness processing using industry recognised technology from Linear Acoustic.

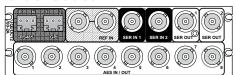
Features

- High quality up, down and cross conversion for SDI video inputs
- Dual SDI inputs with auto switching on pre-defined input errors
- Frame synchronizer with HD Tri-sync / SD Bi-Level Reference input, input loss detection and video delay up to 21 frames at 1080, 44 frames at 720 and 122 frames at 625
- Aspect ratio conversion including 9 preset ARC maps, up to 22 ARC memories, selectable border color and pan, tilt, size, and input crop adjustments
- Aspect ratio control (signalling reading and writing) using ETSI WSS and AFD Video Index signaling (RP186, SMPTE 2016)
- Video proc. features include: gain, offset, hue, horizontal picture enhancement, RGB gamut legalization and noise reduction
- Metadata support Closed caption passing or processing for CEA608/708 and OP42/OP47/WST captions, and VITC or RP188 timecode translation
- In-built test pattern generator and 2 x 16 character caption generator
- Processed and reclocked signal paths allow the selected SDI input to be converted or passed through at the same format
- Embed or de-embed AES audio to/from 3G/HD/SD-SDI video streams with channel-level control
- Processing for 16 channels of embedded audio present on the incoming SDI stream with no disturbance during video synchronizer frame wraps or drops
- Audio proc. features including: channel routing, gain, invert, fixed and tracking delays, mixing, synchronizer wrap/drop processing and eight internal tone generators
- Dolby E support Optional Dolby E/D decoding or encoding with both RS485 and SMPTE2020 metadata support, plus detection of PCM/non-PCM audio to SMPTE 337/338M, pair routing and Dolby E header alignment
- Advanced audio processing options from Linear Acoustic for stereo upmixing to 5.1 surround sound and loudness level measurement and control
- 16 x user memories and 2 GPI/O ports
- RollCall control and monitoring compatible with RollTrack triggers, standard logging and reporting features

Why should you choose this module?

- High quality video conversion and frame synchronization allows fully flexible multi-format working and provides a future proof migration path as digital workflows evolve
- Comprehensive audio processing functions allow complete control over embedded audio signals for applications where channel routing or mixing is required
- Full RollCall and SNMP compatibility allows easy integration with SAM or third party network management systems providing an all-inclusive monitoring and control solution

Order codes



IQUDC1200-2A3, IQUDC1200-2B3

Up, down and cross converter with AES I/O . 2 SDI inputs, reference loop, 4 selectable main or bypassed SDI outputs, 8 unbalanced AES I/O, 2 GPI/Os



IQUDC1201-2A3, IQUDC1201-2B3

Up, down and cross converter with AES I/O . 2 SDI inputs, reference loop, 4 selectable main or bypassed SDI outputs, 4 balanced AES Inputs, 4 balanced AES outputs, 2 GPI/Os

Hardware* and Software Options

IQOPTA-DBD Hardware option to add a single channel of Dolby E/D decoding

IQOPTA-DBE-D Hardware option to add a single channel of Dolby D encoding

IQOPTA-DBE-E Hardware option to add a single channel of Dolby E encoding

IQOPTA-LOUD51 Software option to add Linear Accoustic AeroMax 5.1 loudness processing

IQOPTA-LOUDA2 Software option to add first channel of Linear Accoustic AeroMax 2.0 loudness processing

IQOPTA-LOUDB2 Software option to add second channel of Linear Accoustic AeroMax 2.0 loudness processing

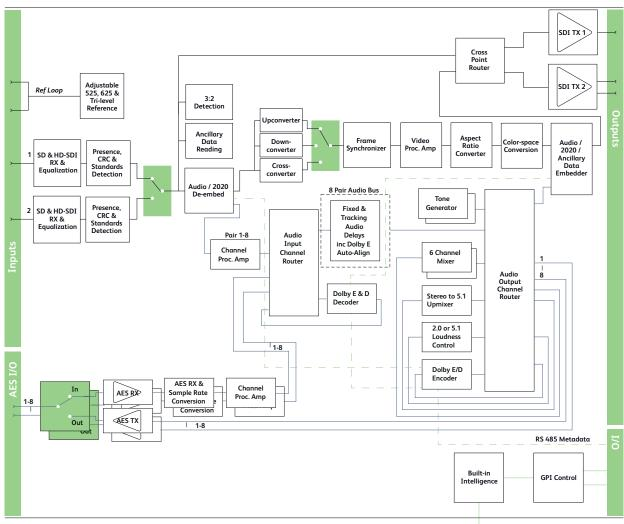
IQOPTA-UPMIX Software option to add Linear Acoustic UPMAX stereo to 5.1 upmixing

IQOPTA-CC Software option to add color correction

For more details on enclosure types please refer to Frames & Hardware section.

*Note: Hardware options available for IQH3B frame only.

3G/HD/SD-SDI Up, Down and Cross Converter with Sync and AES I/O



Block Diagram for IQUDC1200-2A3

Network Intelligence, Control & Monitoring

Technical Specification

Video Signal Inputs

SDI Inputs 2x

Input Cable Length Up to 80m Belden 1694A @ 3 Gbit/s

Up to 180m Belden 1694A @ 1.5 Gbit/s >350m Belden 1694A @ 270 Mbit/s

Analog Reference 1 x Analog Reference with passive loop-through

Black (HD tri-level and SD bi-level) and Black

Burst (SD bi-level) SD bi-level – RS170A

HD Tri-level – SMPTE 240M, 274M and 296M

Video Signal Outputs

SDI Outputs x

Audio Signal Inputs/Outputs (unbalanced AES)

AES/EBU, AC3, Dolby E Audio I/O (software selectable)

8 Unbalanced (BNC)

Balanced audio inputs

4 AES (Screw terminal connectors (ST))

Balanced audio outputs

4 AES (ST)

Control Interface

GPI 2 x Closing contact I/O interface (ST)

M	ар о	f input				Out	put			
t	0 00	itput		5	50		29.97		59.94	
s	standards		576i	1080i	720P	1080P	480i	1080i	720P	1080P
	25	576i	•	•	•	•	×	×	×	×
	2	1080i	>	>	•	>	×	×	×	×
	20	720P	>	>	•	~	×	×	×	×
Input		1080P	>	>	>	>	×	×	×	×
=	-26	480i	×	×	×	×	>	•	>	•
	29	1080i	×	×	×	×	>	•	>	•
	94	720P	×	×	×	×	>	•	•	•
	53	1080P	×	×	×	×	>	•	•	•

Format Conversion I/O Grid

3G/HD/SD-SDI Up, Down and Cross Converter with Sync and AES I/O

Technical Specification cont...

Genlock & Video Delay

Genlock Mode Free-run, Lock to Reference, Lock to input

Genlock H-Phase ± 1 H in pixel clock steps Genlock V-Phase ± 1 Fin 1 line steps

0 – 1 Line in pixel clock steps Video H-Delay Video V-Delay 0-1 Frame in 1 line steps Video Delay Frames 0-26 frames @ 1080 59p

> 0-26 frames @ 1080 29i 0-21 frames @ 1080 25i 0-54 frames @ 720 59p 0 - 44 frames @ 720 50p 0 - 147 frames @ 525 29i 0 - 122 frames @ 625 25i

> 0-21 frames @ 1080 50p

Dolby E auto line select Std. user select

Dolby Eauto align On/Off

Video Controls

Input Select Input 1, Input 2

Input Backup Enable On/Off

None, Master (input 1), Backup (input 2) Priority Change-over Parameters Carrier Loss, Standard mismatch, CRC and ANC

Error, Embedded audio loss

Change-over Time Delay 0s to 10s Reversion Delay 0 to 100s

Up, Down, Cross Conversion

1080p, 1080i, 720p, SD Default Video Output Type

Pattern, Freeze, Black

Pattern Select 100% Color Bars, 75% Color Bars, SMPTE Bars,

Tartan Bars, Black, Pluge, Ramp, H Sweep, Pulse

& Bar. Multi-burst

Output Routing Processed, Reclocked Bypass Output Mode Input, Black, Freeze, Pattern Colorimetry Auto, None, Rec601, BT709 H Enhance Frequency Off, Low, Medium, High

H Enhance Presets Low, Medium, High, Super, Custom

R/G/B 0-255 in steps of 1 **Borders** Border Adjust Left, Right, Top, Bottom **RGB** Legalizer 700 mV, 721 mV, 735 mV, 746 mV Black Level ±200 mV in steps of 1 mV

±180° in steps of 1° **Hue Adjust** Master Video Gain +6 to -120 dB Y-Gain +6 to -120 dB Cb/Cr Gain +6 to -120 dB Caption Enable On/Off **Edit Caption** 16 characters Caption Adjust X-Y Size & Position

Metadata support Closed Captions CC608-708 (compatibility

bytes), WST-OP47, VITC-ATC

Aspect Ratio Conversion

WSS (ETSI or AFD), VI (SMPTE or AFD), SMPTE 2016 Signalling type

Select from 9 standard preset conversions:

Full Frame Box 16:9 top > 16:9 4:3 box 14:9 top > 16:9 Box 16:9 > 16:9 Box 4:3 > 4:34:3 > box 16:9 16:9 > box 4:3 4:3 box 14:9 > 16:9

16:9 box 14:9 > 4:3

Display Memories 32 User configurable ARC display memories

Size 60% to 150% in 0.1% steps. Aspect 60% to 200% in 0.1% steps. Pan / Tilt ±75% in 0.1% steps Left / Right / Top / Bottom Input crop

Audio Controls Audio In - Embedded

Audio In-Disembed Pairs 1-8 Channel 1 – 16 Mute On/Off Channel 1 – 16 Polarity Inv

On/Off

Channel 1 - 16 Gain +12 dB to -80 dB in 0.1 dB steps

Link channel pairs Pair 1 – 8 Stereo

Audio Out - Embedded

Group 1 -4 Enable On/Off Audio Out-embed Pairs 1-8 Channel 1 - 16 Mute On/Off

Channel 1 - 16 Gain +12 dB to -80 dB in 0.1 dB steps

Pair 1 – 8 Stereo Link channel pairs

Audio In/Out - AES

AES 1 - 8 Select Input/Output (unbalanced version only)

Channel 1 – 16 Mute On/Off

Channel 1 – 16 Polarity Inv

On/Off (input only)

Channel 1 - 16 Gain +12 dB to -80 dB in 0.1 dB steps

AES 1 - 8 Stereo Link channel pairs

Audio Routing

Input routing Bus 1-8 Disembed 1-8, AES input 1-8, Dolby Decoder

Output routing embed 1-8

Bus 1-8, Mixers 1-4, Downmixer 1-2, silence,

Tones 1-8, Upmix*/Loudness*, Dolby Encoder

Output routing AES 1-8 Bus 1-8, Mixers 1-4, Downmixer 1-2, silence,

Tones 1-8, Upmix*/Loudness*, Dolby Encoder

* indicates optional feature

Audio Setup Controls - Bus 1-8 Delay Add-In Bulk, RollTrack, current video

On/Off

Bulk Manual Delay -520ms to +2s in 0.17ms steps

Coarse Manual Pair Delay

±1.995s in 1ms steps Fine Manual Delay ±5ms in 0.02ms steps

Fast or smooth delay limit

5ms to 80ms

Silence Detect -2dBFS to -128dBFS in steps of 1dB Signal Overload Detect -1dBFS to -127dBFS in steps of 1dB 1 to 20 seconds in steps of 1 second Warning Timer Tone Frequency 1-8 100Hz to 16kHz in 100Hz steps

Dolby Decoder

Decoder Source Disembed 1-8

Detection Mode Auto, dolby E, Dolby D, Mute

AES Channel Select Channel 1.2

PCM Latency Single Frame, Minimum

Dolby D listening mode Full, EX, 3 Stereo, Phantom, Stereo, Mono

Dolby D Dynamic Range Line, RF, Bypass

Metadata Program 1.2

Input Metadata RS-485, SMPTE 2020

Dolby Encoder

Encoder Source Bus 1-8, Upmix*/Loudness*, Silence

Prog 1-8, Internal Metadata Source

Internal Metadata control

Program Descriptor, Dialog Norm, Audio Production information, Extended BSI1, BSI2, Internal Config, Bitstream Mode, RF Mode, Line Mode, Surround Mode, Mix Level (Surround, Centre, LtRt, LoRo), Internal Config setting (e.g.

Mode Encode, Pass through Dolby D - 32 bit, 16 bit Dolby E - 20 bit, 16 bit Bit Depth

SRC Enable, Disable

Stream Number 0-6

3G/HD/SD-SDI Up, Down and Cross Converter with Sync and AES I/O

Technical Specification cont...

Audio Mixers

Mixer Select 1-4, Downmix 1 -2 Source select Bus 1-8, Silence, Tones 1-8 12dB to -80dB in 0.1dB steps Source Gain

Mixer 1-4 invert On/Off Mixer 1-4, Downmix 1-2 Mute On/Off

Downmix Configuration LoRo, 4 level selections

Other Controls

GPI input High/Low Select

Input 1-2, Black, Freeze, Pattern, User Memories

1-16, ARC Display Memories 1-32

GPI Level Invert High/Low

GPI Output Source Current input OK, Input 1-2 OK, Input 1-2

> Selected, Black, Freeze, Pattern, No User Memories Selected, User Memories 1-16, No ARC Display Memories Selected, ARC Display

Memories 1-32

RS-485 Port Output Dolby decoder, Output SMPTE 2020

Disembed, Input

SMPTE 2020 embedder Dolby decoder, RS-485 Port, SMPTE 2020

Disembed

User Memories Save/Recall/Rename

Memory Naming User configurable naming of Memories 1 – 16 Information Window

Video Input Status, Audio Input Status, EDH/CRC

& ANC Status

EDH/CRC Reset Resets all EDH/CRC counts RollTrack Index Allows up to 70 destinations

RollTrack Sources Unused, Video Delay, Audio Delay, Input

Present (1-2), Input Loss (1-2), Output Std, Input selected (1-2), Output Black, Freeze or Pattern on, Output Black, Freeze or Pattern off, Output Caption on, Output Caption off, Embedded Audio (Pairs 1-8) PCM, Embedded Audio (Pairs 1-8) Non-PCM, Embedded Audio (Pairs 1-8) Loss, Reference OK & Loss, Dolby Decoder Input

Type, Encoder active/pass-through, Dolby

Metadata valid/missing

Factory Default Resets all module settings to factory specified

default values and clears memories

Default Settings Resets all module settings to factory specified

defaults but does not clear user memories

Restart Software reset of module

Module Information Reports: Product Name

Software version, Serial number, Build number,

KOS version, PCB version, Licensed Options

Input Names 19 Character editable name Specifications

Electrical 3Gbit/s SDI, SMPTE 424M 1.5Gbit/s HD-SDI, SMPTE

292M 270 Mbit/s SDI, SMPTE 259M-C / DVB-ASI

Connector / Format BNC/75ohm panel jack on standard IQ

connector panel

>-15dB (270Mbit/s, 1.5Gbit/s) >-10dB (3Gbit/s) Return loss Output Jitter SD-SDI 0.2 UI (10Hz) / 0.2 UI (1KHz), 3G/HD-SDI 1.0

UI (10Hz) / 0.2 UI (100KHz)

Reference Source External - HD Tri-Level / SD Bi-level / Input Video

Flectrical Black (HD tri-level and SD bi-level) and Black

Burst (SD bi-level) SD bi-level – RS170A

HD Tr-level - SMPTE 240M, 274M and 296M

BNC/75 ohm panel jack on standard IQ Connector / Format

connector panel

Analog Reference Return Loss

SD bi-level > 40 dB to 5.5 MHz, HD tri-level > 35

dB to 30 MHz

1125(1080)/50p, 1125(1080)/59p, 750(720)/50p, Video Standards

750(720)/59p, 1125(1080)/25i, 1125(1080)/25p, 1125(1080)/25psf, 1125(1080)/29i, 625(576)/25i,

525(480)/29i

Embedded audio handling

HD - 24-bit synchronous 48 kHz to SMPTE 299M,

SD - 20-bit synchronous 48 kHz to SMPTE 272M-A

Digital Audio Input (Unbalanced) Connector/Format BNC

25 – 96 kHz (48 kHz for Reference) Sample Frequency

Input Cable Length >500 m of RG59 cable

Impedance 75 Ohms

48 kHz frame locked to 48 kHz AES/EBU **Output Sampling**

Reference in AES lock mode

Digital Audio Output (Unbalanced)

Connector/Format BNC

Level 1 V p-p typical into 75 Ohms

AES3-1992, SMPTE 272M A-1994, SMPTE 299M Standard

Digital Audio Input (Balanced)

Connector/Format

25 - 96 kHz (48 kHz for Sample Frequency

Reference)

Input Cable Length >150 m of AES3 cable

110 Ohms Impedance

Output Sampling 48 kHz frame locked to 48 kHz AES/EBU

Reference in AES lock mode

Digital Audio Output (Balanced) 25 W D

Connector/Format 3 V p-p typical into 110 Ohms Level

Standard AES3, SMPTE 272M-A-1994,

SMPTE 299M

Power Consumption

Module Power Consumption

34W (A frames) 31PR (B Frames)

Dolby options are only available for IQH3B

frame and add 3.75 PR

Dual Channel 3G/HD/SD-SDI Up, Down and Cross Converter

The IQUDC31 provides two channels of multi-rate format conversion for 3G/HD/SD-SDI digital video signals. Using high quality motion adaptive de-interlacing and flexible scaling technology the IQUDC31 is a broadcast quality conversion module ideal for space constrained installations, or for applications requiring simultaneous HD and SD output feeds.

IQUDC31 includes frame synchronizers, capable of referencing to a SD bi-level or HD tri-level reference and independent variable aspect ratio converters with frame accurate reading and writing of WSS, VI and 2016 AFD signalling. Audio handling includes audio channel routing, delay adjustment and level controls. Video metadata such as timecode, closed captions and teletext captions can also be passed through the module or processed according to the required output standard.

To allow the module to be further tailored to system requirements software options are available to provide noise reduction and side-bar keying, and versions are available with SFP cages enabling fiber conversion, or additional electrical outputs on HD-BNCs.

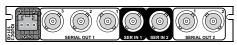
Features

- High quality up, down and cross conversion for SDI video inputs including conversion aperture control
- Frame synchronizer with HD Tri-sync / SD Bi-Level Reference Input and input loss detection
- Aspect ratio conversion including preset ARC maps relative to conversion modes, selectable pan, tilt, aspect, size, and output crop adjustments
- Aspect ratio control (signalling reading and writing) using ETSI WSS and AFD Video Index signaling (RP186, SMPTE 2016)
- Video proc. features include: gain, offset, hue, horizontal and vertical picture enhancement, and RGB gamut legalization
- Metadata support Closed caption passing or processing for CEA608/708, and WST/OP42 and OP47 teletext captions, and VITC or SMPTE12M timecode translation
- In-built test pattern generator and 19 character scrolling caption generator
- Additional processing options including; noise reduction (adaptive spatial and recursive), side-bar keying and linear frame rate conversion
- Processing for 16 channels of embedded audio present on the incoming SDI stream with no disturbance during video synchronizer frame wraps or drops
- Audio proc. features including: channel routing, gain, invert, delay and tone generator
- Non-PCM processing features pair level routing and delay compensation. Dolby-E data is passed with a delay to match the video and with co-timed audio frame drop or repeat
- Dolby E support Detection of PCM/non-PCM audio to SMPTE 337/338M, pair routing and Dolby E header re-alignment
- Integrated Fiber I/O support via SFP module
- 16 x user memories and 2 GPI/O ports
- RollCall control and monitoring compatible with standard logging and reporting features
- RollTrack triggers available for detected module states including: Input loss and reference loss

Why should you choose this module?

- With it's ability to provide outputs of different formats at independent aspect ratios, coupled with high quality video conversion and metadata handling, IQUDC31 allows fully flexible multi-format working in a compact and cost effective package
- Comprehensive audio processing functions allow complete control over embedded audio signals for applications where channel routing, gain control or delay is required
- Full RollCall and SNMP compatibility allows easy integration with SAM or third party network management systems providing an all-inclusive monitoring and control solution

Inputs & Outputs - IQH3B enclosures



IQUDC3101-1B3



IQUDC3103-1B3



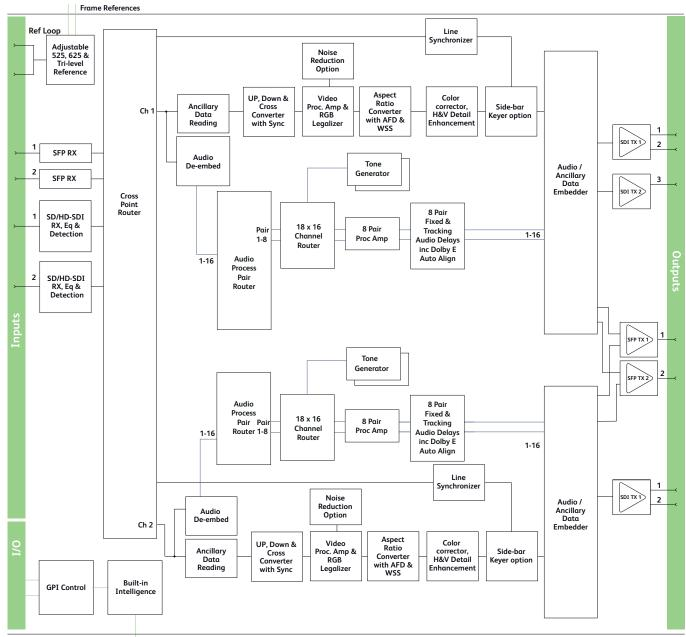
IQUDC3100-1B3



IQUDC3102-1B3

For more details on enclosure types please refer to datasheet IQH3B.

Dual Channel 3G/HD/SD-SDI Up, Down and Cross Converter



Network Intelligence, Control & Monitoring

Block Diagram for IQUDC31 Range

Technical Specification

Inputs & Outputs

Video Signal Inputs

SDI Inputs 2

Input Cable Length Up to 80m Belden 1694A @ 3 Gbit/s
Up to 120m Belden 1694A @ 1.5 Gbit/s

100m typical (with output set to 1080p rates),

Belden 1694A @ 270 Mbit/s

Input Standard (auto detect)

625(576)/25i, 525(480)/29i 720 50/59p1080 50/59i 1080 50/59p level A/B 1080 25/29psf

1080 25/

Analog Reference 1 x Analog Reference with passive loop-through

Black (HD tri-level and SD bi-level) and Black

Burst (SD bi-level) SD bi-level – RS170A

HD Tri-level – SMPTE 240M, 274M

Note: Number of inputs and outputs depends on SFP and rear panel type

Map of input		Output								
to output		25		50		29.97		59.94		
s	tand	lards	576i	1080i	720P	1080P	480i	1080i	720P	1080P
	25	576i	>	•	>	•	×	×	×	×
	2	1080i	>	>	>	>	×	×	×	×
	20	720P	>	>	>	~	×	×	×	×
Input		1080P	>	>	>	>	×	×	×	×
	29.97	480i	×	×	×	×	>	•	•	•
		1080i	×	×	×	×	>	•	>	•
	59.94	720P	×	×	×	×	>	•	•	•
		1080P	×	×	×	×	•	•	•	•

Format Conversion I/O Grid

Dual Channel 3G/HD/SD-SDI Up, Down and Cross Converter

Technical Specification cont...

Fiber Signal Input

Inputs Up to 2

3 GBit/s HD-SDI, 1.485 GBit/s HD-SDI or 270 Mbit/s Optical

SD-SDI

Connector / Format LC singlemode Standard SMPTE 297-2006

Video Signal Outputs

up to 5 (3 from Channel 1, 2 from Channel 2) SDI Outputs

Output standard 625(576)/25i, 525(480)/29i 720 50/59p, 1080 50/59i 1080 50/59p level A/B

Fiber Signal Output

Optical 3 GBit/s HD-SDI, 1.485 Gbit/s HD-SDI or 270 Mbit/s

SD-SDI

Connector / Format LC singlemode SMPTE 297-2006 Conforms to **Outputs** Up to 2

*Note: Optical I/O and control dependant on type

of SFP module fitted

Control Interface

2 x Closing contact I/O interface (ST) (rear panel **GPI**

dependant)

Conversion Functions (per channel)

Up, down, and cross conversion Modes

Aspect ratio conversion synchronization

Conversion processing Still process: Detects still images and applies

an aperture with full (progressive) vertical

frequency response

Enhanced still: Adds field motion detection

to still process. Prevents artifacts on moving

repetitive patterns

Aspect ratio conversion

AFD (SMPTE 2016), VI (RP186), WSS (L23)

(manual or auto)

SD input format Normal 4:3, Anamorphic 16:9, Letterbox 14:9,

Letterbox 16:9

SD output format Normal 4:3, Anamorphic 16:9, Letterbox 14:9,

Letterbox 16:9

Closed caption CE608 <> CE708 Metadata

Timecode conversions

Teletext subtitles WST/RDD8 conversion

Audio Functions (per channel)

Embedded audio 16-channel embedded audio processina

PCM audio processing includes channel level gain and delay compensation, as well as channel level routing with L/R swap and phase

invert feature

Non-PCM processing features pair level routing and delay compensation. Dolby E data is passed with a delay to match the video and with co-timed audio frame drop or repeat

Embedded audio Enable/Blank

Embedded Audio Routing

Processed pair 1-8 Disembed 1-8

Output Channels 1-16 Processed pair 1-8, Tone, Silence

Processed Audio Control

Invert Phase Channels 1-16

Pair 1 to 8 Gain L/R +18 dB to -18 dB in 0.1 dB steps Pair 1-8 Manual Delay -40 to +200 ms in 1 ms steps -40 to +200 ms in 1 ms steps Global Manual Delay

Dolby-E Dolby-E Auto

Alignment +/- 10 line offset in 1 line steps

Tone

Frequency 100Hz to 10kHz in 100Hz steps

Processing Functions (per channel) Ancillary Data Pass/Strip On/Off Freeze Legalizer On/Off

Genlock Reference lock, Input lock (same format),

Free run

Pattern Off, Black, Ramp, Bars Caption On/Off, Scrollina 19 characters available **Edit Caption**

Proc amp

Black Level: +100 to -100 mV (0) in 0.8 mV steps -6 dB to +6 dB (0) in 0.2 dB steps Contrast: -6 dB to +6 dB (0) in 0.2 dB steps Saturation: Y Gamma: 0.4 to 1.7 (1) in 0.1 steps YC Offset: -20 to 20 (0) in 2 Luma pixel steps

Note: Defaults shown in brackets

Enhancement

Nonlinear Enhancer Frequency Band Selection: Low, Med, High

Four preset enhancement modes: Low, Med,

High, Super

Manual enhancement mode with H Gain and

H Noise rejection levels

Conversion Aperture

Vertical Frequency Band Selection: Low, Med, High

Five vertical preset enhancement levels: Soft 2,

Soft 1, Normal, Sharp 1, Sharp 2

Horizontal Five horizontal preset sharpness levels: Low 2,

Low 1, Normal, High 1, High 2

Five horizontal preset detail levels: Soft 2, Soft 1,

Normal, Sharp 1, Sharp 2

Other Controls

Laser Wavelength

RollTrack Sources

Factory Default

Default Settings

GPI input Low/High Select

Black, Freeze, Pattern, User Memories 1-16 **GPI** Output Source Black, Freeze, Pattern

User Memories 16 x Save Recall Rename Memory Naming User configurable naming of

memories 1 - 16

Up to 50 RollTrack destinations RollTrack Index Optical Logging* Tx Laser Bias High Warning Tx Power Low Warning Tx Power High Warning

Input 1 (2) Rx Power High Warning

Input 1 (2) Rx Power Low Warning

Input 1 (2) Rx Power Measurement Unused, Input Present (1&2, Fiber 1 & 2), Input

Loss (1&2, Fiber 1 & 2), Reference OK & Loss Information Window Video Input Status, Reference Status

Resets all module settings to

factory specified default values and clears

memories

Resets all module settings to

factory specified defaults but does not clear

memories

Module Information Reports following module information:

Software version, Serial number, Rear Panel ID,

Frame Slot

Dual Channel 3G/HD/SD-SDI Up, Down and Cross Converter

Technical Specification cont...

Specifications

Electrical 3Gbit/s SDI, SMPTE 424M 1.5Gbit/s HD-SDI, SMPTE

292M 270 Mbit/s SDI, SMPTE 259M-C

Connector / Format BNC/75ohm panel jack on standard IQ

connector panel

 Return loss
 >-15dB (270Mbit/s, 1.5Gbit/s) >-10dB (3Gbit/s)

 Output Jitter
 SD-SDI 0.2 UI (10Hz) / 0.2 UI (1KHz), 3G/HD-SDI 1.0

UI (10Hz) / 0.2 UI (100KHz)

Reference Source External – HD Tri-Level / SD Bi-level / Input Video

syncs

Electrical Black (HD tri-level and SD bi-level) and Black Burst

(SD bi-level)

SD bi-level - RS170A

HD Tr-level – SMPTE 240M and 274M
Connector / Format BNC/75 ohm panel jack on standard IQ

connector panel

Optical 1310 nm Tx

Wavelength 1310 nm Spectral width (FWHM) >1.5 nm (typ)

Output power 0 to -5 dBm typical (-2 dBm typical)

Extinction ratio >7.5:1 (typ)

Optical Rx

Input wavelength range Min. 1260 nm, Max. 1620 nm

Optical power input

range > -0 dBm, < -20 dBm

Embedded audio handling

HD - 24-bit synchronous 48 kHz to SMPTE 299M, SD - 20-bit synchronous 48 kHz to SMPTE 272M-A

Power Consumption

Module Power Consumption with Fiber

16PR (B frames)

Ordering Information

Order codes for IQH3B enclosures

IQUDC3100-1B3

Dual channel up, down and cross converter. 2 SDI inputs, external reference loop & enclosure reference inputs, 4 SDI outputs

IQUDC3101-1B3

Dual channel up, down and cross converter. 2 SDI inputs, 5 SDI outputs, 2 GPI/Os, reference inputs from enclosure

IQUDC3102-1B3

Dual channel up, down and cross converter. 2 SDI inputs, external reference input & enclosure reference inputs, 3 SDI outputs, single SFP cage

IQUDC3103-1B3

Dual channel up, down and cross converter. 2 SDI inputs, 4 SDI outputs, single SFP cage, reference inputs from enclosure

For more details on enclosure types please refer to datasheet IQH3B

Software Options

IQOPTM-2NR - Software option to add noise reduction on both processing channels

IQOPTM-2SBK - Software option to add side-bar keying on both processing channels

IQOPTM-LC - Software option to upgrade with Linear frame rate conversion

SFP options

FC1-13T1 - Single 1310nm fiber Tx

FC1-13T2 - Dual 1310nm fiber Tx

FC1-15T1 - Single 1550nm fiber Tx

FC1-15T2 - Dual 1550nm fiber Tx

FC1-R1 - Single fiber Rx

FC1-R2 - Dual fiber Rx

FC1-13TR - Fiber transceiver 1310nmTx/Rx

FC1-HDBT2 - HD-BNC Dual Tx

FC1-HDBR2 - HD-BNC Dual Rx

Fiber CWDM Tx - Wavelengths available on request

Note: SFP type must be ordered in addition to the module.

3G/HD/SD-SDI Up, Down and Cross Converter with AES I/O

The IQUDC32 provides multi-rate format conversion and AES embedding and de-embedding for 3G/HD/SD-SDI signals. Using high quality motion adaptive de-interlacing and flexible scaling technology the IQUDC32 is a broadcast quality conversion module able to handle a wide variety of common applications such as up-conversion for SD content repurposing on HD channels, or downconversion to maintain SD output feeds.

IQUDC32 includes a frame synchronizer, capable of referencing to a SD bi-level or HD tri-level reference and a variable aspect ratio converter with reading and writing of WSS, VI and 2016 AFD signalling. Audio handling includes 8 user configurable AES inputs or outputs, audio channel routing, delay adjustment and level controls. Video metadata such as timecode, closed captions and teletext captions can also be passed through the module or processed according to the required output standard.

To allow the module to be further tailored to system requirements software options are available to provide noise reduction and side-bar keying, and versions are available with SFP cages enabling fiber conversion or additional electrical outputs on HD-BNCs.

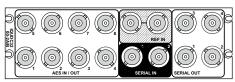
Features

- High quality up, down and cross conversion including conversion aperture control
- Frame synchronizer with HD Tri-sync / SD Bi-Level Reference Input and input loss detection
- Aspect ratio conversion including preset ARC maps relative to conversion modes, selectable pan, tilt, aspect, size, and output crop adjustments
- Aspect ratio control (signalling reading and writing) using ETSI WSS and AFD Video Index signaling (RP186, SMPTE 2016)
- Video proc. features include: gain, offset, hue, horizontal and vertical picture enhancement, and RGB gamut legalization
- Metadata support Closed caption passing or processing for CEA608/708 and OP42/OP47/WST captions, VITC or SMPTE12M timecode translation, and Ancillary data bridge for 7 blocks of ANC data passing
- Additional processing options including; noise reduction (adaptive spatial and recursive), side-bar keying and linear frame rate conversion
- 8 AES audio I/O, balanced or unbalanced, available to/from any processed internal pair, and audio proc. features including: channel routing, gain, invert, delay and eight internal tone generators
- Processing for 16 channels of embedded audio present on the incoming SDI stream with no disturbance during video synchronizer frame wraps or drops
- Non-PCM processing features pair level routing and delay compensation. Dolby-E data is passed with a delay to match the video and with co-timed audio frame drop or repeat
- Dolby E support Detection of PCM/non-PCM audio to SMPTE 337/338M, pair routing and Dolby E header re-alignment
- In-built test pattern generator and 19 character scrolling caption generator
- Integrated Fiber I/O support via SFP module
- 16 x user memories and 2 GPI/O ports


Why should you choose this module?

- High quality video conversion and frame synchronization allows fully flexible multi-format working and provides a future proof migration path as digital workflows evolve
- Comprehensive audio I/O and processing allows complete control over audio signals for embedding and de-embedding, and where channel routing, gain control or delay is required
- Full RollCall and SNMP compatibility allows easy integration with SAM or third party network management systems providing an all-inclusive monitoring and control solution

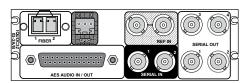
Inputs & Outputs - IQH3A/1A/3B enclosures



IQUDC3200-2A3. IQUDC3200-2B3



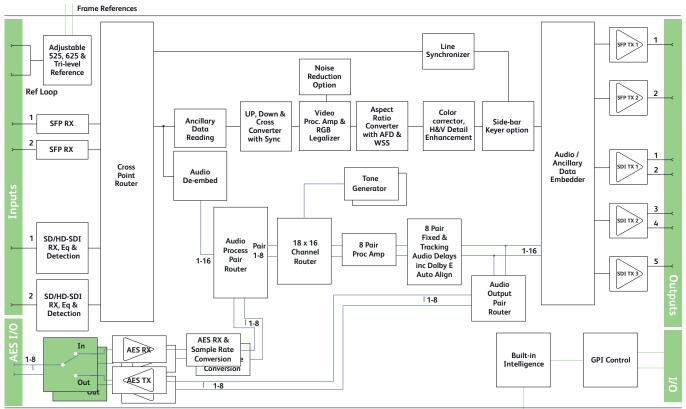
IQUDC3202-2A3, IQUDC3202-2B3



IQUDC3203-2A3, IQUDC3203-2B3

For more details on enclosure types please refer to datasheet IQH3B.

3G/HD/SD-SDI Up, Down and Cross Converter with AES I/O



Note: Number of inputs and outputs depends on SFP and rear panel type

Block Diagram for IQUDC32 Range

Network Intelligence, Control & Monitoring

Technical Specification

Inputs & Outputs

Video Signal Inputs

SDI Inputs 2x

Input Cable Length Up to 80m Belden 1694A @ 3 Gbit/s Up to 120m Belden 1694A @ 1.5 Gbit/s

100m typical (with output set to 1080p rates), Belden 1694A @ 270 Mbit/s

Input Standard (auto detect)

625(576)/25i, 525(480)/29i 720 50/59p1080 50/59i 1080 50/59p level A/B 1080 25/29psf

Analog Reference 1 x Analog Ref

eference 1 x Analog Reference with passive loop-through

Black (HD tri-level and SD bi-level) and Black Burst (SD bi-level)

SD bi-level – RS170A

HD Tri-level - SMPTE 240M, 274M

Fiber Signal Input

Inputs Up to 2

Optical 3 GBit/s HD-SDI, 1.485 GBit/s HD-SDI or 270 Mbit/s

SD-SDI

Connector / Format LC singlemode Standard SMPTE 297-2006

Video Signal Outputs

SDI Outputs up to 4

Output standard 625(576)/25i, 525(480)/29i

720 50/59p, 1080 50/59i 1080 50/59p level A/B

Fiber Signal Output

Optical 3 GBit/s HD-SDI, 1.485 Gbit/s HD-SDI or 270 Mbit/s

SD-SDI

Connector / Format LC singlemode
Conforms to SMPTE 297-2006
Outputs Up to 2

*Note: Optical I/O and control dependant on type of SFP module fitted

						0.4					
	Map of input		Output								
		itput		5		iO	29.97		59.94		
s	tano	lards	576i	1080i	720P	1080P	480i	1080i	720P	1080P	
Input og 97	5	576i	>	>	•	<	×	×	×	×	
	2	1080i	>	>	•	<	×	×	×	×	
	50	720P	>	>	•	\	×	×	×	×	
		1080P	>	>	V	•	×	×	×	×	
	26	480i	×	×	×	×	>	•	>	•	
	29.	1080i	×	×	×	×	>	•	>	•	
	94	720P	×	×	×	×	>	•	•	•	
	59.	1080P	×	×	×	×	>	•	•	•	

Format Conversion I/O Grid

3G/HD/SD-SDI Up, Down and Cross Converter with AES I/O

Technical Specification cont...

Audio Signal Inputs/Outputs

AES/EBU I/O (software selectable)

8 Unbalanced (BNC) 8 Balanced (25D Type)

Control Interface

2 x Closing contact I/O interface (ST) (rear panel

dependant)

Conversion Functions

Modes Up, down, and cross conversion

Aspect ratio conversion synchronization Still process: Detects still images and applies

Conversion processing an aperture with full (progressive) vertical

frequency response

Enhanced still: Adds field motion detection to still process. Prevents artifacts on moving

repetitive patterns

Aspect ratio conversion

AFD (SMPTE 2016), VI (RP186), WSS (L23)

(manual or auto)

SD input format Normal 4:3, Anamorphic 16:9, Letterbox 14:9,

Letterbox 16:9

SD output format Normal 4:3, Anamorphic 16:9, Letterbox 14:9,

Letterbox 16:9

Metadata Closed caption CE608 <> CE708

Timecode conversions

Teletext subtitles WST/RDD8 conversion

Audio Functions

Embedded audio 16-channel embedded audio processing

PCM audio processing includes channel level gain and delay compensation, as well as channel level routing with L/R swap and phase

invert feature

Non-PCM processing features pair level routing and delay compensation. Dolby E data is passed with a delay to match the video and with co-timed audio frame drop or repeat

Embedded audio Enable/Blank

Audio Routina

Processed pair 1-8 Disembed 1-8, AES 1-8, Analog 1-2

Embedded Output Channels 1-16

Processed pair 1-8, Tone, Silence AES 1-8 Processed pair 1-8, Tone, Silence

Processed Audio Control

Invert Phase Channels 1-16

Pair 1 to 8 Gain L/R +18 dB to -18 dB in 0.1 dB steps Pair 1-8 Manual Delay -40 to +200 ms in 1 ms steps Global Manual Delay -40 to +200 ms in 1 ms steps

Dolby-E

Dolby-E Auto Alignment

+/- 10 line offset in 1 line steps

Tone

100Hz to 10kHz in 100Hz steps Frequency

Processing Functions

Pass/Strip Ancillary Data On/Off Freeze Legalizer On/Off

Reference lock (Ext, Int A, Int B), Input lock Genlock

(same format), Free run

Memories 16 user memories Pattern Off, Black, Ramp, Bars On/Off, Scrolling Caption **Edit Caption** 19 characters available

Proc amp

+100 to -100 mV (0) in 0.8 mV steps Black Level: -6 dB to +6 dB (0) in 0.2 dB steps Contrast: Saturation: -6 dB to +6 dB (0) in 0.2 dB steps 0.4 to 1.7 (1) in 0.1 steps Y Gamma: YC Offset: -20 to 20 (0) in 2 Luma pixel steps

Note: Defaults shown in brackets **Enhancement**

Nonlinear Enhancer Frequency Band Selection: Low, Med, High

Four preset enhancement modes: Low, Med,

High Super

Manual enhancement mode with H Gain and

H Noise rejection levels

Conversion Aperture

Vertical Frequency Band Selection: Low, Med, High

Five vertical preset enhancement levels: Soft 2.

Soft 1, Normal, Sharp 1, Sharp 2

Horizontal Five horizontal preset sharpness levels: Low 2,

Low 1, Normal, High 1, High 2

Five horizontal preset detail levels: Soft 2, Soft 1,

Normal, Sharp 1, Sharp 2

Other Controls

GPI input Low/High Select

Black, Freeze, Pattern, User Memories 1-16

GPI Output Source Black, Freeze, Pattern 16 x Save, Recall, Rename User Memories Memory Naming User configurable naming of

memories 1 - 16

Up to 50 RollTrack destinations RollTrack Index Tx Laser Bias High Warning Optical Logging*

Tx Power Low Warning Tx Power High Warning

Laser Wavelength Input 1 (2) Rx Power High Warning

Input 1 (2) Rx Power Low Warning Input 1 (2) Rx Power Measurement

Unused, Input Present (1&2, Fiber 1 & 2), Input RollTrack Sources Loss (1&2, Fiber 1 & 2), Reference OK & Loss Information Window Video Input Status, Reference Status

Factory Default Resets all module settings to

factory specified default values and clears

memories

Default Settings Resets all module settings to

factory specified defaults but does not clear

memories

Module Information Reports following module information:

Software version, Serial number, Rear Panel ID,

Frame Slot

Specifications

Electrical 3Gbit/s SDI, SMPTE 424M 1.5Gbit/s HD-SDI, SMPTE

292M 270 Mbit/s SDI, SMPTE 259M-C BNC/75ohm panel jack on standard IQ

Connector / Format connector panel

Return loss >-15dB (270Mbit/s, 1.5Gbit/s) >-10dB (3Gbit/s) Output Jitter SD-SDI 0.2 UI (10Hz) / 0.2 UI (1KHz), 3G/HD-SDI 1.0

UI (10Hz) / 0.2 UI (100KHz)

Reference Source External – HD Tri-Level / SD Bi-level / Input Video

syncs

Black (HD tri-level and SD bi-level) and Black Electrical

Burst (SD bi-level) SD bi-level - RS170A

HD Tr-level - SMPTE 240M and 274M BNC/75 ohm panel jack on standard IQ

connector panel

Embedded audio handlina

Connector / Format

HD - 24-bit synchronous 48 kHz to SMPTE 299M, SD - 20-bit synchronous 48 kHz to SMPTE 272M-A

3G/HD/SD-SDI Up, Down and Cross Converter with AES I/O

Digital Audio Input (Unbalanced)

Connector/Format BNC

Sample Frequency PCM: 25 – 96 kHz; Non-PCM: 48 kHz

Input Cable Length >500 m of RG59 cable

Impedance 75 Ohms Standard AES3id

Digital Audio Input (Balanced)Connector/Format 25Way-D

Sample Frequency PCM: 25 – 96 kHz; Non-PCM: 48 kHz

Input Cable Length >150 m of AES3 cable

Impedance 110 Ohms Standard AES3

Digital Audio Output (Unbalanced)

Connector/Format BNC

Level 1 V p-p typical into 75 Ohms

Standard AES3id

Digital Audio Output (Balanced)

Connector/Format 25Way-D

Level 3 V p-p typical into 110 Ohms

Standard AES3

Optical 1310 nm Tx

Wavelength 1310 nm Spectral width (FWHM) >1.5 nm (typ)

Output power 0 to -5 dBm typical (-2 dBm typical)

Extinction ratio >7.5:1 (typ)

Link distance Up to 30 Km @ 270Mbit/s

Up to 21 Km @ 1.5Gbit/s Up to 10 Km @ 3Gbit/s

Optical 1550 nm Tx

Wavelength 1550 nm
Spectral width (FWHM) 1 nm
Output power 4 to 0 dBm
Extinction ratio >7.5:1 (typ)

Link distance Up to 50 Km @ 270Mbit/s, 1.5Gbit/s or 3Gbit/s

Optical Rx

Input wavelength range Min. 1260 nm, Max. 1620 nm

Optical power input

range > -0 dBm, < -20 dBm Link distance Up to 30 Km

Power Consumption

Module Power Consumption with Fiber

13W (A frames) 13PR (B frames)

Ordering Information

Order codes for IQH3B enclosures

IQUDC3200-2B3

Up, down and cross converter with AES I/O. 2 SDI inputs, External & Frame reference inputs, 4 SDI outputs, 8 unbalanced AES inputs or outputs

IQUDC3202-2B3

Up, down and cross converter with AES I/O. 2 SDI inputs, External & Frame reference inputs, 3 SDI outputs, 8 unbalanced AES inputs or outputs, 1 Fiber SFP cage. Includes rear but not SFP module

IQUDC3203-2B3

Up, down and cross converter with AES I/O. 2 SDI inputs, External & Frame reference inputs, 4 SDI outputs, 8 balanced AES inputs or outputs, 2 x GPI, 1 Fiber SFP cage. Includes rear but not SFP module

Order codes for IQH3A/1A enclosures

IQUDC3200-2A3

Up, down and cross converter with AES I/O. 2 SDI inputs, reference loop, 4 SDI outputs, 8 unbalanced AES inputs or outputs

IQUDC3202-2A3

Up, down and cross converter with AES I/O. 2 SDI inputs, reference input, 3 SDI outputs, 8 unbalanced AES inputs or outputs, 1 Fiber SFP cage. Includes rear but not SFP module

IQUDC3203-2A3

Up, down and cross converter with AES I/O. 2 SDI inputs, reference loop, 4 SDI outputs, 8 balanced AES inputs or outputs, 2 x GPI, 1 Fiber SFP cage. Includes rear but not SFP module

For more details on enclosure types please refer to datasheet IQH3B

Software Options

IQOPTM-NR - Software option to add noise reduction

IQOPTM-SBK - Software option to add side-bar keying

IQOPTM-LC - Software option to upgrade with Linear frame rate conversion

SFP options

FC1-13T1 - Single 1310nm fiber Tx

FC1-13T2 - Dual 1310nm fiber Tx

FC1-15T1 - Single 1550nm fiber Tx

FC1-15T2 - Dual 1550nm fiber Tx

FC1-R1 - Single fiber Rx

FC1-R2 - Dual fiber Rx

FC1-13TR - Fiber transceiver 1310nmTx/Rx

FC1-HDBT2 - HD-BNC Dual Tx

FC1-HDBR2 - HD-BNC Dual Rx

Fiber CWDM Tx - Wavelengths available on request

Note: SFP type must be ordered in addition to the module.

3G/HD/SD-SDI Dual Up, Down and Cross Converter with AES I/O

The IQUDC33 provides two channels of multi-rate format conversion and AES embedding and de-embedding for 3G/HD/SD-SDI signals. Using high quality motion adaptive de-interlacing and flexible scaling technology the IQUDC33 is a broadcast quality conversion module able to handle a wide variety of common applications such as up-conversion for SD content repurposing on HD channels, or downconversion to maintain SD output feeds.

IQUDC33 includes frame synchronizers, capable of referencing to a SD bi-level or HD tri-level reference and a variable aspect ratio converter with reading and writing of WSS, VI and 2016 AFD signalling. Audio handling includes 8 user configurable AES inputs or outputs, shared between the video channels, plus audio channel routing, delay adjustment and level controls. Video metadata such as timecode, closed captions and teletext captions can also be passed through the module or processed according to the required output standard.

To allow the module to be further tailored to system requirements software options are available to provide noise reduction and side-bar keying, and versions are available with SFP cages enabling fiber conversion or additional electrical outputs on HD-BNCs.

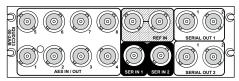
Features

- High quality up, down and cross conversion including conversion aperture control
- Frame synchronizer with HD Tri-sync / SD Bi-Level Reference Input and input loss detection
- Aspect ratio conversion including preset ARC maps relative to conversion modes, selectable pan, tilt, aspect, size, and output crop adjustments
- Aspect ratio control (signalling reading and writing) using ETSI WSS and AFD Video Index signaling (RP186, SMPTE 2016)
- Video proc. features include: gain, offset, hue, horizontal and vertical picture enhancement, and RGB gamut legalization
- Metadata support Closed caption passing or processing for CEA608/708 and OP42/OP47/WST captions, and VITC or SMPTE12M timecode translation
- Additional processing options including; noise reduction (adaptive spatial and recursive), side-bar keying and linear frame rate conversion
- 8 AES audio I/O, balanced or unbalanced, available to/from any processed internal pair, and audio proc. features including: channel routing, gain, invert, delay and eight internal tone generators
- Processing for 16 channels of embedded audio present on the incoming SDI stream with no disturbance during video synchronizer frame wraps or drops
- Non-PCM processing features pair level routing and delay compensation. Dolby-E data is passed with a delay to match the video and with co-timed audio frame drop or repeat
- Dolby E support Detection of PCM/non-PCM audio to SMPTE 337/338M, pair routing and Dolby E header re-alignment
- In-built test pattern generator and 19 character scrolling caption generator
- Integrated Fiber I/O support via SFP module
- 16 x user memories and 2 GPI/O ports
- RollCall control and monitoring compatible with standard logging and reporting features
- RollTrack triggers available for detected module states including: Input loss and reference loss

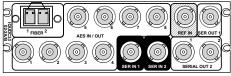
Why should you choose this module?

- With it's ability to provide outputs of different formats at independent aspect ratios, coupled with high quality video conversion, AES audio interfacing and metadata handling, IQUDC33 allows efficient multiformat working in a compact and cost effective package
- Full RollCall and SNMP compatibility allows easy integration with SAM or third party network management systems providing an all-inclusive monitoring and control solution


Inputs & Outputs - IQH3A/1A/3B enclosures



IQUDC3300-2A3, IQUDC3300-2B3



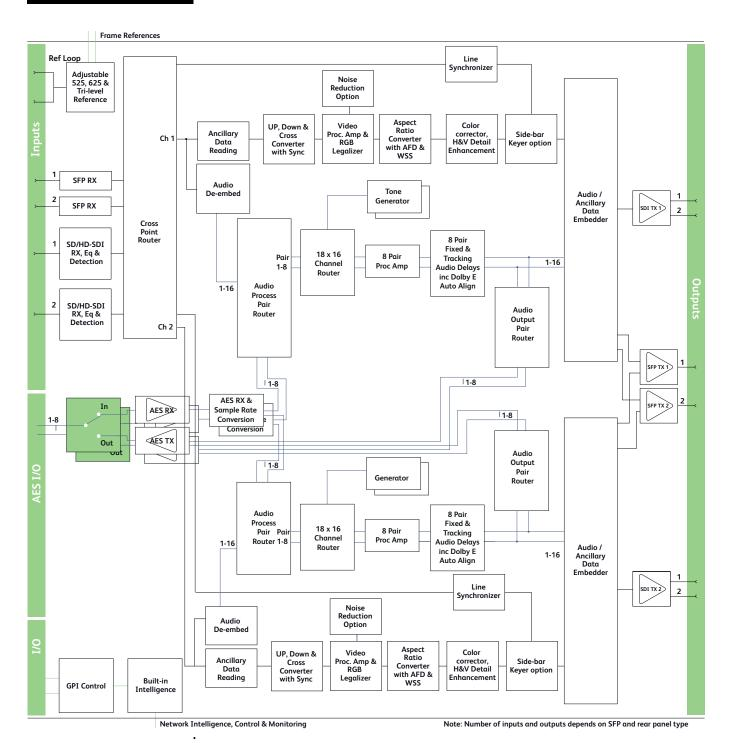
IQUDC3302-2A3, IQUDC3302-2B3



IQUDC3303-2A3, IQUDC3303-2B3

For more details on enclosure types please refer to datasheet IQH3B.

3G/HD/SD-SDI Dual Up, Down and Cross Converter with AES I/O



[○] Block Diagram for IQUDC33 Range

3G/HD/SD-SDI Dual Up, Down and Cross Converter with AES I/O

Technical Specification

Inputs & Outputs

Video Signal Inputs SDI Inputs

Input Cable Length

Up to 80m Belden 1694A @ 3 Gbit/s Up to 120m Belden 1694A @ 1.5 Gbit/s

100m typical (with output set to 1080p rates),

Belden 1694A @ 270 Mbit/s

Input Standard (auto detect)

625(576)/25i, 525(480)/29i 720 50/59p1080 50/59i 1080 50/59p level A/B

1080 25/29psf

1 x Analog Reference with passive loop-through Analog Reference

Black (HD tri-level and SD bi-level) and Black

Burst (SD bi-level) SD bi-level - RS170A

HD Tri-level - SMPTE 240M, 274M

Fiber Signal Input

Inputs Up to 2

Optical 3 GBit/s HD-SDI, 1.485 GBit/s HD-SDI or 270 Mbit/s

SD-SDI

Connector / Format LC singlemode SMPTE 297-2006 Standard

Video Signal Outputs

SDI Outputs up to 4

625(576)/25i, 525(480)/29i Output standard

720 50/59p, 1080 50/59i 1080 50/59p level A/B

Fiber Signal Output

3 GBit/s HD-SDI, 1.485 Gbit/s HD-SDI or 270 Mbit/s Optical

SD-SDI

Connector / Format LC singlemode Conforms to SMPTE 297-2006 Up to 2 **StuatuO**

*Note: Optical I/O and control dependant on type

of SFP module fitted

Audio Signal Inputs/Outputs

AES/EBU I/O (software selectable)

8 Unbalanced (BNC) 8 Balanced (25D Type)

Control Interface

Conversion processing

2x Closing contact I/O interface (ST) (rear panel GPI

dependant)

Conversion Functions (per channel)

Up, down, and cross conversion

Aspect ratio conversion synchronization Still process: Detects still images and applies

an aperture with full (progressive) vertical

frequency response

Enhanced still: Adds field motion detection to still process. Prevents artifacts on moving

repetitive patterns

AFD (SMPTE 2016), VI (RP186), WSS (L23) Aspect ratio conversion

(manual or auto)

M	ар о	finput	Output								
1	0 00	itput	2	5	5	iO	29	.97	59.94		
s	tano	lards	576i	1080i	720P	1080P	480i	1080i	720P	1080P	
	25	576i	>	>	V	>	×	×	×	×	
	2	1080i	>	•	•	•	×	×	×	×	
	99	720P	>	•	•	•	×	×	×	×	
Input		1080P	>	•	•	•	×	×	×	×	
=	29.97	480i	×	×	×	×	>	•	•	•	
		1080i	×	×	×	×	>	•	•	•	
	94	720P	×	×	×	×	>	•	•	•	
	59.6	1080P	×	×	×	×	>	•	•	•	

Format Conversion I/O Grid

SD input format Normal 4:3, Anamorphic 16:9, Letterbox 14:9,

Letterbox 16:9

SD output format Normal 4:3, Anamorphic 16:9, Letterbox 14:9,

Letterbox 16:9

Closed caption CE608 <> CE708 Metadata

Timecode conversions

Teletext subtitles WST/RDD8 conversion

Audio Functions

Embedded audio 16-channel embedded audio processing

> PCM audio processing includes channel level gain and delay compensation, as well as channel level routing with L/R swap and phase

invert feature

Non-PCM processing features pair level routing and delay compensation. Dolby E data is passed with a delay to match the video and with co-timed audio frame drop or repeat

Embedded audio Enable/Blank

Audio Routing

Processed pair 1-8 Disembed 1-8, AES 1-8, Analog 1-2

Embedded Output Channels 1-16

Processed pair 1-8, Tone, Silence AFS 1-8 Processed pair 1-8, Tone, Silence

Processed Audio Control

Invert Phase Channels 1-16

Pair 1 to 8 Gain L/R +18 dB to -18 dB in 0.1 dB steps Pair 1-8 Manual Delay -40 to +200 ms in 1 ms steps Global Manual Delay -40 to +200 ms in 1 ms steps

Dolby-E Dolby-E Auto

Alignment +/- 10 line offset in 1 line steps

Tone

100Hz to 10kHz in 100Hz steps Frequency

3G/HD/SD-SDI Dual Up, Down and Cross Converter with AES I/O

Technical Specification cont...

Processing Functions (per channel)

Ancillary Data Pass/Strip On/Off Freeze Legalizer On/Off

Reference lock (Ext, Int A, Int B), Input lock (same Genlock

format), Free run Memories 16 user memories Pattern Off, Black, Ramp, Bars On/Off, Scrolling Caption Edit Caption 19 characters available

Proc amp

Black Level: +100 to -100 mV (0) in 0.8 mV steps -6 dB to +6 dB (0) in 0.2 dB steps Contrast: Saturation: -6 dB to +6 dB (0) in 0.2 dB steps Y Gamma: 0.4 to 1.7 (1) in 0.1 steps YC Offset: -20 to 20 (0) in 2 Luma pixel steps Note: Defaults shown in brackets

Enhancement

Frequency Band Selection: Low, Med, High Nonlinear Enhancer

Four preset enhancement modes: Low, Med,

High, Super

Manual enhancement mode with H Gain and H

Noise rejection levels

Conversion Aperture

Frequency Band Selection: Low, Med, High Vertical

Five vertical preset enhancement levels: Soft 2,

Soft 1, Normal, Sharp 1, Sharp 2

Horizontal Five horizontal preset sharpness levels: Low 2, Low

1, Normal, High 1, High 2

Five horizontal preset detail levels: Soft 2, Soft 1,

Normal, Sharp 1, Sharp 2

Other Controls

GPI input Low/High Select

Black, Freeze, Pattern, User Memories 1-16

GPI Output Source Black, Freeze, Pattern **User Memories** 16 x Save, Recall, Rename Memory Naming User configurable naming of

memories 1 - 16

Up to 50 RollTrack destinations RollTrack Index Tx Laser Bias High Warning Optical Logging*

Tx Power Low Warning Tx Power High Warning

Laser Wavelength Input 1 (2) Rx Power High Warning Input 1 (2) Rx Power Low Warning

Input 1 (2) Rx Power Measurement

RollTrack Sources Unused, Input Present (1&2, Fiber 1 & 2), Input

Loss (1&2, Fiber 1 & 2), Reference OK & Loss Video Input Status, Reference Status

Information Window Resets all module settings to

Factory Default

factory specified default values and clears

memories

Default Settings Resets all module settings to

factory specified defaults but does not clear

memories

Module Information Reports following module information:

Software version, Serial number, Rear Panel ID,

Frame Slot

Specifications

Electrical 3Gbit/s SDI, SMPTE 424M 1.5Gbit/s HD-SDI, SMPTE

292M 270 Mbit/s SDI, SMPTE 259M-C

Connector / Format BNC/75ohm panel jack on standard IQ

connector panel

Return loss >-15dB (270Mbit/s, 1.5Gbit/s) >-10dB (3Gbit/s) SD-SDI 0.2 UI (10Hz) / 0.2 UI (1KHz), 3G/HD-SDI 1.0 Output Jitter

UI (10Hz) / 0.2 UI (100KHz)

External – HD Tri-Level / SD Bi-level / Input Video Reference Source

Electrical Black (HD tri-level and SD bi-level) and Black Burst

(SD bi-level) SD bi-level – RS170A

HD Tr-level - SMPTE 240M and 274M Connector / Format BNC/75 ohm panel jack on standard IQ

connector panel

Embedded audio handling

HD - 24-bit synchronous 48 kHz to SMPTE 299M. SD - 20-bit synchronous 48 kHz to SMPTE 272M-A

Digital Audio Input (Unbalanced)

BNC Connector/Format

PCM: 25 - 96 kHz; Non-PCM: 48 kHz Sample Frequency

Input Cable Length >500 m of RG59 cable

Impedance 75 Ohms AES3id Standard

Digital Audio Input (Balanced)

Connector/Format 25Way-D

Sample Frequency PCM: 25 - 96 kHz; Non-PCM: 48 kHz >150 m of AES3 cable

Input Cable Length 110 Ohms

Impedance Standard AES3

Digital Audio Output (Unbalanced)

Connector/Format BNC

Level 1 V p-p typical into 75 Ohms

Standard AES3id

Digital Audio Output (Balanced)

Connector/Format 25Way-D

Level 3 V p-p typical into 110 Ohms

Standard AES3

Optical 1310 nm Tx

Wavelength 1310 nm Spectral width (FWHM) >1.5 nm (typ)

Output power 0 to -5 dBm typical (-2 dBm typical)

Extinction ratio >7.5:1 (typ)

Up to 30 Km @ 270Mbit/s Link distance Up to 21 Km @ 1.5Gbit/s

Up to 10 Km @ 3Gbit/s

Optical 1550 nm Tx

Wavelength 1550 nm Spectral width (FWHM) 1 nm 4 to 0 dBm Output power Extinction ratio >7.5:1 (typ)

Link distance Up to 50 Km @ 270Mbit/s, 1.5Gbit/s or 3Gbit/s

Optical Rx

Input wavelength range Min. 1260 nm, Max. 1620 nm Optical power input range > -0 dBm, < -20 dBm

Link distance Up to 30 Km

Power Consumption

Module Power Consumption with Fiber

18W (A frames) 18PR (B frames)

3G/HD/SD-SDI Dual Up, Down and Cross Converter with AES I/O

Ordering Information

Order codes for IQH3B enclosures

IQUDC3300-2B3

Dual up, down and cross converter with AES I/O. 2 SDI inputs, External & Frame reference inputs, 2 SDI outputs per channel, 8 shared unbalanced AES inputs or outputs

IQUDC3302-2B3

Dual up, down and cross converter with AES I/O. 2 SDI inputs, External & Frame reference inputs, 1 SDI output for channel 1, 2 SDI outputs for channel 2, 8 shared unbalanced AES inputs or outputs, 1 Fiber SFP cage. Includes rear but not SFP module

IQUDC3303-2B3

Dual up, down and cross converter with AES I/O. 2 SDI inputs, External & Frame reference inputs, 2 SDI outputs per channel, 8 shared balanced AES inputs or outputs, 2 x GPI, 1 Fiber SFP cage. Includes rear but not SFP module

Order codes for IQH3A/1A enclosures

IQUDC3300-2A3

Dual up, down and cross converter with AES I/O. 2 SDI inputs, reference loop, 2 SDI outputs per channel, 8 shared unbalanced AES inputs or outputs

IQUDC3302-2A3

Dual up, down and cross converter with AES I/O. 2 SDI inputs, reference input, 1 SDI output for channel 1, 2 SDI outputs for channel 2, 8 shared unbalanced AES inputs or outputs, 1 Fiber SFP cage. Includes rear but not SFP module

IQUDC3303-2A3

Dual up, down and cross converter with AES I/O. 2 SDI inputs, reference loop, 2 SDI outputs per channel, 8 shared balanced AES inputs or outputs, 2 x GPI, 1 Fiber SFP cage. Includes rear but not SFP module

For more details on enclosure types please refer to datasheet IQH3B

Software Options

IQOPTM-2NR - Software option to add noise reduction on both channels

IQOPTM-2SBK - Software option to add side-bar keying on both channels

IQOPTM-2LC - Software option to upgrade with linear frame rate conversion on both channels

SFP options

FC1-13T1 - Single 1310nm fiber Tx

FC1-13T2 - Dual 1310nm fiber Tx

FC1-15T1 - Single 1550nm fiber Tx

FC1-15T2 - Dual 1550nm fiber Tx

FC1-R1 - Single fiber Rx

FC1-R2 - Dual fiber Rx

FC1-13TR - Fiber transceiver 1310nmTx/Rx

FC1-HDBT2 - HD-BNC Dual Tx

FC1-HDBR2 - HD-BNC Dual Rx

Fiber CWDM Tx - Wavelengths available on request

Note: SFP type must be ordered in addition to the module.

Blank Page

Fiber

The high data rates associated with serial digital links impose their own constraints on the length of cable runs within a facility. Those members of the IQ Modular range that rely on SDI connections have inputs and outputs designed to allow the maximum length of copper cable without signal degradation. However, all copper cabling has its limitations, particularly on large sites, at high data rates or in areas susceptible to electromagnetic interference.

The solution for these most demanding circumstances is fiber optic interfacing. Compared with copper, fiber optic cabling offers secure communications over greatly increased distances with complete immunity from electromagnetic interference and ground loop problems.

The IQ Modular range has both stand-alone and integrated fiber units for single mode transmitter and receiver modules. All are designed for use with SDI signals at 3Gbit/s, 1.5Gbit/s HD and 270 Mbit/s SD data rates, signals are reclocked as standard.

For Related Modules see: SD-HD Conversion Section Synchronizers Section

IQGBE40/80

Ethernet Fiber Converter with 4/8 Port Switch

The IQGBE40/80 is a range of Gigabit Fiber Media Converter modules with either a 4 or 8 port Ethernet switch occupying either a single or double slot in an IQ modular frame. The RJ45 copper ports are triple speed auto negotiating enabling connectivity to 10, 100 or 1000Base Ethernet devices using standard CAT5 or CAT6 cable assemblies. The fiber interface utilizes an SFP (Small Form factor Pluggable) fiber module receptacle cage compliant with the SFP MSA (Multi Source Agreement). It accepts a single 1000Base SFP Fiber Transceiver with 1310nm singlemode laser transmitter and medium sensitivity receiver. A copper SFP option is also available to make the unit a 4 or 8 port electrical switch if required.

The IQGBE40/80 may be used for direct links to other fiber enabled Ethernet devices or used as part of a system using WDM or CWDM techniques to transport multiple serial digital data streams over a single optical cable.

Features

- 4 or 8 port Ethernet switch including fiber optic I/O
- 10, 100 or 1000 Base Ethernet operation
- Low and high power 1310 nm output wavelengths available, plus copper RJ45 SFP option
- Conforms to IEEE 802.3 wired Ethernet and fibre channel FC-PI-2 Rev. 10.0 standards
- Provides typical fiber link distances of 10 to 55km
- Easily integrates into a CWDM system by using the 'express' channel of the IQCWM10 fiber combiner module
- Front and rear of card power and port status LEDs
- SFP status monitoring via RollCall

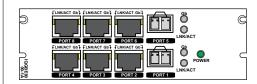
Why should you choose this module?

- Adds network based devices into fiber links between facilities or sites
- Include RollCall or other network data into existing video fiber links, when partnering with IQCWM10
- Full RollCall and SNMP compatibility allows easy integration with SAM, or third party, network management systems providing an all-inclusive monitoring and control solution

Order codes



IQGBE4000-1A, IQGBE4000-1B Ethernet fiber converter with 4 port switch. 3 copper Ethernet I/O, 1 Optical I/O.



IQGBE8000-2A, IQGBE8000-2B Ethernet fiber converter with 8 port switch. 6 copper Ethernet I/O, 2 Optical I/O.

SFP options

FC1-10KGB-13T - 1310nm SFP Transceiver, 10km typical on 9/125µm SMF

FC1-40KGB-13T - 1310nm SFP Transceiver, 55km typical on 9/125µm SMF

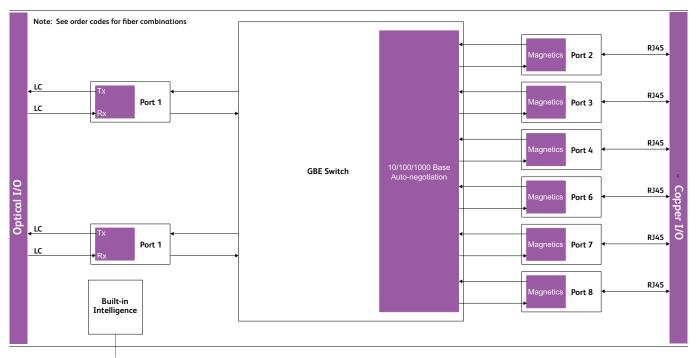
FC1-GBE-CT5 - Copper Ethernet RJ-45 SFP Transceiver

Note: SFP type must be ordered in addition to the module.

For more details on enclosure types please refer to Frames and Hardware section.

IQGBE40/80

Ethernet Fiber Converter with 4/8 Port Switch



Network Intelligence, Control & Monitoring

○ Block Diagram for IQGBE8000-2A

Technical Specification

Inputs and Outputs		RollCall Functions	
Signal Inputs and Outpu	ts	Port Status	Link, Speed, and Connector type
Electrical Ethernet	3 (4 with copper SFP) IQGBE40	Information Window	Port Status
	6 (up to 8 with copper SFPs) IQGBE80	Logging:	Port Logging, Name, Link Status, Speed
Connector / format	RJ-45, CAT 5, 6, 7 Electrical Interfaces		SFP Logging, Type, Status, Connector, Vendor,
	LC singlemode Optical Interfaces		Vendor Part Number, Serial Number, Rx Power
Conforms to	IEEE 802.3 Electrical Interfaces		State, Rx Power, Tx Power State, Tx Power,
	FC-PI-2 Rev. 10.0 Optical Interfaces		Wavelength, Laser Bias, Laser Bias State
Cable length	Up to 100m for 1000Base-T (Electrical Interfaces)	RollTrack Index	Up to 16 RollTrack destinations
9	Up to 55 km 1000Base-X, depending on SFP and	RollTrack controls	On/Off, Index, Source, Address, Command,
	cable (Optical Interfaces)		Status, Sending
	(-)	RollTrack Sources	Unused, Link Down, Link Up, Speed
Controls			None/10Mbps/100Mbps/1Gbps, SFP 1/2 Not
Indicators			Fitted, SFP 1/2 Fitted, SFP 1/2 Signal LOST/OK, SFP
Indicators			1/2 RX Pwr FAIL/OK, SFP 1/2 TX Pwr FAIL/OK, SFP
Power	OK (Green)		1/2 TX Bigs FAIL/OK
CPU	OK (Green flashing)	Factory Default	Resets all module settings to factory specified
Per Channel:	an (araan mash mag)		default values
Link	Link Up (Green)	Module Information	Reports following module information: Software
Rate	10Mbps (Yellow), 100Mbps (Green), 1000Mbps	inicació il ilcinitation	version, Serial number, Build number, KOS
Kaio	(Blue)		version, Firmware version, PCB version, Uptime,
	(5100)		•
			Rear ID, Rear Status, Power Usage

IQGBE40/80

Ethernet Fiber Converter with 4/8 Port Switch

Technical Specification

Specifications

1310 nm Standard Haul Transceiver (FGAN FC1-10KGB-13T)

Τx

Wavelength 1310 nm Spectral width (FWHM) 3 nm

Output power -9.5 dBm (min), -3 dBm max

Extinction ratio 9:1 (min)

Transmission distance 10 km* (at 0.55db/km loss, dispersion limited per

FC-PI-2 Rev.10)

*actual transmission distances depend on type of fiber, data rate and receiver sensitivity as well as other system components.

Rx

Average Rx Sensitivity -19 dBm (max)

Optical Center Wavelength

1265nm - 1600nm

LOS De Asser -19 dBm LOS Assert -30 dBm LOS Hysteresis 0.5 dB

1310 nm Long Haul Transceiver (FGAN FC1-40KGB-13T)

Τx

Wavelength 1310 nm Spectral width (FWHM) 1 nm

Output power 0 dBm (min), +5 dBm max

Extinction ratio 9:1 (min)

Transmission distance up to 55 km* (at 0.4db/km loss, dispersion

limited per FC-PI Rev.13)

stactual transmission distances depend on type of fiber, data rate and

receiver sensitivity as well as other system components.

Rx

Average Rx Sensitivity -22 dBm (max)

Optical Center Wavelength

1270nm – 1600nm
LOS De Asser -23 dBm
LOS Assert -25 dBm
LOS Hysteresis 0.5 dB

Copper Interface Transceiver (FGAN FC1-GBE-CTS)

Standard IEEE 802.3 interface Only operates at 1000Base-T

Power Consumption

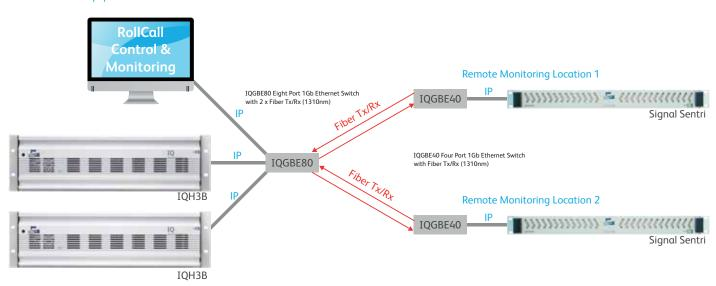
Module power

consumption IQGBE40 - 4W Max

IQGBE80 - 6.3W Max

Example Application - Using IQGBE to link communications between central and remote locations:

Central Equipment Area



3G/HD/SD-SDI Utility Frame Synchronizer with Fiber Interfacing

The IQOSY10 provides frame synchronization for HD-SDI at 3Gbit/s or 1.5 Gbit/s, or SD-SDI 270 Mbit/s with 16-channel embedded audio passing. Including 2 SDI inputs, and using a combination of fiber optic input and output SFP (Small Form-factor Pluggable) units the IQOSY10 enables increased connectivity distances for HD and 3Gbps SDI signals. A selection of electrical SFP units is also available providing up to 4 inputs and 3 outputs or conversely 2 inputs and 5 outputs, plus an HDMI output version (including adapter cable) to provide a built-in local monitoring output. A video proc. amp provides complete control over the video levels and up to 9 frames of video delay are available.

Features

- 3G/HD/SD-SDI synchronizer with up to 9 frames of video delay
- Standards supported:
 - 3G-SDI to SMPTE 424M/425M level A and B compatible
 - HD-SDI to SMPTE292M/274M/296M
 - SD-SDI to SMPTE259M-C
 - Fiber to SMPTE297-2006C
- Reference input capable of referencing to a bi-level or tri-level signal with auto detect functionality and selection from either external input directly or from internal IQH3B chassis reference bus
- Single mode fiber optic transmitter and receiver options at a 1310nm wavelength
- Agile, router switching tolerant synchronizer operation with precision genlock adjustment allowing you to time any SDI signal to pixel accuracy
- Independent HANC and VANC blanking control
- Input loss detection default output of black/pattern/freeze
- Video controls including video gain, offset and hue
- In-built test pattern generator
- Input SDI, CRC, EDH and ANC data checking and reporting
- 16 x user memories, save/recall/rename
- RollCall control and monitoring compatible with standard, logging and reporting features

Why should you choose this module?

- An ideal lines input processor to re-align incoming signals to house reference when audio processing is not required
- Fiber optic interfacing allows extended transmission distances for 3Gbps and HD SDI signals
- Multiple inputs allow main and redundant feeds to terminate in a single synchronizer for increased resilience
- Full RollCall and SNMP compatibility allows easy integration with SAM, or third party, network management systems providing an allinclusive monitoring and control solution

Inputs & Outputs - IQH3A/1A/3B enclosures

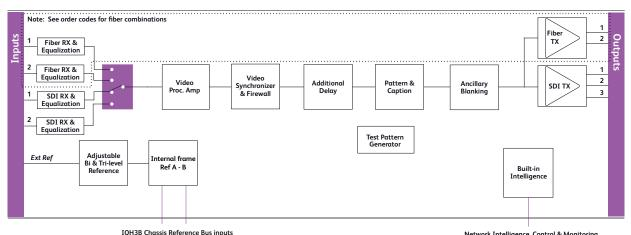


IQOSY10

3G/HD/SD-SDI Synchronizer with fiber interfacing, 2 SDI inputs, 3 SDI outputs, fiber TX/RX, External and internal frame reference selection.

For more details on enclosure types please refer to Frames and Hardware section.

3G/HD/SD-SDI Utility Frame Synchronizer with Fiber Interfacing



Block Diagram for IQOSY10

Network Intelligence, Control & Monitoring

Technical Specification

Inputs and Outputs	
Signal Inputs	
SDI Inputs	2x
Input 1 Cable Lenath	Up to 70m Bel

70m Belden 1694A @ 3 Gbit/s

Up to 160m Belden 1694A @ 1.5 Gbit/s >350m Belden 1694A @

270 Mbit/s

Input 2 Cable Length Up to 60m Belden 1694A@

3 Gbit/s Up to 100m Belden 1694A @

1.5 Gbit/s Up to 100m Belden 1694A @

270 Mbit/s Analog Reference 1 x Analog Reference with passive loop-through

Black (HD tri-level and SD bi-level) and Black Burst

(SD bi-level) SD bi-level – RS170A HD Tri-level - SMPTE 240M,

274M and 296M

Fiber Signal Input

Up to 2 Inputs

Optical 3 GBit/s HD-SDI, 1.485 GBit/s HD-SDI or 270 Mbit/s

SD-SDI

Connector / Format LC singlemode SMPTE 297-2006 Standard

Signal Outputs

SDI Outputs х3

Fiber Signal Output

3 GBit/s HD-SDI, 1.485 Gbit/s HD-SDI or 270 Mbit/s Optical

SD-SDI

Connector / Format LC singlemode Conforms to SMPTE 297-2006 Outputs Up to 2

*Note: Optical I/O and control dependant on type

of SFP module fitted

Controls

Indicators Power

OK (Green) CPU running OK (Green flashing) OK (Green flashing) FPGA runnina Status OK (Green) Warning (Yellow)

Error (Red) OK (Green)

Input 1 Input 2 OK (Green) Rx 1 OK (Green) Rx 2 OK (Green)

Reference lock OK or Cross-locking (Green), Std error (Green

flashina)

Controls Genlock & Video Delay

Genlock Mode Free-run, Lock to Reference, Lock to input

Reference select

Module input reference or IQH3B frame reference mode

A/B

Genlock H-Phase ±0.5H in pixel clock steps Genlock V-Phase ±0.5F in 1 line steps 0 – 1 Line in pixel clock steps Video H-Delay Video V-Delay 0-1 Frame in 1 line steps

Video Delay Frames 0-9F

Video Controls

1125(1080)/50P (A & B), Input Standard

1125(1080)/59P (A & B), 1125(1080)/29i, 1125(1080)/25i, 750(720)/59P, 750(720)/50P, 525(480)/29i,625(576)/25i

Default Video Output

Pattern, Freeze, Black Type

Default Video Output

Standard Last Known Good,

1125(1080)/50P (A & B), 1125(1080)/59P (A & B), 1125(1080)/29i, 1125(1080)/25i, 750(720)/59P, 750(720)/50P, 525(480)/29i, 625(576)/25i

Input Select Input 1, Input 2, Rx1, Rx2

Manual Freeze On/Off Freeze Field/Frame

3G/HD/SD-SDI Utility Frame Synchronizer with Fiber Interfacing

Technical Specification cont...

VANC Data Blank VANC

SD VANC Data Line blanking (23/336 in 625,

21.22, 283, 284 in 525)

Blank HANC (Removes all HANC data. Note audio **HANC Data**

removed when embedders disabled)

ProcAmp Enable On/Off

±100 mV in steps of 0.8 mV Black Level ±180° in steps of 1° **Hue Adjust** ±6 dB in steps of 0.1 dB Master Video Gain ±6 dB in steps of 0.1 dB Y-Gain Cb/Cr Gain ±6 dB in steps of 0.1 dB ±8 pixels in 2 pixel steps (SD) Y/C Timing ±16 pixels in 2 pixel steps (HD/3G)

Picture Position ±8 pixels in 2 pixel steps (SD)

±16 pixels in 2 pixel steps (HD/3G)

Pattern On On/Off

Pattern Select 75% Color Bars, Black

Caption On On/Off

Edit Caption 19 characters available

Other Controls

16 x Save, Recall, Rename User Memories Memory Naming User configurable naming of

memories 1 - 16

Up to 70 RollTrack destinations RollTrack Index Tx Laser Bias High Warning Optical Logging* Tx Power Low Warning

Tx Power High Warning Input 1 (2) Rx Power High Warning

Laser Wavelength Input 1 (2) Rx Power Low Warning Input 1 (2) Rx Power Measurement

Unused, Input Present (1&2, Fiber 1 & 2), Input Loss RollTrack Sources

(1&2, Fiber 1 & 2), Output 1 Rate/Std, Out 1 Selects (In1 & 2 & Rx1 & Rx2), Fiber Rx Power OK (1&2), Fiber Rx Power Fail (1&2), Fiber Tx Power OK (1&2), Fiber Tx Power Fail (1&2), Fiber Tx Bias OK (1&2), Fiber Tx Bias High (1&2), Output 1 Freeze, Output 1 Unfreeze, Output 1 Pattern On, Output 1 Pattern Off, Output 1 Black On, Output 1 Black Off, Output 1 Caption On,

Output 1 Caption Off, Reference OK & Loss

Information Window Video Input Status, Reference Status Factory Default Resets all module settings to

factory specified default values and clears

memories

Default Settings Resets all module settings to

factory specified defaults but does not clear

memories

Software restart of the module Restart Module Information Reports following module

information: Software version, Serial number, Build

number, KOS version, Firmware version, PCB

Specifications

Electrical 3Gbit/s SDI, SMPTE 424M 1.5Gbit/s HD-SDI, SMPTE 292M

270 Mbit/s SDI, SMPTE 259M-C / DVB-ASI

Connector / Format BNC/75ohm panel jack on

standard IQ connector panel

Return loss >-15dB (270Mbit/s, 1.5Gbit/s)

>-10dB (3Gbit/s)

Output Jitter SD-SDI 0.2 UI (10Hz) / 0.2 UI

3G/HD-SDI 1.0 UI (10Hz) / 0.2 UI (100KHz)

Reference Source External – HD Tri-Level / SD bi-level / Input Video

Flectrical Black (HD tri-level and SD bi-level) and Black Burst

(SD bi-level)

SD bi-level - RS170A

HD Tr-level – SMPTE 240M, 274M and 296M

Connector / Format BNC/75 ohm panel jack on

standard IQ connector panel

Analog Reference Return Loss

SD bi-level > 40 dB to

5.5 MHz

HD tri-level > 35 dB to 30 MHz

Optical 1310 nm Tx

Wavelength 1310 nm Spectral width (FWHM) >1.5 nm (typ)

Output power 0 to -5 dBm typical (-2 dBm typical)

Extinction ratio >7.5:1 (typ)

Optical Rx

Input wavelength range Min. 1260 nm, Max. 1620 nm

Optical power input

ranae > -0 dBm, < -20 dBm Link distance Up to 30 Km

Video Standards

1125(1080)/50p (A & B), 1125(1080)/59p (A & B)

750(720)/50p, 750(720)/59p, 1125(1080)/25i, 1125(1080)/29i 625(576)/25i, 525(480)/29i

Minimum Delay (Reference lock or free run)

SD: 67us HD: 28us 3G-A: 15us 3G-B: 25us

Typical delay (Input lock)

SD: 70us HD: 38us 3G-A: 19us 3G-B: 40us

Synchronizer Hysteresis Window

Embedded audio

handling HD - 24-bit synchronous

48 kHz to SMPTE 299M SD - 20-bit synchronous 48 kHz to SMPTE 272M-A

Embedded Audio

Minimum (PCM) 2 ms Delay

Maximum (non-PCM)

SD: 67us HD: 28us 3G-A: 15us 3G-B: 25us

Power Consumption

Module Power

9.5 W Max (A Frames) Consumption

9.5 PR (B Frames)

3G/HD/SD-SDI Utility Frame Synchronizer with Fiber Interfacing

Ordering Information

Order codes for IQH3B enclosures

IQOSY1099-1B3

3G/HD/SD-SDI Synchronizer with fiber interfacing, 2 SDI inputs, 3 SDI outputs, external and internal frame reference selection, single fiber cage but no SFP fitted.

Fiber SFP options

FC1-13T1 - Single 1310nm Tx

FC1-13T2 - Dual 1310nm Tx

FC1-15T1 - Single 1550nm Tx

FC1-15T2 - Dual 1550nm Tx

FC1-R1 - Single Rx

FC1-R2 - Dual Rx

FC1-13TR - Transceiver 1310nm/Rx

FC1-HDBT2 - HD-BNC Dual Tx

FC1-HDBR2 - HD-BNC Dual Rx

FC1-HDMI2 - HDMI Tx with 2m cable

CWDM Tx - Wavelengths available on request

Note: Fiber SFP type must be ordered in addition to the module.

Order codes for IQH3A/1A enclosures

IQOSY1099-1A3

3G/HD/SD-SDI Synchronizer with fiber interfacing, 2 SDI inputs, 3 SDI outputs, reference input, single fiber cage but no SFP fitted.

For more details on enclosure types please refer to datasheet IQH3B.

3G/HD/SD-SDI Frame Synchronizer with Fiber Interfacing

The IQOSY30 provides frame synchronization for HD-SDI at 3Gbit/s or 1.5 Gbit/s, or SD-SDI 270 Mbit/s with 16-channel embedded audio processing. Including 2 SDI inputs, and using a combination of fiber optic input and output SFP (Small Form-factor Pluggable) units the IQOSY30 enables increased connectivity distances for HD and 3Gbps SDI signals. A selection of electrical SFP units is also available providing up to 4 inputs and 2 outputs or conversely 2 inputs and 4 outputs, plus an HDMI output version (including adapter cable) to provide a built-in local monitoring output. A video proc. amp provides complete control over the video levels, and audio processing features include audio delay, gain, invert and channel level routing.

Features

- 3G/HD/SD-SDI synchronizer with up to 9 frames of video delay
- Handles 16 channels of embedded audio present on the incoming SDI stream with no disturbance during video synchronizer frame wraps or drops
- Standards supported:
 - 3G-SDI to SMPTE 424M/425M level A and B compatible
- HD-SDI to SMPTE292M/274M/296M
- SD-SDI to SMPTE259M-C
- Fiber to SMPTE297-2006C
- Loop-though or reference input capable of referencing to a bi-level or tri-level signal with auto detect functionality, and selection from either external input directly or from internal IQH3B chassis reference bus
- Single mode fiber optic transmitter and receiver options at a 1310nm wavelength
- Agile, router switching tolerant synchronizer operation with precision genlock adjustment allowing you to time any SDI signal to pixel accuracy
- Firewall for video and processed PCM audio to provide a continuous un-interrupted output
- Channel level (Sub-frame) routing
- Audio proc. amp features including independent gain, invert and mute control
- Adjustable delay for selected audio channels
- Any group of embedded audio may be passed unchanged, processed or blanked
- Fully Dolby E compatible with embedded Dolby E support pair routing and Dolby E reframing – Re-align Dolby E guard band with video frame boundary prior to synchronization
- Independent HANC and VANC blanking control
- Input loss detection default output of black/pattern/freeze
- Video controls including video gain, offset and hue
- In-built test pattern generator and audio tone generator
- Input SDI, CRC, EDH and ANC data checking and reporting
- 16 x user memories, save/recall/rename
- RollCall control and monitoring compatible with standard, logging and reporting features

Why should you choose this module?

- Agile video synchronization and advanced embedded audio processing features, such as Dolby E synchronization, provide ideal solutions for today's complex system requirements
- An ideal lines input processor with full control of audio and video parameters, including proc. amp and delays
- Fiber optic interfacing allows extended transmission distances for 3Gbps and HD SDI signals
- Multiple inputs allow main and redundant feeds to terminate in a single synchronizer for increased resilience
- Full RollCall and SNMP compatibility allows easy integration with SAM, or third party, network management systems providing an allinclusive monitoring and control solution

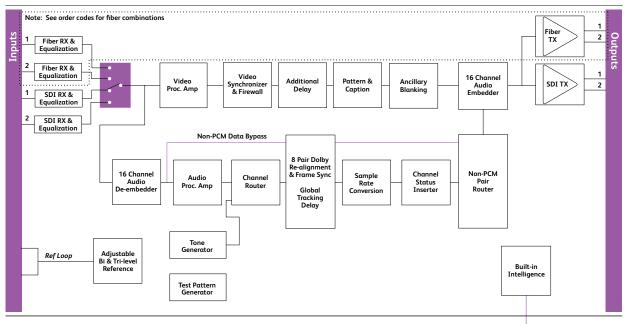
Inputs & Outputs - IQH3A/1A/3B enclosures



IQOSY30

HD/SD-SDI Synchronizer with fiber interfacing, 2 SDI inputs, 2 SDI outputs, fiber TX/RX, reference loop-through.

3G/HD/SD-SDI Frame Synchronizer with Fiber Interfacing



Block Diagram for IQOSY30

Network Intelligence Control & Monitoring

Technical Specification

Input	and	Outp	uts

Signal Inputs

SDI Inputs Input 1 Cable Length

Up to 70m Belden 1694A @

3 Gbit/s

Up to 160m Belden 1694A @

1.5 Gbit/s

>350m Belden 1694A @

270 Mbit/s

Input 2 Cable Length Up to 60m Belden 1694A@

3 Gbit/s

Up to 100m Belden 1694A@ 1.5 Gbit/s

Up to 100m Belden 1694A @ 270 Mbit/s

Analog Reference 1 x Analog Reference with passive loop-through

Black (HD tri-level and SD bi-level) and Black Burst

(SD bi-level) SD bi-level – RS170A HD Tri-level – SMPTE 240M, 274M and 296M

Fiber Signal Input

Inputs Up to 2

3 GBit/s HD-SDI, 1.485 GBit/s HD-SDI or 270 Mbit/s Optical

SD-SDI

Connector / Format LC singlemode Standard SMPTE 297-2006

Signal Outputs

SDI Outputs x 2

Fiber Signal Output

Optical 3 GBit/s HD-SDI, 1.485 Gbit/s HD-SDI or 270 Mbit/s

SD-SDI

Connector / Format LC singlemode SMPTE 297-2006 Conforms to **Outputs** Up to 2

*Note: Optical I/O and control dependant on type

of SFP module fitted

Controls Indicators

Input 1

Rx 1

Rx 2

Power OK (Green) CPU running OK (Green flashing) FPGA running OK (Green flashing) OK (Green) Status

Warning (Yellow)

Error (Red) OK (Green) OK (Green) Input 2 OK (Green)

Reference lock OK or Cross-locking (Green), Std error (Green

OK (Green)

flashing)

Controls Genlock & Video Delay

Free-run, Lock to Reference, Lock to input Genlock Mode

Genlock H-Phase ±0.5H in pixel clock steps Genlock V-Phase ±0.5F in 1 line steps Video H-Delay 0 – 1 Line in pixel clock steps 0-1 Frame in 1 line steps Video V-Delay

Video Delay Frames 0 - 9F

Video Controls

Input Standard 1125(1080)/50P (A & B),

1125(1080)/59P (A & B), 1125(1080)/29i, 1125(1080)/25i, 750(720)/59P, 750(720)/50P, 525(480)/29i,625(576)/25i

Default Video Output

Type Default Video Output

Pattern, Freeze, Black

Standard Last Known Good,

1125(1080)/50P (A & B), 1125(1080)/59P (A & B), 1125(1080)/29i, 1125(1080)/25i, 750(720)/59P, 750(720)/50P, 525(480)/29i, 625(576)/25i

Input Select Input 1, Input 2, Rx1, Rx2

On/Off Manual Freeze Field/Frame Freeze **VANC** Data Blank VANC

3G/HD/SD-SDI Frame Synchronizer with Fiber Interfacing

Technical Specification cont...

SD VANC Data Line blanking (23/336 in 625,

21,22, 283, 284 in 525)

HANC Data Blank HANC (Removes all HANC data, Note audio

removed when embedders disabled)

±16 pixels in 2 pixel steps (HD/3G)

ProcAmp Enable On/Off

Black Level ±100 mV in steps of 0.8 mV Hue Adjust ±180° in steps of 1° ±6 dB in steps of 0.1 dB Master Video Gain ±6 dB in steps of 0.1 dB Y-Gain Cb/Cr Gain ±6 dB in steps of 0.1 dB Y/C Timing ±8 pixels in 2 pixel steps (SD) ±16 pixels in 2 pixel steps (HD/3G) Picture Position ±8 pixels in 2 pixel steps (SD)

Pattern On On/Off

Pattern Select 75% Color Bars, Black

Caption On On/Off

Edit Caption 19 characters available

Audio Controls Embedder Assignment

Group 1 to 4 Enable On/Off

Pair 1 to 8 Source L/

Non-PCM De-embed 1-16, Tone, Silence Pair 1 to 8 Source R De-Embed 1-16, Tone, Silence

Pair 1 to 8 Stereo Link channel pairs

Pair 1 to 8 Polarity L/R On/Off

+12 dB to -72 dB in 0.1 dB steps Pair 1 to 8 Gain L/R

Pair 1 to 8 Non-PCM On/Off

Processed Audio Delay Control

Course Manual Delay Up to 1.75s in 5ms steps Fine Manual Delay +/- 0.25s in 0.5ms steps

Variable Audio Delay

Control Source Internal, Manual

Dolby-E

Dolby-E Auto

Alignment On/Off

Tone

Frequency L/R 100Hz to 10kHz in 100Hz steps

Channel Ident On/Off

HANC Data Blank HANC (Removes all HANC data. Note audio

removed when embedders disabled)

Audio Monitoring

Silence Detect 0 to -80dB in steps of 1dB

Signal Overload Detect

0 to -80dB in steps of 1dB Warning Timer 1 to 20 seconds in steps of 1 second

Other Controls

User Memories 16 x Save, Recall, Rename User configurable naming of Memory Namina

memories 1 - 16

Up to 70 RollTrack destinations RollTrack Index Optical Logging* Tx Laser Bias High Warning

Tx Power Low Warning Tx Power High Warning

Input 1 (2) Rx Power High Warning Laser Wavelenath Input 1 (2) Rx Power Low Warning Input 1 (2) Rx Power Measurement

RollTrack Sources Unused, Input Present (1&2, Fiber 1 & 2), Input Loss

(1&2, Fiber 1 & 2), Output 1 Rate/Std, Out 1 Selects (In1 & 2 & Rx1 & Rx2), Fiber Rx Power OK (1&2), Fiber Rx Power Fail (1&2), Fiber Tx Power OK (1&2), Fiber Tx Power Fail (1&2), Fiber Tx Bias OK (1&2), Fiber Tx Bias High (1&2), Output 1 Freeze, Output 1 Unfreeze, Output 1 Pattern On, Output 1 Pattern Off, Output 1 Black On, Output 1 Black Off, Output 1 Caption On, Output 1 Caption Off, Inp1 Embedded Audio (Pairs 1-8) PCM, Inpl Embedded Audio (Pairs 1-8)

Non-PCM, Inp1 Embedded Audio (Pairs 1-8) Loss, Inpl Embedded Audio (Pairs 1-8) V Bit, Reference OK & Loss, Inp2 Embedded Audio (Pairs 1-8) PCM, Inp2 Embedded Audio (Pairs 1-8) Non-PCM, Inp2 Embedded Audio (Pairs 1-8) Loss, Inp2 Embedded Audio (Pairs 1-8) V Bit, Inp3 Embedded Audio (Pairs 1-8) PCM, Inp3 Embedded Audio (Pairs 1-8) Non-PCM, Inp3 Embedded Audio (Pairs 1-8) Loss, Inp3 Embedded Audio (Pairs 1-8) V Bit, Reference OK & Loss, Inp4 Embedded Audio (Pairs 1-8) PCM, Inp4 Embedded Audio (Pairs 1-8) Non-PCM, Inp4 Embedded Audio (Pairs 1-8) Loss, Inp4 Embedded

Audio (Pairs 1-8) V Bit

Information Window Video Input Status, Audio Input Status, Reference

Status

Factory Default Resets all module settings to

factory specified default values and clears

memories

Default Settings Resets all module settings to

factory specified defaults but does not clear

memories

Software restart of the module Restart Module Information Reports following module

information: Software version, Serial number, Build

number, KOS version, Firmware version, PCB

Specifications

Electrical 3Gbit/s SDI, SMPTE 424M

1.5Gbit/s HD-SDI, SMPTE 292M

270 Mbit/s SDI, SMPTE 259M-C / DVB-ASI

Connector / Format BNC/75ohm panel jack on

standard IQ connector panel

>-15dB (270Mbit/s, 1.5Gbit/s) Return loss

>-10dB (3Gbit/s)

Output Jitter SD-SDI 0.2 UI (10Hz) / 0.2 UI

(1KHz)

3G/HD-SDI 1.0 UI (10Hz) / 0.2 UI (100KHz)

Reference Source External – HD Tri-Level / SD bi-level / Input Video

Electrical Black (HD tri-level and SD bi-level) and Black Burst

(SD bi-level)

SD bi-level - RS170A

HD Tr-level – SMPTE 240M, 274M and 296M

Connector / Format BNC/75 ohm panel jack on

standard IQ connector panel

Analog Reference Return Loss

SD bi-level > 40 dB to

HD tri-level > 35 dB to 30 MHz

Optical 1310 nm Tx

Wavelength 1310 nm Spectral width (FWHM) >1.5 nm (tvp)

Output power 0 to -5 dBm typical (-2 dBm typical)

Extinction ratio >7.5:1 (typ)

Optical Rx

Input wavelength range Min. 1260 nm, Max. 1620 nm

Optical power input

> -0 dBm, < -20 dBm ranae Link distance Up to 30 Km

3G/HD/SD-SDI Frame Synchronizer with Fiber Interfacing

Technical Specification cont...

Video Standards

1125(1080)/50p (A & B), 1125(1080)/59p (A & B)

750(720)/50p, 750(720)/59p, 1125(1080)/25i, 1125(1080)/29i 625(576)/25i, 525(480)/29i

Minimum Delay (Reference lock or free run)

SD: 67us HD: 28us 3G-A: 15us 3G-B: 25us

Typical delay (Input lock)

SD: 70us HD: 38us 3G-A: 19us 3G-B: 40us

Synchronizer Hysteresis Window

5 µs

Embedded audio

handling HD - 24-bit synchronous

48 kHz to SMPTE 299M SD - 20-bit synchronous 48 kHz to SMPTE 272M-A

Embedded Audio

Delay Minimum (PCM) 2 ms Maximum (non-PCM)

SD: 67us HD: 28us 3G-A: 15us 3G-B: 25us

Power Consumption

Module Power

Consumption 9.5 W Max (A Frames)

9.5 PR (B Frames)

Ordering Information

Order codes for IQH3B enclosures

IQOSY3099-1B3 3G/HD/SD-SDI Synchronizer with fiber interfacing, 2 SDI inputs, 2 SDI outputs, single fiber cage but no SFP fitted, External loop and internal frame reference selection.

Fiber SFP options

FC1-13T1 - Single 1310nm Tx

FC1-13T2 - Dual 1310nm Tx

FC1-15T1 - Single 1550nm Tx

FC1-15T2 - Dual 1550nm Tx

FC1-R1 - Single Rx

FC1-R2 - Dual Rx

FC1-13TR - Transceiver 1310nm/Rx

FC1-HDBT2 - HD-BNC Dual Tx

FC1-HDBR2 - HD-BNC Dual Rx

FC1-HDMI2 - HDMI Tx with 2m cable

CWDM Tx - Wavelengths available on request

Note: Fiber SFP type must be ordered in addition to the module.

Order codes for IQH3A/1A enclosures

IQOSY3099-1A3 3G/HD/SD-SDI Synchronizer with fiber interfacing, 2 SDI inputs, 2 SDI outputs, single fiber cage but no SFP fitted, reference loop-through.

For more details on enclosure types please refer to datasheet IQH3B.

3G/HD/SD-SDI Flexible Fiber Optic Interfacing Module

The IQOTR32 is a user configurable fiber optic transceiver for bi-directional conversion of 3Gbps, HD and SD-SDI signals to 1310nm optical signals. Ideal for mixed coax and fiber workflows, the IQOTR32 allows the user to configure the inputs and outputs to match their infrastructure needs.

Features

- Single mode fiber optic receiver and transmitter for 3G/HD/SD-SDI signals
- Independent input selection for each channel, or all outputs follow input mode
- User selectable 3G/HD/SD-SDI outputs for fiber or coax inputs in accordance with SMPTE424M, SMPTE292M and SMPTE259M
- Input wavelength range 1260-1620 nm, output wavelength of 1310 nm
- 2 x GPI/O control interface

Why should you choose this module?

- Ideal for applications that require mixed coax and fiber interfacing, to integrate an existing router into a new 3G/HD operation for example
- Suitable for transporting 3G/HD-SDI signals over long distances either within the facility or between sites
- 2 x GPI control interface allows external control of input selection or status reporting
- Lower weight and higher density compared with copper cables
- Full RollCall and SNMP compatibility allows easy integration with SAM Centra, or third party, network management systems providing an all -inclusive monitoring and control solution


Inputs & Outputs - IQH3A/1A/3B enclosures



IQOTR3299-1B3, IQOTR3299-1A3

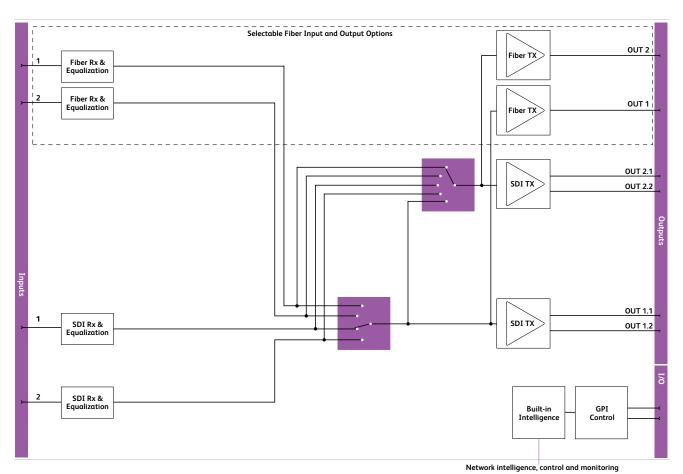


IQOTR32991B3G, IQOTR32991A3G



IQOTR32992B3R, IQOTR32992A3R

3G/HD/SD-SDI Flexible Fiber Optic Interfacing Module



Block Diagram for IQOTR3299-1B3

Technical Specification

Inputs and Outputs

Signal Inputs

Electrical 3 GBit/s HD-SDI, 1.485 GBit/s HD-SDI or 270 Mbit/s

SD-SDI

Connector / Format BNC/ 75 ohm panel jack Conforms to: SMPTE 424M (HD level A/B)

SMPTE 292M (HD) SMPTE 259M-C (SD)

Inputs

Input 1 Cable Length Up to 70m Belden 1694A @ 3 Gbit/s (40m with

relay rear version)

Up to 160m Belden 1694A @ 1.5 Gbit/s >350m Belden 1694A @ 270 Mbit/s

Input 2 Cable Length Up to 60m Belden 1694A @ 3 Gbit/s (40m with

relay rear version)

Up to 100m Belden 1694A @ 1.5 Gbit/s Up to 100m Belden 1694A @ 270 Mbit/s

Fiber Signal Input

Inputs Up to

Optical 3 GBit/s HD-SDI, 1.485 GBit/s HD-SDI or 270 Mbit/s

SD-SDI

Connector / Format LC singlemode Conforms to: SMPTE 297-2006

SMPTE 424M (HD level A/B)

SMPTE 292M (HD) SMPTE 259M-C (SD) Signal Outputs

Electrical 3 GBit/s HD-SDI, 1.485Gbit/s HD-SDI or 270 Mbit/s

SD-SDI

Connector / Format BNC/ 75 ohm panel jack Outputs 2 x 2 selectable reclocked Conforms to: SMPTE 424M (HD level A/B)

SMPTE 292M (HD) SMPTE 259M-C (SD)

Fiber Signal Output

Connector / Format

Optical 3 GBit/s HD-SDI, 1.485 Gbit/s HD-SDI or 270 Mbit/s

SD-SDI LC singlemode

Conforms to SMPTE 297-2006 SMPTE 424M (HD level A/B)

SMPTE 292M (HD) SMPTE 259M-C (SD)

Outputs Up to 2, selectable per Channel

Control Interface

GPI I/O 2 x closing contact via screw terminal connector

(ST)

3G/HD/SD-SDI Flexible Fiber Optic Interfacing Module

Technical Specification cont...

Controls

Indicators

OK (Green) Power **CPU** running OK (Green flashing) OK (Yellow flashing) **FPGA** running Status OK (Green) Warning (Yellow) Error (Red)

OK (Green) Input 1 OK (Green) Input 2 Rx 1 OK (Green)

Controls

Video Controls

Output 1 Select Serial 1, Serial 2, RX1, RX2

Output 2 Select Serial 1, Serial 2, RX1, RX2, Follow Output 1

Selection

Laser Disable On/Off

Other Controls

16 x Save, Recall, Rename **User Memories**

GPI Inputs Memory recall 1 to 16, Memory toggle **GPI** Outputs Input Present or Loss for SDI 1, 2, Fiber 1, 2 **Memory Naming** User configurable naming of memories 1 - 16

Video Input Status Information Window

Up to 70 RollTrack destinations RollTrack Index Optical Logging* Tx Laser Bias High Warning Tx Power Low Warning Tx Power High Warning

Laser Wavelenath Input 1 (2) Rx Power High Warning

Input 1 (2) Rx Power Low Warning Input 1 (2) Rx Power Measurement

RollTrack Sources Unused, Input Present (1&2, Fiber 1 & 2), Input

Loss (1&2, Fiber 1 & 2), Output Rate/Std (1&2), Out 1 Selects (In1 & 2 & Rx1 & Rx2), Out 2 Selects (In1 & 2 & Rx1 & Rx2), Fiber Rx Power OK (1&2), Fiber Rx Power Fail (1&2), Fiber Tx Power OK (1&2), Fiber Tx Power Fail (1&2), Fiber Tx Bias OK (1&2),

Fiber Tx Bias High (1&2)

Factory Default Resets all module settings to factory specified

default values and clears memories

Default Settings Resets all module settings to factory specified

defaults but does not clear memories

Restart Software restart of the module Module Information

"Reports following module information: Software version, Serial number, Build number, KOS version,

Firmware version, PCB version

Specifications

3Gbit/s SDI, SMPTE 424M Electrical 1.5Gbit/s HD-SDI, SMPTE 292M

270 Mbit/s SDI, SMPTE 259M-C / DVB-ASI

Connector / Format BNC/75ohm panel jack on standard IQ

connector panel

Return loss >-15dB (270Mbit/s, 1.5Gbit/s)

>-10dB (3Gbit/s)

Output Jitter SD-SDI 0.2 UI (10Hz) / 0.2 UI (1KHz)

3G/HD-SDI 1.0 UI (10Hz) / 0.2 UI (100KHz)

Optical 1310 nm Tx

Wavelength 1310 nm Spectral width (FWHM) >1.5 nm (typ)

0 to -5 dBm typical (-2 dBm typical) Output power

Rise and Fall Time 135 ps @ 3Gbit/s

270 ps @ 1.5Gbit/s 1.5 ns @ 270Mbit/s

Extinction ratio >7.5:1 (typ)

Optical Return Loss -27 dB

Up to 30 Km @ 270Mbit/s Link distance Up to 21 Km @ 1.5Gbit/s

Up to 10 Km @ 3Gbit/s

Optical Rx

Input wavelength range Min. 1260 nm, Max. 1620 nm

Input Sensitivity -21 dBm

Optical power input

ranae > -0 dBm, < -20 dBm Link distance Up to 30 Km @ 270Mbit/s Up to 21 Km @ 1.5Gbit/s

Up to 10 Km @ 3Gbit/s

Video Standards

1125(1080)/50p (A & B), 1125(1080)/59p (A & B)

750(720)/50p, 750(720)/59p, 1125(1080)/25i, 1125(1080)/29i 625(576)/25i, 525(480)/29i

Power Consumption

Module Power Consumption

8.8W Max (A Frames)

8.5 PR (B Frames)

9W (PR) Max with relay bypass

3G/HD/SD-SDI Flexible Fiber Optic Interfacing Module

Ordering Information

Order codes for IQH3B enclosures

IQOTR32992B3R

Flexible dual channel fiber optic transceiver for 3G/HD/SD-SDI with relay input bypass. $2 \times 3GHD/SD-SDI$ inputs, $6 \times 3G/HD/SD-SDI$ outputs, single fiber cage but no SFP fitted.

IQOTR3299-1B3

Flexible dual channel fiber optic transceiver for 3G/HD/SD-SDI. $2 \times 3GHD/SD-SDI$ inputs, $4 \times 3G/HD/SD-SDI$ outputs, single fiber cage but no SFP fitted.

IQOTR32991B3G

Flexible dual channel fiber optic transceiver for 3G/HD/SD-SDI with GPIs. 2×3 GHD/SD-SDI inputs, 3×3 G/HD/SD-SDI outputs, 2×3 GHD, single fiber cage but no SFP fitted.

Fiber SFP options

FC1-13T1 - Single 1310nm Tx

FC1-13T2 - Dual 1310nm Tx

FC1-15T1 - Single 1550nm Tx

FC1-15T2 - Dual 1550nm Tx

FC1-R1 - Single Rx

FC1-R2 - Dual Rx

FC1-13TR - Transceiver 1310nm/Rx

FC1-HDBT2 - HD-BNC Dual Tx

FC1-HDBR2 - HD-BNC Dual Rx

FC1-HDMI2 - HDMI Tx with 2m cable

CWDM Tx - Wavelengths available on request

Note: Fiber SFP type must be ordered in addition to the module.

Order codes for IQH3A/1A enclosures

IQOTR32992A3R

Flexible dual channel fiber optic transceiver for 3G/HD/SD-SDI with relay input bypass. $2 \times 3GHD/SD-SDI$ inputs, $6 \times 3G/HD/SD-SDI$ outputs, single fiber cage but no SFP fitted.

IQOTR3299-1A3

Flexible dual channel fiber optic transceiver for 3G/HD/SD-SDI. $2 \times 3G/HD/SD-SDI$ inputs, $4 \times 3G/HD/SD-SDI$ outputs, single fiber cage but no SFP fitted.

IQOTR32991A3G

Flexible dual channel fiber optic transceiver for 3G/HD/SD-SDI with GPIs. 2×3 GHD/SD-SDI inputs, 3×3 G/HD/SD-SDI outputs, 2×3 GHD, single fiber cage but no SFP fitted.

For more details on enclosure types please refer to datasheet IQH3B

3G/HD/SD-SDI Re-clocking Distribution Amplifier with Fiber I/O

The IQFDA30 provides a HD-SDI 3 Gbit/s, 1.5 Gbit/s or 270 Mbit/s SD-SDI input with both SDI and Fiber optic outputs in a single width package. Its 80m 3G, 170m HD input equalization performance and non re-clocking distribution of wideband signals make it ideal for all distribution applications. Fiber signals can also be received and distributed as SDI depending on the chosen SFP device type.

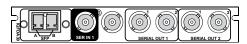
Features

- Intelligent 3Gbps SDI, HD-SDI and SD-SDI re-clocking distribution amplifier
- Will distribute DVB-ASI and other wide-band signals
- Equalizes up to 80m at 3 Gbit/s, 170m at 1.5 Gbit/s and 300m at 270 Mbit/s when using Belden 1694A cable
- Standards supported:
 - 3G-HD to SMPTE424M
 - HD-SDI to SMPTE292M
 - SD-SDI to SMPTE259M-C
 - DVB-ASI
 - SMPTE 297-2006
- 1310 nm, 1550 nm and CWDM Output wavelengths available
- RollCall monitoring allows all signal paths to be managed

Why should you choose this module?

- The IQFDA30 is an extremely space efficient hybrid distribution amplifier for mixed fiber and copper workflows
- Useful for critical installation thanks to outstanding input equalization capability

Order codes



IQFDA3000-1A3, IQFDA3000-1B3
3G/HD/SD-SDI Re-clocking Distribution
Amplifier with Fiber I/O. 1 SDI input, 1 optical input or 2 optical outputs, 4 SDI outputs.

Fiber SFP options

FC1-13T1 with single fiber transmitter (1310nm)

FC1-13T2 with dual fiber transmitter (1310nm)

FC1-15T1 with single fiber transmitter (1550nm)

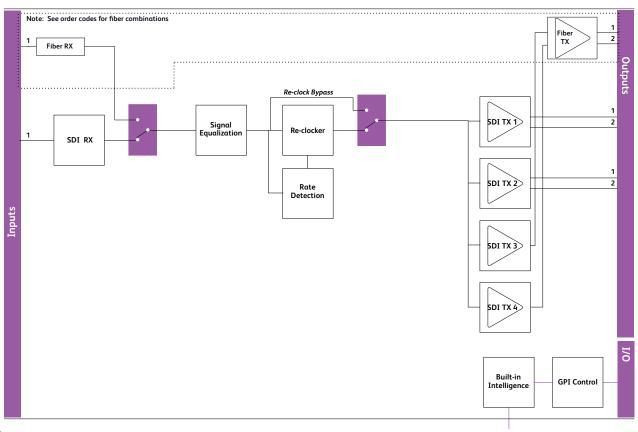
FC1-15T2 with dual fiber transmitter (1550nm)

FC1-R1 with single fiber receiver

FC1-13TR with single fiber transceiver (1310nm)

Note: Fiber SFP type must be ordered in addition to the module.

For more details on enclosure types please refer to Frames and Hardware section.



3G/HD/SD-SDI Re-clocking Distribution Amplifier with Fiber I/O

Technical Specification

Inputs and Outputs

Signal Input

SDI input

Input cable length

Up to 80m Belden 1694A @ 3 Gbit/s

Up to 170m Belden 1694A

@ 1.5 Gbit/s

Up to 300m Belden 1694A

@ 270 Mbit/s

Fiber Signal Input

Inputs

3 GBit/s HD-SDI, 1.485 GBit/s HD-SDI or 270 Mbit/s Optical SD-SDI

Connector / Format

LC singlemode SMPTE 297-2006 Conforms to:

SMPTE 424M (HD level A/B)

SMPTE 292M (HD) SMPTE 259M-C (SD)

Signal Outputs

SDI outputs up to 4

Fiber Signal Output

Outputs

Optical 3 GBit/s HD-SDI, 1.485 Gbit/s HD-SDI or 270 Mbit/s

SD-SDI

LC singlemode Connector / Format

SMPTE 297-2006 Conforms to

SMPTE 424M (HD level A/B) SMPTE 292M (HD) SMPTE 259M-C (SD)

Controls

Indicators

Power OK (Green) CPU OK (Green flashing)

OK (Green), Bypass (Orange), Loss (Red) Input 1

SFP A Selected (Green)

RollCall Functions Video Controls

Input 1 Format Select

SDI. Rx Laser Disable On/Off

Input 1 select Auto, 3G, HD, SD, DVB-ASI, Bypass (reclocking

off), Output

Input status Present, Loss/Unknown, Data Rate

Other Controls

RollTrack Index

Name, save and recall 16 user memories User memories Memory Naming User configurable naming of memories 1 - 16 Video Input Status

Information Window Logging

Input 1 Type Input 1 Data Rate Input 1 Present Input 1 Error Input 1 Loss

Optical Logging* Tx Laser Bias High Warning

Tx Power Low Warnina Tx Power High Warning

Laser Wavelength Input 1 Rx Power High Warning Input 1 Rx Power Low Warning

Input 1 Rx Power Measurement Up to 16 RollTrack destinations

RollTrack controls On/Off, Index, Source, Address, Command,

Status, Sending

RollTrack Sources Unused, Input Present, Input Loss, Input Rate,

Fiber Rx Power OK, Fiber Rx Power Fail, Fiber Tx Bias OK (1&2), Fiber Tx Bias High (1&2), Fiber Tx

Bias Low (1&2)

Factory Default Resets all module settings to factory specified

default values and clears memories

Default Settinas Resets all module settings to factory specified

defaults but does not clear memories Software restart of the module

Restart Module Information

"Reports following module information: Software version, Serial number, Build number,

KOS version, Firmware version, PCB version

Specifications

3Gbit/s SDI, SMPTE 424M Electrical

1.5Gbit/s HD-SDI, SMPTE 292M

270 Mbit/s SDI, SMPTE 259M-C / DVB-ASI

BNC/75ohm panel jack on standard SAM Connector / format

connector panel

Return loss >-15dB (270Mbit/s, 1.5Gbit/s)

>-10dB (3Gbit/s)

Output jitter SD-SDI 0.2 UI (10Hz) / 0.2 UI (1KHz)

3G/HD-SDI 1.0 UI (10Hz) / 0.2 UI (100KHz)

Optical 1310 nm Tx

1310 nm Wavelength Spectral width (FWHM) >1.5 nm (typ)

Output power 0 to -5 dBm typical (-2 dBm typical)

135 ps @ 3Gbit/s Rise and Fall Time 270 ps @ 1.5Gbit/s

1.5 ns @ 270Mbit/s >7.5:1 (typ)

Extinction ratio Optical Return Loss -27 dB

Up to 30 Km @ 270Mbit/s Link distance

Up to 21 Km @ 1.5Gbit/s Up to 10 Km @ 3Gbit/s

Optical Rx

Input wavelength range Min. 1260 nm, Max. 1620 nm

Input Sensitivity -21 dBm

Optical power input

> -0 dBm, < -20 dBm ranae Up to 30 Km @ 270Mbit/s Link distance

Up to 21 Km @ 1.5Gbit/s Up to 10 Km @ 3Gbit/s

Power Consumption

Module power

consumption 4 W Max (A Frames)

4 PR Max (B Frames)

Dual Channel 3G/HD/SD-SDI Re-clocking Distribution Amplifier with Fiber I/O

The IQFDA31 provides dual HD-SDI 3 Gbit/s, 1.5 Gbit/s or 270 Mbit/s SD-SDI inputs with both SDI and Fiber optic outputs in a single width package. Flexible routing of inputs to outputs allows the module to operate as single or dual channel mixing fiber and copper I/O. Input signal loss detection enables switching from a main to back-up feed automatically, providing emergency changeover functionality. Its 80m 3G, 170m HD input equalization performance and non reclocking distribution of wide-band signals make it ideal for all distribution applications.

Features

- Dual channel Intelligent 3Gbps SDI, HD-SDI and SD-SDI re-clocking distribution amplifier
- Flexible selection of inputs allows single or dual channel operation
- Input signal monitoring allows auto-changeover functionality to provide emergency switching
- Will distribute DVB-ASI and other wide-band signals
- Equalizes up to 80m at 3 Gbit/s, 170m at 1.5 Gbit/s and 300m at 270 Mbit/s when using Belden 1694A cable
- Standards supported:
 - 3G-HD to SMPTE424M
 - HD-SDI to SMPTE292M
 - SD-SDI to SMPTE259M-C
 - DVB-ASI
 - SMPTE 297-2006
- 1310 nm, 1550 nm and CWDM Output wavelengths available
- RollCall monitoring allows all signal paths to be managed
- Extremely compact up to 32 channels in 3RU for use where space is at a premium

Why should you choose this module?

- The IQFDA31 is an extremely space efficient hybrid distribution amplifier for mixed fiber and copper workflows
- Useful for critical installation thanks to outstanding input equalization capability
- Can be used for current HD/SD systems that will later upgrade to 1080p50/60 operations

Order codes



IQFDA3100-1A3, IQFDA3100-1B3
Dual Channel 3G/HD/SD-SDI
Re-clocking Distribution Amplifier with Fiber
I/O. 2 SDI inputs, 2 Optical input/outputs, 4 SDI
outputs selectable per input.

Fiber SFP options

FC1-13T1 with single fiber transmitter (1310nm)

FC1-13T2 with dual fiber transmitter (1310nm)

FC1-15T1 with single fiber transmitter (1550nm)

FC1-15T2 with dual fiber transmitter (1550nm)

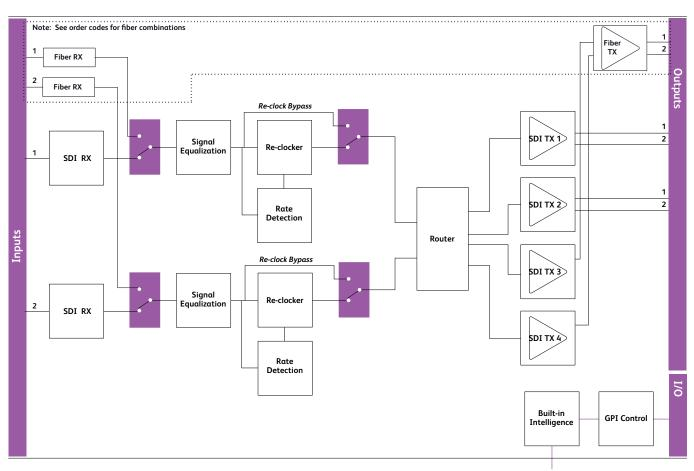
FC1-R1 with single fiber receiver

FC1-13TR with single fiber transceiver (1310nm)

Note: Fiber SFP type must be ordered in addition to the module.

For more details on enclosure types please refer to Frames and Hardware section.

Dual Channel 3G/HD/SD-SDI Re-clocking Distribution Amplifier with Fiber I/O



Block Diagram for IQFDA3100-1A3

Network Intelligence, Control & Monitoring

Technical Specification

Inputs and Outputs

Signal Input

SDI inputs

Up to 80m Belden 1694A Input cable length

@ 3 Gbit/s

Up to 170m Belden 1694A

@ 1.5 Gbit/s

Up to 300m Belden 1694A

@ 270 Mbit/s

Note: When using mixed HD and SD inputs it is recommended that cable lengths do not exceed the HD specification of 140m.

Fiber Signal Input

Inputs

3 GBit/s HD-SDI, 1.485 GBit/s HD-SDI or 270 Mbit/s Optical

SD-SDI

Connector / Format LC singlemode Conforms to: SMPTE 297-2006

SMPTE 424M (HD level A/B) SMPTE 292M (HD)

SMPTE 259M-C (SD)

Signal Outputs

SDI outputs up to 12, Group selectable per input

Fiber Signal Output Outputs

Up to 2, selectable per Channel 3 GBit/s HD-SDI, 1.485 Gbit/s HD-SDI or 270 Mbit/s Optical

SD-SDI

Connector / Format LC singlemode Conforms to SMPTE 297-2006

SMPTE 424M (HD level A/B) SMPTE 292M (HD)

SMPTE 259M-C (SD)

Control Interface GPI

Up to 2 x GPI (I/O configurable) TTL compatible, active low driven Electrical Connector / format BNC/75 ohm panel jack on standard SAM

connector panel

IQFDA31

Dual Channel 3G/HD/SD-SDI Re-clocking Distribution Amplifier with Fiber I/O

Technical Specification

Controls

Indicators

Power OK (Green)
CPU OK (Green flashing)

Input 1 OK (Green), Bypass (Orange), Loss (Red) Input 2 OK (Green), Bypass (Orange), Loss (Red)

SFP A Selected (Green)
SFP B Selected (Green)

RollCall Functions
Video Controls

Input 1 Format Select SDI, Rx Input 2 Format Select SDI, Rx

Output 1 Select Serial 1, Serial 2
Output 2 Select Serial 1, Serial 2
Output 3 Select Serial 1, Serial 2
Output 4 Select Serial 1, Serial 2
Cutput 4 Select Serial 1, Serial 2
Laser Disable On/Off

Input 1 (2) select Auto, 3G, HD, SD, DVB-ASI, Bypass (reclocking

off), Output

Input status Present, Loss/Unknown, Data Rate

Other Controls

User memories Name, save and recall 16 user memories

Memory Naming User configurable naming of memories 1 – 16

GPI input Activates on contact closure: - select config 1 or

2

GPI output Produces an output for: Config 1 selected,

Config 2 selected, Input 1 error, Input 2 error

Information Window

Logging

Video Input Status Input 1 (2) Type

Input 1 (2) Data Rate Input 1 (2) Present Input 1 (2) Error Input 1 (2) Loss

Optical Logging* Tx Laser Bias High Warning

Tx Power Low Warning
Tx Power High Warning

Laser Wavelength Input 1 (2) Rx Power High Warning

Input 1 (2) Rx Power Low Warning Input 1 (2) Rx Power Measurement Up to 16 RollTrack destinations

RollTrack Index Up to 16 RollTrack destinations
RollTrack controls On/Off, Index, Source, Address, Command,

Status, Sending

RollTrack Sources Unused, Input Present (1&2, Fiber 1 & 2), Input

Loss (1&2, Fiber 1 & 2), Output Rate/Std (1&2), Out 1 Selects (In1 & 2 & Rx1 & Rx2), Out 2 Selects (In1 & 2 & Rx1 & Rx2), Fiber Rx Power OK (1&2), Fiber Rx Power Fail (1&2), Fiber Tx Bias OK (1&2), Fiber Tx Bias High (1&2), Fiber Tx Bias Low (1&2) Resets all module settings to factory specified

Factory Default Resets all module settings to factory specified default values and clears memories

Default Settings Resets all module settings to factory specified

defaults but does not clear memories

Restart Software restart of the module

Module Information "Reports following module information:

Software version, Serial number, Build number, KOS version, Firmware version, PCB version

Specifications

Electrical 3Gbit/s SDI, SMPTE 424M

1.5Gbit/s HD-SDI, SMPTE 292M

270 Mbit/s SDI, SMPTE 259M-C / DVB-ASI

Connector / format BNC/75ohm panel jack on standard SAM

connector panel

Return loss >-15dB (270Mbit/s, 1.5Gbit/s)

>-10dB (3Gbit/s)

Output jitter SD-SDI 0.2 UI (10Hz) / 0.2 UI (1KHz)

3G/HD-SDI 1.0 UI (10Hz) / 0.2 UI (100KHz)

Optical 1310 nm Tx

Wavelength 1310 nm Spectral width (FWHM) >1.5 nm (typ)

Output power 0 to -5 dBm typical (-2 dBm typical)

Rise and Fall Time 135 ps @ 3Gbit/s 270 ps @ 1.5Gbit/s 1.5 ns @ 270Mbit/s

Extinction ratio >7.5:1 (typ)
Optical Return Loss -27 dB

Link distance Up to 30 Km @ 270Mbit/s

Up to 21 Km @ 1.5Gbit/s Up to 10 Km @ 3Gbit/s

Optical Rx

Input wavelength range Min. 1260 nm, Max. 1620 nm

Input Sensitivity -21 dBm

Optical power input

range > -0 dBm, < -20 dBm Link distance Up to 30 Km @ 270Mbit/s Up to 21 Km @ 1.5Gbit/s Up to 10 Km @ 3Gbit/s

Power Consumption

Module power

consumption 4 W Max (A Frames)

4 PR Max (B Frames)

IQOTX80-84

3G/HD/SD-SDI Multi-Channel Fiber Transmitter

The IQOTX80-84 range converts eight 3G/HD/SD-SDI signals into single mode fiber optic signals. The unit is available in single or dual width versions with either HDBNC or BNC connectors with a range of fiber wavelength transmitters suitable for CWDM applications.

Features

- Multi-channel Single mode fiber optic Transmitter for 3G/HD/SD-SDI signals
- Output wavelengths from 1270nm to 1610nm suitable for CWDM applications
- Reclocking for 3 Gbit/s, 1.5 Gbit/s HD-SDI and 270 Mbit/s SDI signals, or asynchronous operation for other frequencies (input range 50 Mbit/s to 3 Gbit/s)

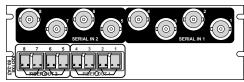
Why should you choose this module?

- Suitable for transporting 3G/HD-SDI signals over long distances either within the facility or between sites
- · Lower weight and higher density compared with copper cables
- Full RollCall and SNMP compatibility allows easy integration with SAM Centra, or third party, network management systems providing an allinclusive monitoring and control solution

Order codes



IQOTX8079-1A3 - HD-BNC & LC/PC Connectors



IQOTX8080-2A3 BNC & LC/PC Connectors

IQOTX8079-1A3, IQOTX8080-2A3, IQOTX8079-1B3, IQOTX8080-2B3 3G/HD/SD-SDI multi-channel fiber transmitter. 8 x 3G/HD/SD-SDI inputs, 8 x 1310nm optical outputs.

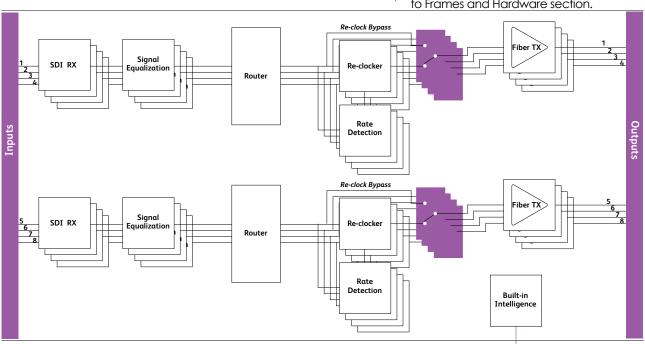
IQOTX8179-1A3, IQOTX8180-2A3, IQOTX8179-1B3, IQOTX8180-2B3 As IQOTX80 but fitted with 1550nm optical transmitters.

IQOTX8279-1A3, IQOTX8280-2A3, IQOTX8279-1B3, IQOTX8280-2B3 As IQOTX80 but fitted with 1270-1410nm CWDM optical transmitters.

IQOTX8379-1A3, IQOTX8380-2A3, IQOTX8379-1B3, IQOTX8380-2B3 As IQOTX80 but fitted with 1470-1610nm CWDM optical transmitters.

IQOTX8479-1A3, IQOTX8480-2A3, IQOTX8479-1B3, IQOTX8480-2B3 3G/HD/SD-SDI multi-channel fiber transmitter. 8 x 3G/HD/SD-SDI inputs, 4 x 1310nm and 4 x 1550nm optical outputs.

For more details on enclosure types please refer to Frames and Hardware section.



IQOTX80-84

3G/HD/SD-SDI Multi-Channel Fiber Transmitter

Technical Specification

Inputs and Outputs

Signal Inputs

SDI Inputs

Input Cable Length Up to 80m Belden 1694A @

3 Gbit/s

Up to 140m Belden 1694A @

1.5 Gbit/s

Inputs 1-3, up to 350m Belden 1694A @

270 Mbit/s

Inputs 4-8, up to 160m Belden 1694A @

270 Mbit/s

Fiber Signal Output

3 GBit/s HD-SDI, 1.485 Gbit/s HD-SDI or 270 Mbit/s Optical

SD-SDI

Connector / Format LC singlemode

Conforms to SMPTE 297-2006

SMPTE 424M (HD level A/B) SMPTE 292M (HD) SMPTE 259M-C (SD)

Outputs x 8

Controls

Indicators

Power OK (Green)

OK (Green flashing) **CPU**

Input 1-8 3G-OK (Blue), HD-OK (Green), SD-OK (Yellow),

Bypass (Rate color flashing),

Loss (Red)

Video Controls

Input 1 - 8 rate select 3G, HD, SD, other On/Off Reclock bypass Output 1-4 select Input 1 - 4 Output 5-8 select Input 5 - 8 Laser Disable On/Off/Input Error

Input 1 - 4 Configuration Input 5 - 8 Configuration

Configuration Rules Primary Input OK

Primary Input Error Secondary Input Error

Mode Use Config 1

Use Config 2 Use Rules

Delay for Rules Actions OK Timer 0 - 5s

Error Timer 0 - 5s

Input status Present, Loss, Unknown,

Data Rate

Input 1 - 8 Identifier Logging

Input 1 - 8 Name Input 1 - 8 Type Input 1 - 8 Data Rate Input 1 - 8 Present Input 1 - 8 Error Input 1 - 8 Loss

Output 1 - 8 Tx Laser Bias High Warning Optical Logging

Output 1 - 8 Tx Laser Bias Current Output 1 - 8 Tx Power Low Warning Output 1 - 8 Tx Power High Warning

Output 1 - 8 Tx Power Output 1 - 8 Wavelength Output 1 - 8 SFP State

RollTrack controls On/Off, Index, Source, Address, Command,

Status, Sendina

RollTrack Sources Unused

Input 1 - 8 Present

Input 1 - 8 Rate Unknown

Input 1 - 8 Error Input 1 - 8 Loss Input 1 - 8 3G Input 1 - 8 HD Input 1 - 8 SD

Output 1 - 8 Tx Laser Bias High/Low Warning,

Other Controls

User memories Name, save and recall 16 user memories

Specifications

3Gbit/s SDI, SMPTE 424M Electrical

1.5Gbit/s HD-SDI, SMPTE 292M

270 Mbit/s SDI, SMPTE 259M-C / DVB-ASI Connector / format BNC/75ohm panel jack on standard SAM

connector panel

>-15dB (270Mbit/s, 1.5Gbit/s) Return loss

>-10dB (3Gbit/s)

Output jitter SD-SDI 0.2 UI (10Hz) / 0.2 UI (1KHz)

3G/HD-SDI 1.0 UI (10Hz) / 0.2 UI (100KHz)

Optical Tx

Wavelength 1310 nm Spectral width (FWHM) >1.5 nm (typ)

Output power 0 to -5 dBm typical (-2 dBm typical)

Rise and Fall Time 135 ps @ 3Gbit/s

270 ps @ 1.5Gbit/s 1.5 ns @ 270Mbit/s

Extinction ratio >7.5:1 (typ) Link distance

Up to 30 Km @ 270Mbit/s Up to 21 Km @ 1.5Gbit/s

Up to 10 Km @ 3Gbit/s

Wavelength 1550 nm Spectral width (FWHM) 1 nm 4 to 0 dBm Output power Rise and Fall Time 135 ps @ 3Gbit/s

270 ps @ 1.5Gbit/s 1.5 ns @ 270Mbit/s

Extinction ratio >7.5:1 (tvp)

Up to 50 Km @ 270Mbit/s, 1.5Gbit/s or 3Gbit/s Link distance

CWDM

Wavelength 1270 - 1610 nm

Spectral width (FWHM) 1 nm

5 to 0 dBm (2.5 dBm Typ) Output power Rise and Fall Time 130 ps @ 3Gbit/s 175 ps @ 1.5Gbit/s

300 ps @ 270Mbit/s

Extinction ratio >9 dB

Power Consumption

Module Power Consumption

9.5W Max (A Frames) 8 PR (B Frames)

IQORX80

3G/HD/SD-SDI Multi-Channel Fiber Receiver

The IQORX80 converts eight single mode fiber optic signals to 3G/HD/SD-SDI signals. The unit is available in single or dual width versions with either DIN1.0/2.3, HDBNC or BNC connectors with a wide band receiver suitable for CWDM applications.

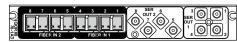
Features

- Multi-channel Single mode fiber optic receiver for 3G/HD/SD-SDI signals
- Input wavelengths from 1260nm to 1620nm suitable for CWDM applications

Why should you choose this module?

- Suitable for transporting 3G/HD-SDI signals over long distances either within the facility or between sites
- Lower weight and higher density compared with copper cables
- Full RollCall and SNMP compatibility allows easy integration with SAM Centra, or third party, network management systems providing an allinclusive monitoring and control solution

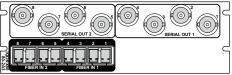
Order codes



IQORX8079-1A3

IQORX8079-1A3, IQORX8079-1B3

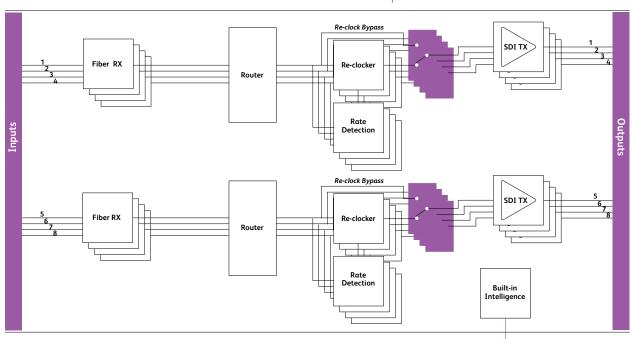
3G/HD/SD-SDI multi-channel fiber receiver. 8 x optical inputs, 8 x 3G/HD/SD-SDI outputs (HD-BNC).



IQORX8080-2A3

IQORX8080-2A3, IQORX8080-2B3 3G/HD/SD-SDI multi-channel fiber receiver. 8 x optical inputs, 8 x 3G/HD/SD-SDI outputs (BNC).

For more details on enclosure types please refer to Frames and Hardware section.



Block Diagram for IQORX8080-2A3

IQORX80

3G/HD/SD-SDI Multi-Channel Fiber Receiver

Technical Specification

Inputs and Outputs

Fiber Signal Input

Inputs

Optical 3 GBit/s HD-SDI, 1.485 GBit/s HD-SDI or 270 Mbit/s

SD-SDI

Connector / Format LC singlemode SMPTE 297-2006 Conforms to:

SMPTE 424M (HD level A/B)

SMPTE 292M (HD)

SMPTE 259M-C (SD)

Signal Outputs

SDI Outputs 8 x

Controls Indicators

OK (Green) Power **CPU** OK (Green flashing)

3G-OK (Blue), HD-OK (Green), SD-OK (Yellow), Input 1-8

Bypass (Rate color flashing),

Loss (Red)

Video Controls

Input 1 - 8 rate

select 3G, HD, SD, other

Reclock bypass On/Off Output 1-4 select Input 1 - 4 Input 5 - 8 Output 5-8 select Output Mute On/Off Output Mute on I/P Error On/Off Input 1 - 4 Configuration Input 5 - 8 Configuration 1.2

Configuration Rules Primary Input OK

Primary Input Error

Secondary Input Error

Mode Use Config 1

Use Config 2

Use Rules OK Timer 0 - 5s Delay for Rules Actions

Error Timer 0 - 5s

Input status Present, Loss, Unknown,

Data Rate

Logging Input 1 - 8 Identifier

Input 1 - 8 Name Input 1 - 8 Type Input 1 - 8 Data Rate Input 1 - 8 Present Input 1 - 8 Error Input 1 - 8 Loss

Input 1 - 8 Rx Power High Warning Optical Logging

Input 1 - 8 Rx Power Low Warning Input 1 - 8 Rx Power Measurement

Input SFP 1-8 State

RollTrack controls On/Off, Index, Source, Address, Command,

Status, Sendina

RollTrack Sources Unused

Input 1 - 8 Present

Input 1 - 8 Rate Unknown

Input 1 - 8 Error Input 1 - 8 Loss Input 1 - 83G Input 1 - 8 HD Input 1 - 8 SD

Input 1 - 8 Rx Power High Warning,

Input 1 - 8 Rx Power Low Warning,

Other Controls

User memories Name, save and recall 16 user memories

Specifications

Electrical 3Gbit/s SDI, SMPTE 424M

1.5Gbit/s HD-SDI, SMPTE 292M

270 Mbit/s SDI, SMPTE 259M-C / DVB-ASI BNC/75ohm panel jack on standard SAM

Connector / format connector panel

Return loss >-15dB (270Mbit/s, 1.5Gbit/s)

>-10dB (3Gbit/s)

Output jitter SD-SDI 0.2 UI (10Hz) / 0.2 UI (1KHz)

3G/HD-SDI 1.0 UI (10Hz) / 0.2 UI (100KHz)

Optical Rx

Input wavelength range Min. 1260 nm, Max. 1620 nm

-21 dBm Input Sensitivity

Optical power input

>-0 dBm, <-20 dBm

Optical return loss -27 dB

Link distance Up to 30 Km @ 270Mbit/s Up to 21 Km @ 1.5Gbit/s

Up to 10 Km @ 3Gbit/s

Power Consumption

Module Power Consumption

9.5W Max (A Frames) 7.5 PR (B Frames)

IQOTR40-45

3G/HD/SD-SDI Multi-Channel Fiber Transceiver

The IQOTR40-45 range provides bi-directional conversion of four 3G/HD/SDI signals to/from single mode fiber optic signals. The unit is available in single or dual width versions with either HDBNC or BNC connectors with a range of fiber wavelength transmitters suitable for CWDM applications.

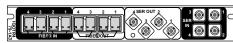
Features

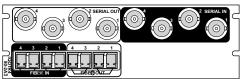
- Multi-channel Single mode fiber optic receiver for 3G/HD/SD-SDI signals
- Input wavelengths from 1260nm to 1620nm suitable for CWDM applications
- Multi-channel Single mode fiber optic Transmitter for 3G/HD/SD-SDI signals
- Output wavelengths from 1270nm to 1610nm suitable for CWDM applications
- Reclocking for 3 Gbit/s, 1.5 Gbit/s HD-SDI and 270 Mbit/s SDI signals, or asynchronous operation for other frequencies (input range 50 Mbit/s to 3 Gbit/s)

Why should you choose this module?

- Suitable for transporting 3G/HD-SDI signals over long distances either within the facility or between sites
- · Lower weight and higher density compared with copper cables
- Full RollCall and SNMP compatibility allows easy integration with SAM Centra, or third party, network management systems providing an allinclusive monitoring and control solution

Order codes





IQOTR4080-2A3 BNC & LC/PC Connectors

IQOTR4079-1A3, IQOTR4080-2A3, IQOTR4079-1B3, IQOTR4080-2B3 3G/HD/SD-SDI multi-channel fiber transceiver. 4 x 3G/HD/SD-SDI inputs, 4 x 1310nm optical outputs.

IQOTR4179-1A3, IQOTR4180-2A3, IQOTR4179-1B3, IQOTR4180-2B3 As IQOTR40 but fitted with 1550nm optical transmitters.

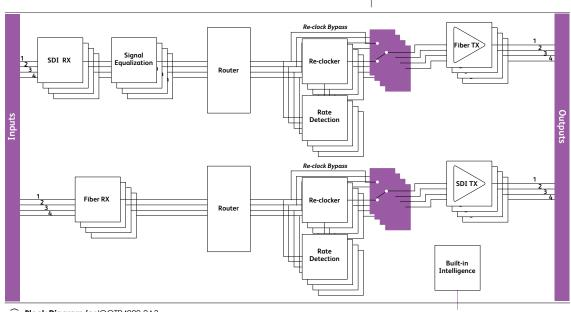
IQOTR4279-1A3, IQOTR4280-2A3, IQOTR4279-1B3, IQOTR4280-2B3 As IQOTR40 but fitted with 1270-1330nm CWDM optical transmitters.

IQOTR4379-1A3, IQOTR4380-2A3, IQOTR4379-1B3, IQOTR4380-2B3 As IQOTR40 but fitted with 1350-1410nm CWDM optical transmitters.

IQOTR4479-1A3, IQOTR4480-2A3, IQOTR4479-1B3, IQOTR4480-2B3 As IQOTR40 but fitted with 1470-1530nm CWDM optical transmitters.

IQOTR4579-1A3, IQOTR4580-2A3, IQOTR4579-1B3, IQOTR4580-2B3 As IQOTR40 but fitted with 1550-1610nm CWDM optical transmitters.

For more details on enclosure types please refer to Frames and Hardware section.



Block Diagram for IQOTR4080-2A3

Network Intelligence, Control & Monitoring

IQOTR40-45

3G/HD/SD-SDI Multi-Channel Fiber Transceiver

Technical Specification

Inputs and Outputs

Signal Inputs

SDI Inputs

Input Cable Length Up to 80m Belden 1694A @

3 Gbit/s

Up to 140m Belden 1694A @

1.5 Gbit/s

Inputs 1-3, up to 350m Belden 1694A @

270 Mbit/s

Inputs 4-8, up to 160m Belden 1694A @

270 Mbit/s

Signal Outputs

SDI Outputs x 4

Fiber Signal Input

Inputs Up to 4

Optical 3 GBit/s HD-SDI, 1.485 GBit/s HD-SDI or 270 Mbit/s

SD-SDI Connector / Format

LC singlemode Conforms to:

SMPTE 297-2006 SMPTE 424M (HD level A/B)

SMPTE 292M (HD) SMPTE 259M-C (SD)

Fiber Signal Output

Outputs

3 GBit/s HD-SDI, 1.485 Gbit/s HD-SDI or 270 Mbit/s Optical

SD-SDI

LC singlemode Connector / Format SMPTE 297-2006 Conforms to

SMPTE 424M (HD level A/B)

SMPTE 292M (HD) SMPTE 259M-C (SD)

Controls

Indicators

Power OK (Green) CPU OK (Green flashing)

Input 1-8 3G-OK (Blue), HD-OK (Green), SD-OK (Yellow),

Bypass (Rate color flashing),

Loss (Red)

Video Controls

Input 1 - 8 rate select 3G, HD, SD, other On/Off Reclock bypass Output 1-4 select Input 1 - 4 Output 5-8 select Input 5 - 8 On/Off/Input Error Laser Disable (Tx)

Output Mute (Rx) On/Off Output Mute on I/P Error (Rx) On/Off Input 1 - 4 Configuration 1.2

Input 5 - 8 Configuration

Primary Input OK Configuration Rules

Primary Input Error Secondary Input Error

Use Config 1 Mode

Use Config 2 Use Rules

Delay for Rules Actions OK Timer 0 - 5s

Error Timer 0 - 5s

Input status Present, Loss, Unknown,

Data Rate

Input 1 - 8 Identifier Logging

Input 1 - 8 Name Input 1 - 8 Type Input 1 - 8 Data Rate Input 1 - 8 Present Input 1 - 8 Error Input 1 - 8 Loss

Optical Logging Output 1 - 8 Tx Laser Bias High Warning

Output 1 - 8 Tx Laser Bias Current Output 1 - 8 Tx Power Low Warning Output 1 - 8 Tx Power High Warning

Output 1 - 8 Tx Power Output 1 - 8 Tx Wavelength Input 1 - 8 Rx Power High Warning Input 1 - 8 Rx Power Low Warning Input 1 - 8 Rx Power Measurement Input/Output 1 - 8 SFP State

RollTrack controls On/Off, Index, Source, Address, Command,

Status, Sending RollTrack Sources Unused

> Input 1 - 8 Present Input 1 - 8 Rate Unknown

Input 1 - 8 Error Input 1 - 8 Loss Input 1 - 83G Input 1 - 8 HD Input 1 - 8 SD

Output 1 - 8 Tx Laser Bias High/Low Warning

Input 1 - 8 Rx Power High Warning Input 1 - 8 Rx Power Low Warning

Other Controls

User memories Name, save and recall 16 user memories

Specifications

Electrical 3Gbit/s SDI, SMPTE 424M

1.5Gbit/s HD-SDI, SMPTE 292M 270 Mbit/s SDI, SMPTE 259M-C / DVB-ASI

Connector / format BNC/75ohm panel jack on standard SAM

connector panel

Return loss >-15dB (270Mbit/s, 1.5Gbit/s)

>-10dB (3Gbit/s)

Output jitter SD-SDI 0.2 UI (10Hz) / 0.2 UI (1KHz)

3G/HD-SDI 1.0 UI (10Hz) / 0.2 UI (100KHz)

Optical Rx

Input wavelength range Min. 1260 nm, Max. 1620 nm

Input Sensitivity -21 dBm

Optical power input

> -0 dBm, < -20 dBm range

Optical return loss -27 dB

Link distance Up to 30 Km @ 270Mbit/s

Up to 21 Km @ 1.5Gbit/s Up to 10 Km @ 3Gbit/s

Optical Tx

Extinction ratio

1310 nm Wavelength Spectral width (FWHM) >1.5 nm (typ)

0 to -5 dBm typical (-2 dBm typical) Output power Rise and Fall Time

135 ps @ 3Gbit/s 270 ps @ 1.5Gbit/s 1.5 ns @ 270Mbit/s

>7.5:1 (typ)

Up to 30 Km @ 270Mbit/s Link distance

Up to 21 Km @ 1.5Gbit/s Up to 10 Km @ 3Gbit/s

1550 nm Wavelength Spectral width (FWHM) 1 nm 4 to 0 dBm Output power 135 ps @ 3Gbit/s Rise and Fall Time

270 ps @ 1.5Gbit/s 1.5 ns @ 270Mbit/s

Extinction ratio >7.5.1 (typ)

Up to 50 Km @ 270Mbit/s, 1.5Gbit/s or 3Gbit/s Link distance

IQOTR40-45

3G/HD/SD-SDI Multi-Channel Fiber Transceiver

Technical Specification cont...

CWDM

Wavelength 1270 - 1610 nm

Spectral width (FWHM) 1 nm

5 to 0 dBm (2.5 dBm Typ) Output power Rise and Fall Time

130 ps @ 3Gbit/s 175 ps @ 1.5Gbit/s

300 ps @ 270Mbit/s

>9 dB Extinction ratio

Up to 30 Km @ 270Mbit/s Link distance

Up to 21 Km @ 1.5Gbit/s Up to 10 Km @ 3Gbit/s

Power Consumption

Module Power Consumption

9.5W Max (A Frames) 8 PR (B Frames)

IQCWM09-16

Fiber Optic Coarse Wave Division Multiplexing Module

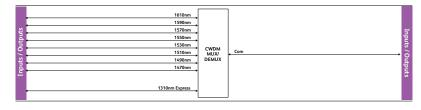
The IQCWM09, IQCWM10 and IQCWM16 are optical Coarse Wave Division Multiplexer/Demultiplexer modules. Occupying just a single slot of an IQ modular frame, the CWDM optical blocks themselves are completely passive devices and there are no other active components on the fully assembled modules. Both types are intended for use with the IQOTX80, IQORX80 and IQOTR40 series Fiber Optical Conversion modules. Connection to all ports are made at the rear of the modules using standard LC receptacles.

The IQCWM09 features 10 bi-directional optical paths (9 dedicated wavelengths + Common). The wavelength range for eight of the nine channels extends from 1470nm to 1610nm with 20nm separation between each. The wavelength for the ninth channel (often referred to as the 'Express Channel') is 1310nm.

The IQCWM10 has the same features as the IQCWM09 plus an 'Express Port' that includes an Optical Circulator for implementing bi-directional full duplex data transmission (e.g. Ethernet) using a single (1310nm) optical path.

The IQCWM16 features 17 bi-directional optical paths (16 dedicated wavelengths + Common). The 16 dedicated wavelength paths are spilt into two groups which are separated from the 'Common' port by an optical splitting filter.

Wavelengths for the first group of eight channels extends from 1610nm to 1470nm and 1410nm to 1270nm for the second group.

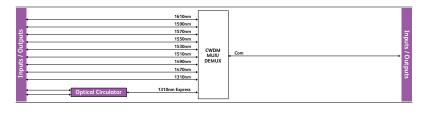


Order codes



IQCWM0900-1A - LC/PC Connectors

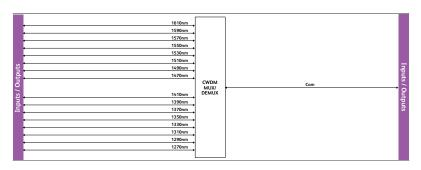
IQCWM0900-1A 10 port Fiber CWDM module. 10 bi-directional fiber connections (LC/PC), Common plus 1310, 1470, 1490, 1510, 1530, 1550, 1570, 1590, 1610nm optical wavelengths, plus 1310nm express channel.





IQCWM1000-1A - LC/PC Connectors

IQCWM1000-1A 11 port Fiber CWDM module. 11 bi-directional fiber connections (LC/PC), 1310nm Optical circulator Channel, Common, 1310, 1470, 1490, 1510, 1530, 1550, 1570, 1590, 1610nm optical wavelengths.





IQCWM1600-1A 17 port Fiber CWDM module. 17 bi-directional fiber connections (LC/PC), Common plus 1270, 1290, 1310, 1330, 1350, 1370, 1390, 1410, 1470, 1490, 1510, 1530, 1550, 1570, 1590, 1610nm optical wavelengths.

IQCWM09-16

Fiber Optic Coarse Wave Division Multiplexing Module

Technical Specification

Inputs and Outputs

Signal Inputs / Outputs IQCWM09 Optical

1 x Common 1 x 1310 nm Express 1 x 1470 nm 1 x 1490 nm 1 x 1510 nm 1 x 1530 nm 1 x 1550 nm 1 x 1570 nm 1 x 1590 nm 1 x 1590 nm

IQCWM10 Optical

1 x Common 1 x Optical Circulator 1 x 1310 nm 1 x 1470 nm 1 x 1490 nm 1 x 1510 nm 1 x 1530 nm 1 x 1550 nm 1 x 1570 nm 1 x 1570 nm 1 x 1590 nm 1 x 1610 nm

IQCWM16 Optical

1 x Common 1 x 1270 nm 1 x 1290 nm 1 x 1310 nm 1 x 1330 nm 1 x 1350 nm 1 x 1370 nm 1 x 1390 nm 1 x 1410 nm 1 x 1470 nm 1 x 1490 nm 1 x 1510 nm 1 x 1530 nm 1 x 1550 nm 1 x 1570 nm 1 x 1590 nm 1 x 1610 nm

LC singlemode

Connector / format

Controls
Card Edge Controls
NONE

Card Edge Indicators

NONE

Specifications

IQCWM9/10

 Connector Type
 LC

 Insertion Loss:
 < 2.6dB</td>

 Channel Spacing:
 20nm

 Pass band @ 0.5dB
 >=13nm

 Isolation:
 > 30dB

 Directivity:
 > 50dB

 Return Loss:
 > 45dB

IQCWM16

Connector Type IC <5dB <5dB <20nm <5dB <20nm <5dB <20nm <20n

Power Consumption

Module power consumption

nsumption No power requirement as passive module

design

Note: This module can only be installed in IQH3A, IQH3B, IQH1A or IQH1P enclosures. As the card is fitted from the rear of the enclosure at least 435 mm clearance is required behind

the enclosure installation.

IQPFS22/24

Dual and Quad 1 x 2 Fiber Optic Splitter Modules

IQPFS22 and IQPFS24 provide optical 1 x 2 splitting, with either two or four channels per module respectively.

The IQ Passive Fiber modules complement the existing range of fiber optic modules and are designed to function alongside the electrical / fiber converters and CWDM functions available.

These optical blocks are completely passive devices and there are no other active components present on these modules.

Features

- Wideband fiber connections (LC/PC), 1260nm-1650nm
- Single common fiber connection (LC/PC) carries all CWDM wavelengths
- Protocol transparent; can be used for network or video applications
- Will distribute DVB-ASI and other wide-band signals
- Supports all data rates for Ethernet (i.e. 10/100/1000/10GBASE) or video (i.e.1080p, HD and SD)
- Can be located anywhere as passive operation requires no power

Why should you choose this module?

• Ideal for distributing fiber signals to multiple locations

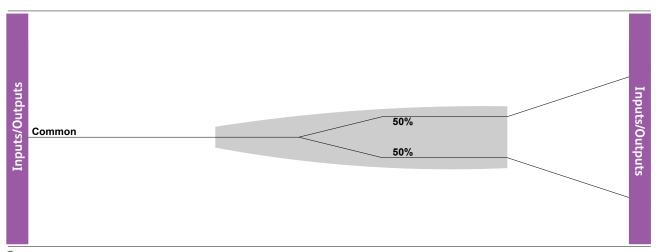
Order codes



IQPFS22-1A Dual 1x2 Fiber Optic Splitter module. Each splitter contains 3 wideband (1260-1650nm) bi-directional fiber connections (LC/PC). A single common port plus the two split ports



IQPFS24-1A Quad 1x2 Fiber Optic Splitter module. Each splitter contains 3 wideband (1260-1650nm) bi-directional fiber connections (LC/PC). A single common port plus the two split ports.



Example of IQPF\$22/24 fiber splitter

IQPFS22/24

Dual and Quad 1 x 2 Fiber Optic Splitter Modules

Technical Specification

Inputs and Outputs

Signal Inputs / Outputs

IQPFS22 Optical

6 x 1260nm-1650nm

IQPFS24 Optical

12 x 1260nm-1650nm

Connector / format LC singlemode

Controls

Card Edge Controls

NONE

Card Edge Indicators

NONE

Specifications

Connector Type LC
Insertion Loss: < 4.7dB
Return Loss: > 55dB

Power Consumption

Module power

consumption N

No power requirement as passive module

design

Note: This module can only be installed in IQH3B/3A/1A/1P enclosures. As the card is fitted from the rear of the enclosure at least 435 mm clearance is required behind the enclosure

installation.

IQPFS41-43

Single, Dual and Triple 1 x 4 Fiber Optic Splitter Modules

IQPFS41, IQPFS42 and IQPFS43 provide optical 1 x 4 splitting, with either one, two or three channels per module respectively.

The IQ Passive Fiber modules complement the existing range of fiber optic modules and are designed to function alongside the electrical / fiber converters and CWDM functions available.

These optical blocks are completely passive devices and there are no other active components present on these modules.

Features

- Wideband fiber connections (LC/PC), 1260nm-1650nm
- Single common fiber connection (LC/PC) carries all CWDM wavelengths
- Protocol transparent; can be used for network or video applications
- Will distribute DVB-ASI and other wide-band signals
- Supports all data rates for Ethernet (i.e. 10/100/1000/10GBASE) or video (i.e.1080p, HD and SD)
- Can be located anywhere as passive operation requires no power

Why should you choose this module?

• Ideal for distributing fiber signals to multiple locations

Order codes



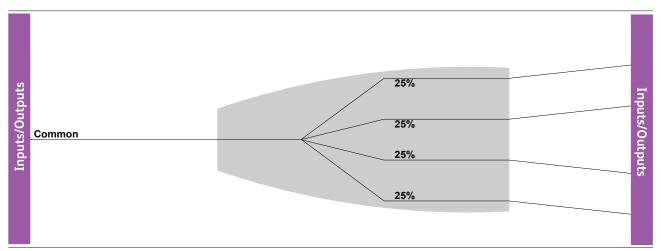
IQPFS41-1A Single 1x4 Fiber Optic Splitter module. Each splitter contains 5 wideband (1260-1650nm) bi-directional fiber connections (LC/PC). A single common port plus the four split ports.



IQPFS42-1A Dual 1x4 Fiber Optic Splitter module. Each splitter contains 5 wideband (1260-1650nm) bi-directional fiber connections (LC/PC). A single common port plus the four split ports.



IQPFS43-1A Triple 1x4 Fiber Optic Splitter module. Each splitter contains 5 wideband (1260-1650nm) bi-directional fiber connections (LC/PC). A single common port plus the four split ports.



Example of IQPFS41/42/43 fiber splitter

IQPFS41-43

Single, Dual and Triple 1 x 4 Fiber Optic Splitter Modules

Technical Specification

Inputs and Outputs

Signal Inputs / Outputs

IQPFS41 Optical

5 x 1260nm-1650nm

IQPFS42 Optical

10 x 1260nm-1650nm

IQPFS43 Optical

15 x 1260nm-1650nm

Connector / format LC s

LC singlemode

Controls

Card Edge Controls

NONE

Card Edge Indicators

NONE

Specifications

Connector Type LC Insertion Loss: <8dB Return Loss: >55dB

Power Consumption

Module power consumption

No power requirement as passive module

design

Note: This module can only be installed in IQH3B/3A/1A/1P enclosures. As the card is fitted from the rear of the enclosure at least 435 mm clearance is required behind the enclosure

installation.

IQPFC21-23

Single, Dual and Triple 2 x 2 Fiber Optic Coupler Modules

IQPFC21, IQPFC22 and IQPFC23 provide 2 x 2 optical coupling, with either one, two or three channels per module respectively.

The IQ Passive Fiber modules complement the existing range of fiber optic modules and are designed to function alongside the electrical / fiber converters and CWDM functions available.

These optical blocks are completely passive devices and there are no other active components present on these modules.

Features

- Wideband fiber connections (LC/PC), 1260nm-1620nm
- Single common fiber connection (LC/PC) carries all CWDM wavelengths
- Protocol transparent; can be used for network or video applications
- Will distribute DVB-ASI and other wide-band signals
- Supports all data rates for Ethernet (i.e. 10/100/1000/10GBASE) or video (i.e.1080p, HD and SD)
- Can be located anywhere as passive operation requires no power

Why should you choose this module?

• Ideal for distributing fiber signals between multiple locations

Order codes



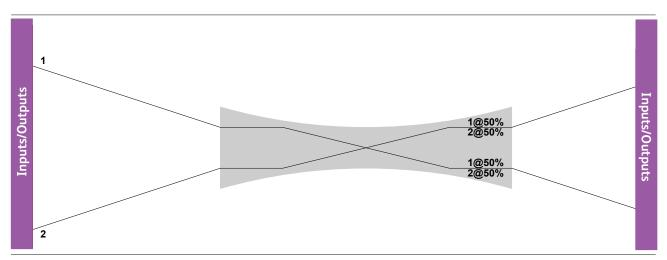
IQPFC21-1A Single 2x2 Fiber Optic coupler module. Each coupler contains 4 wideband (1260-1620nm) bi-directional fiber connections (LC/PC). Two ports either side of the coupler



IQPFC22-1A Dual 2x2 Fiber Optic coupler module. Each coupler contains 4 wideband (1260-1620nm) bi-directional fiber connections (LC/PC). Two ports either side of the coupler.



IQPFC23-1A Triple 2x2 Fiber Optic coupler module. Each coupler contains 4 wideband (1260-1620nm) bi-directional fiber connections (LC/PC). Two ports either side of the coupler.



Example of IQPFC21/22/23 fiber coupler

IQPFC21-23

Single, Dual and Triple 2 x 2 Fiber Optic Coupler Modules

Technical Specification

Inpu	ts and	Output:	S
------	--------	---------	---

Signal Inputs / Outputs

IQPFC21 Optical

4 x 1260nm-1620nm

IQPFC22 Optical

8 x 1260nm-1620nm

IQPFC24 Optical

12 x 1260nm-1620nm

Connector / format LC singlemode

Controls

Card Edge Controls

NONE

Card Edge Indicators

NONE

Specifications

Connector Type LC Insertion Loss: < 4.7dB Return Loss: > 55dB

Power Consumption

Module power consumption

No power requirement as passive module

design

Note: This module can only be installed in IQH3B/3A/1A/1P enclosures. As the card is fitted from the rear of the enclosure at least 435 mm clearance is required behind the enclosure

installation.

Synchronizers

Facilities using externally-sourced contributions will have to ensure these are accurately synchronized, since such sources are not usually locked to the local reference and can therefore be unstable. IQ Modular synchronizers enable incoming signals to be accurately genlocked - easily and cost effectively.

Using broadcast quality 10-bit data paths throughout, the range offers a choice of SD/HD-SDI frame synchronizers with embedded audio passing, processing and channel shuffling capability. Synchronizers with audio embedding capability are also available making an ideal incoming lines solution for SDI and AES signals.

For Related Modules see: SD-HD Conversion Section IQMUX33 in Embedded Audio IQDMX33 in Embedded Audio IQOSY30 in Fiber

3G/HD/SD-SDI Frame Synchronizer with Advanced Audio Processing

The IQSYN33 provides frame synchronization for SD, HD and 3Gbps digital video signals. Capable of handling 2 SDI inputs with auto-change over capability and referencing to a SD bi-level or HD tri-level reference, the IQSYN33 also includes audio processing features such as audio channel routing, mixing, delay and level adjustment.

To allow the module to be further tailored to system requirements a series of hardware and software options is available to provide color correction for video, and advanced audio processing features such as Dolby E/D encoding or decoding, stereo to 5.1 upmixing and loudness processing using industry recognised technology from Linear Acoustic.


Features

- Frame synchronizer with HD Tri-sync / SD Bi-Level Reference Input, input loss detection, ancillary data blanking and video delay up to 21 frames at 1080, 44 frames at 720 and 122 frames at 625
- Dual SDI inputs with auto switching on pre-defined input errors
- Video proc. features include: gain, offset, hue, horizontal picture enhancement and RGB gamut legalization
- Processing for 16 channels of embedded audio present on the incoming SDI stream with no disturbance during video synchronizer frame wraps or drops
- Audio proc. features including: channel routing, gain, invert, fixed and tracking delays, mixing and eight internal tone generators
- Dolby E support Optional Dolby E/D decoding or encoding with both RS485 and SMPTE2020 metadata support, plus detection of PCM/non-PCM audio to SMPTE 337/338M, pair routing and Dolby E header alignment
- Advanced audio processing options from Linear Acoustic for stereo upmixing to 5.1 surround sound and loudness level measurement and control
- In-built test pattern generator and 2 x 16 character caption generator
- 16 x user memories and 2 GPI/O ports
- RollCall control and monitoring compatible with standard logging and reporting features
- RollTrack triggers available for detected module states including: PCM/non-PCM audio, input loss/freeze and reference loss

Why should you choose this module?

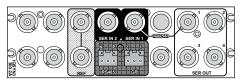
- Frame synchronization and advanced audio processing provides a powerful solution for embedded workflows
- Comprehensive audio processing functions allow complete control over embedded audio signals for applications where channel routing or mixing is required
- Full RollCall and SNMP compatibility allows easy integration with SAM or third party network management systems providing an all-inclusive monitoring and control solution

Order codes



IQSYN3354-2A3, IQSYN3354-2B3

HD/SD-SDI Frame synchronizer with advanced audio processing. 2 SDI inputs, reference loop, 4 SDI outputs, 2 GPI/Os



IQSYN3300-2A3, IQSYN3300-2B3

HD/SD-SDI Frame synchronizer with advanced audio processing. 2 SDI inputs, reference loop, 4 SDI outputs, 2 GPI/Os, relay input bypass

Hardware and Software Options

IQOPTA-DBD Hardware option to add a single Dolby E/D decoder

IQOPTA-DBE-D Hardware option to add a single Dolby D encoder

IQOPTA-DBE-E Hardware option to add a single Dolby E encoder

IQOPTA-LOUD51 Software option to add Linear Accoustic AeroMax 5.1 loudness processing

IQOPTA-LOUDA2 Software option to add first channel of Linear Accoustic AeroMax 2.0 loudness processing

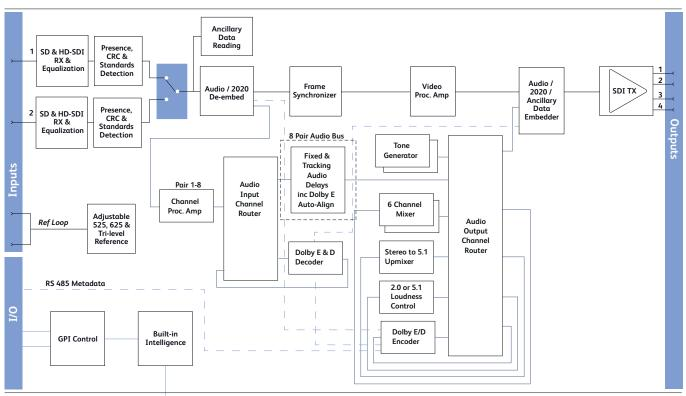
IQOPTA-LOUDB2 Software option to add second channel of Linear Accoustic AeroMax 2.0 loudness processing

IQOPTA-UPMIX Software option to add Linear Acoustic UPMAX stereo to 5.1 upmixing

IQOPTA-CC Software option to add color correction

For more details on enclosure types please refer to Frames & Hardware section.

3G/HD/SD-SDI Frame Synchronizer with Advanced Audio **Processing**



Block Diagram for IQSYN3354-2A3

Network Intelligence, Control & Monitoring

Technical Specification

Inputs & Outputs

Video Signal Inputs

SDI Inputs

Input Cable Length Up to 80m Belden 1694A @ 3 Gbit/s Up to 180m Belden 1694A @ 1.5 Gbit/s >350m Belden 1694A @ 270 Mbit/s

Analog Reference

1 x Analog Reference with passive loop-through Black (HD tri-level and SD bi-level) and Black

Burst (SD bi-level)

SD bi-level - RS170A

HD Tri-level – SMPTE 240M, 274M and 296M

Video Signal Outputs

SDI Outputs

Control Interface

2 x Closing contact I/O interface (ST)

Controls

Genlock & Video Delay

Genlock Mode Free-run, Lock to Reference, Lock to input

Genlock H-Phase ± 1 H in pixel clock steps Genlock V-Phase ± 1 Fin 1 line steps Video H-Delay 0-1 Line in pixel clock steps Video V-Delay 0-1 Frame in 1 line steps Video Delay Frames 0-26 frames @ 1080 59p

0-21 frames @ 1080 50p 0-26 frames @ 1080 29i 0-21 frames @ 1080 25i 0-54 frames @ 720 59p 0-44 frames @ 720 50p 0 - 147 frames @ 525 29i 0 - 122 frames @ 625 25i

Dolby E auto line select Std. user select Dolby Eauto align On/Off

Video Controls

Input 1, Input 2 Input Select

On/Off Input Backup Enable

Priority None, Master (input 1), Backup (input 2) Change-over Parameters Carrier Loss, Standard mismatch, CRC and ANC

Error, Embedded audio loss

Change-over Time Delay 0s to 10s 0 to 100s Reversion Delay

Default Video Output Type

Pattern, Freeze, Black 100% Color Bars, 75% Color Bars, SMPTE Bars, Pattern Select

Tartan Bars, Black, Pluge, Ramp, H Sweep, Pulse

& Bar, Multi-burst

Output Mode Input, Black, Freeze, Pattern H Enhance Frequency Off, Low, Medium, High

H Enhance Presets Low, Medium, High, Super, Custom 700 mV, 721 mV, 735 mV, 746 mV **RGB** Legalizer

±200 mV in steps of 1 mV Black Level Hue Adjust ±180° in steps of 1° Master Video Gain +6 to -120 dB +6 to -120 dB Y-Gain Cb/Cr Gain +6 to -120 dB

Caption Enable On/Off Edit Caption 16 characters X-Y Size & Position Caption Adjust

Audio Controls Audio In - Embedded

Audio In-Disembed Pairs 1-8 Channel 1 - 16 Mute On/Off

Channel 1 - 16 Polarity

On/Off

3G/HD/SD-SDI Frame Synchronizer with Advanced Audio Processing

Technical Specification cont...

Channel 1 – 16 Gain +12 dB to -80 dB in 0.1 dB steps

Pair 1 – 8 Stereo Link channel pairs

Audio Out - Embedded

Group 1 -4 Enable On/Off Audio Out-embed Pairs 1-8 Channel 1 – 16 Mute On/Off

Channel 1 – 16 Gain +12 dB to -80 dB in 0.1 dB steps

Pair 1 – 8 Stereo Link channel pairs

Audio Routing

Input routing Bus 1-8 Disembed 1-8, Dolby Decoder 1-5*

Output routing embed 1-8

Bus 1-8, Mixers 1-4, Downmixer 1-2, silence, Tones 1-8, Upmix*/Loudness*, Dolby Encoder

1-5*

* indicates optional feature

Audio Setup Controls – Bus 1-8

Delay Add-In Bulk, RollTrack, current video

On/Off

Bulk Manual Delay -520ms to +2s in 0.17ms steps

Coarse Manual Pair Delay

±1.995s in 1ms steps

Fine Manual Delay ±5ms in 0.02ms steps

Fast or smooth delay limit

5ms to 80ms

Silence Detect
-2dBFS to -128dBFS in steps of 1dB
Signal Overload Detect
-1dBFS to -127dBFS in steps of 1dB
Warning Timer
1 to 20 seconds in steps of 1 second
Tone Frequency 1-8
100Hz to 16kHz in 100Hz steps

Dolby Decoder

Decoder Source Disembed 1-8

Detection Mode Auto, dolby E, Dolby D, Mute

AES Channel Select Channel 1, 2

PCM Latency Single Frame, Minimum

Dolby D listening mode Full, EX, 3 Stereo, Phantom, Stereo, Mono

Dolby D Dynamic Range Line, RF, Bypass

Metadata Program 1, 2

Input Metadata RS-485, SMPTE 2020

Dolby Encoder

Encoder Source Bus 1-8, Upmix*/Loudness*, Silence

Metadata Source Prog 1-8, Internal

Internal Metadata control

Program Descriptor, Dialog Norm, Audio Production information, Extended BSI1, BSI2, Internal Config, Bitstream Mode, RF Mode, Line Mode, Surround Mode, Mix Level (Surround, Centre, LtRt, LoRo), Internal Config setting (e.g.

5.1+2)

Mode Encode, Pass through
Bit Depth Dolby D - 32 bit, 16 bit
Dolby E - 20 bit, 16 bit
SRC Enable, Disable

Stream Number 0-6

Audio Mixers

Mixer Select
Source select
Source Gain

1-4, Downmix 1-2
Bus 1-8, Silence, Tones 1-8
Source Gain
12dB to -80dB in 0.1dB steps

Mixer 1-4 invert On/Off Mixer 1-4, Downmix 1-2 Mute On/Off

Downmix Configuration LoRo, 4 level selections

Other Controls

GPI input High/Low Select

Input 1-2, Black, Freeze, Pattern, User Memories

-16,

GPI Level Invert High/Low

GPI Output Source Current input OK, Input 1-2 OK, Input 1-2

Selected, Black, Freeze, Pattern, No User Memories Selected, User Memories 1-16

RS-485 Port Output Dolby decoder, Output SMPTE 2020

Disembed, Input

SMPTE 2020 embedder Dolby decoder, RS-485 Port, SMPTE 2020

Disembed

User Memories Save/Recall/Rename

Memory Naming User configurable naming of Memories 1 – 16 Video Input Status, Audio Input Status, EDH/CRC

& ANC Status

EDH/CRC Reset Resets all EDH/CRC counts
RollTrack Index Allows up to 70 destinations

RollTrack Sources Unused, Video Delay, Audio Delay, Input

Present (1-2), Input Loss (1-2), Output Std, Input selected (1-2), Output Black, Freeze or Pattern on, Output Black, Freeze or Pattern off, Output Caption on, Output Caption off, Embedded Audio (Pairs 1-8) PCM, Embedded Audio (Pairs 1-8) Non-PCM, Embedded Audio (Pairs 1-8) Loss, Reference OK & Loss, Dolby Decoder Input Type, Encoder active/pass-through, Dolby

Metadata valid/missing

Factory Default Resets all module settings to factory specified

default values and clears memories

Default Settings Resets all module settings to factory specified

defaults but does not clear user memories

Restart Software reset of module Module Information Reports: Product Name

Software version, Serial number, Build number,

KOS version, PCB version, Licensed Options

Input Names 19 Character editable name

3G/HD/SD-SDI Frame Synchronizer with Advanced Audio **Processing**

Technical Specification cont...

Specifications

3Gbit/s SDI, SMPTE 424M 1.5Gbit/s HD-SDI, SMPTE Electrical

292M 270 Mbit/s SDI, SMPTE 259M-C / DVB-ASI

Connector / Format BNC/75ohm panel jack on standard IQ

connector panel

Return loss >-15dB (270Mbit/s, 1.5Gbit/s) >-10dB (3Gbit/s) SD-SDI 0.2 UI (10Hz) / 0.2 UI (1KHz), 3G/HD-SDI 1.0 Output Jitter

UI (10Hz) / 0.2 UI (100KHz)

Reference Source External – HD Tri-Level / SD Bi-level / Input Video

syncs

Electrical Black (HD tri-level and SD bi-level) and Black Burst

(SD bi-level)

SD bi-level - RS170A

HD Tr-level – SMPTE 240M, 274M and 296M Connector / Format

BNC/75 ohm panel jack on standard IQ

connector panel

Analog Reference Return Loss

SD bi-level > 40 dB to 5.5 MHz, HD tri-level > 35 dB

1125(1080)/50p, 1125(1080)/59p, 750(720)/50p, Video Standards

750(720)/59p, 1125(1080)/25i, 1125(1080)/25p, 1125(1080)/25psf, 1125(1080)/29i, 625(576)/25i, 525(480)/29i

Embedded audio handling

HD - 24-bit synchronous 48 kHz to SMPTE 299M,

SD - 20-bit synchronous 48 kHz to SMPTE 272M-A

Power Consumption

Module Power Consumption

19W Max (A Frames) 18 PR (B Frames)

Note: Dolby option adds 2.5W (PR)

3G/HD/SD-SDI Frame Synchronizer with Embedded Audio Processing

The IQSYN30 provides frame synchronization for HD-SDI at 3Gbit/s or 1.5 Gbit/s, or SD-SDI 270 Mbit/s with 16-channel embedded audio processing. Including 2 SDI inputs with clean-switching functionality, agile synchronization and flexible audio processing features the IQSYN30 is ideal for general incoming line applications. A video proc. amp provides complete control over the video levels, and audio processing features include Dolby E auto-alignment, audio delay, gain, invert and channel level routing.

Features

- 3G/HD/SD-SDI synchronizer with up to 9 frames of video delay
- Processing for 16 channels of embedded audio present on the incoming SDI stream
- Standards supported:
 - 3G-SDI to SMPTE 424M/425M level A & B compatible
 - HD-SDI to SMPTE292M/274M/296M
 - SD-SDI to SMPTE259M-C
- Loop-though reference capable of detecting and referencing to a bilevel or tri-level signal and selection from either external input directly or from internal IQH3B chassis reference bus
- Precision genlock adjustment allowing you to time any SDI signal accurately
- Agile, router switching tolerant synchronizer operation
- Firewall for video and processed PCM audio to provide a continuous uninterrupted output
- Audio proc-amp features including channel level (Sub-frame) routing, adjustable delay, independent gain, invert and mute control
- Any group of embedded audio may be passed unchanged, processed or blanked
- Embedded Dolby E support pair routing and Dolby E header alignment
- Handles Dolby E and PCM audio present in the same group
- Able to pass all ancillary data with independent HANC and VANC blanking control
- Input loss detection default output of black/pattern/freeze
- Can be used as a video delay, up to 9 frames
- Video proc. amp controls including video gain, offset and hue
- In-built test pattern generator and audio tone generator
- 16 x user memories, save/recall/rename
- · RollCall control and monitoring compatible

Why should you choose this module?

- Agile video synchronization provides greater tolerance to mis-timed upstream SDI switching (up to +/- 5 lines), ensuring disturbance free picture output
- Flexible handling of input loss pass through or switch to black/ patterns/freeze - and integrated video/audio controls make the IQSYN30 an ideal processor for incoming lines applications
- Dual inputs allow main and redundant feeds to terminate in a single synchronizer
- Full RollCall and SNMP compatibility allows easy integration with SAM, or third party, network management systems providing an allinclusive monitoring and control solution

Order codes



IQSYN3047-1A3

3G/HD/SD-SDI Synchronizer with Embedded Audio Processing. 2 inputs, 4 outputs, loop-through reference.

IQSYN3047-1B3

HD/SD-SDI Synchronizer with Embedded Audio Processing. 2 inputs, 4 outputs, External loop-through and internal frame reference selection



IQSYN3000-1A3

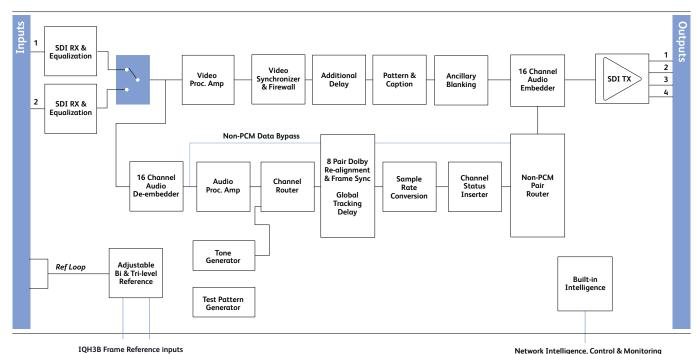
3G/HD/SD-SDI Synchronizer with Embedded Audio Processing and relay input bypass. 2 inputs, 4 outputs, loop-through reference.

IQSYN3000-1B3

HD/SD-SDI Synchronizer with Embedded Audio Processing and relay input bypass. 2 inputs, 4 outputs, External loop-through and internal frame reference selection

For more details on enclosure types please refer to Frames and Hardware section.

3G/HD/SD-SDI Frame Synchronizer with Embedded Audio **Processing**



Network Intelligence, Control & Monitoring

Block Diagram for IQSYN3047-1A3

Technical Specification

Inputs & Outputs	
Signal Inputs	
SDI Inputs	2x
Input 1 Cable Length	Up to 70m Belden 1694A @ 3 Gbit/s
_	Up to 160m Belden 1694A @ 1.5 Gbit/s
	>350m Belden 1694A @ 270 Mbit/s
Input 2 Cable Length	Up to 60m Belden 1694A @ 3 Gbit/s
	Up to 100m Belden 1694A @ 1.5 Gbit/s
	Up to 100m Belden 1694A @ 270 Mbit/s
Analog Reference	1 x Analog Reference with passive loop-through

1 x Analog Reference with passive loop-through Black (HD tri-level and SD bi-level) and Black

Burst (SD bi-level) SD bi-level – RS170A HD Tri-level - SMPTE 240M, 274M and 296M

Signal Outputs

SDI Outputs x 4

Controls

Indicators

Input 1

Input 2

OK (Green) Power OK (Green flashing) CPU running FPGA running OK (Green flashing) Status OK (Green) Warning (Yellow)

Error (Red) OK (Green) OK (Green)

Reference lock OK or Cross-locking (Green), Std error (Green

flashing)

Controls Genlock & Video Delay

Genlock Mode Free-run, Lock to Reference, Lock to input

Genlock H-Phase ± 0.5H in pixel clock steps Genlock V-Phase ± 0.5F in 1 line steps Video H-Delay 0 – 1 Line in pixel clock steps Video V-Delay 0 – 1 Frame in 1 line steps

Video Delay Frames 0-9F **Video Controls**

Input Standard 1125(1080)/50P (A & B), 1125(1080)/59P (A & B), 1125(1080)/29i, 1125(1080)/25i, 750(720)/59P, 750(720)/50P, 525(480)/29i,625(576)/25i

Default Video Output

Type

Pattern, Freeze, Black Default Video Output

Standard

Last Known Good, 1125(1080)/50P (A & B), 1125(1080)/59P (A & B), 1125(1080)/29i, 1125(1080)/25i, 750(720)/59P, 750(720)/50P,

525(480)/29i, 625(576)/25i Input Select Input 1, Input 2 Manual Freeze On/Off Freeze Field/Frame VANC Data Blank VANC

SD VANC Data Line blanking (23/336 in 625,

21,22, 283, 284 in 525) **HANC** Data Blank HANC (Removes all HANC data. Note

audio removed when embedders disabled)

ProcAmp Enable On/Off

Black Level ±100 mV in steps of 0.8 mV Hue Adjust ±180° in steps of 1° ±6 dB in steps of 0.1 dB Master Video Gain ±6 dB in steps of 0.1 dB Y-Gain Cb/Cr Gain ±6 dB in steps of 0.1 dB Y/C Timing ±8 pixels in 2 pixel steps (SD) ±16 pixels in 2 pixel steps (HD/3G)

Picture Position ±8 pixels in 2 pixel steps (SD) ±16 pixels in 2 pixel steps (HD/3G)

Pattern On On/Off

Pattern Select 75% Color Bars, Black

Caption On On/Off

Edit Caption 19 characters available

3G/HD/SD-SDI Frame Synchronizer with Embedded Audio **Processing**

Technical Specification cont...

Audio Controls Embedder Assignment

Group 1 to 4 Enable On/Off

Pair 1 to 8 Source L /

Non-PCM De-embed 1-16, Tone, Silence Pair 1 to 8 Source R De-Embed 1-16, Tone, Silence Link channel pairs

Pair 1 to 8 Stereo

Pair 1 to 8 Polarity L/R On/Off

Pair 1 to 8 Gain L/R +12 dB to -72 dB in 0.1 dB steps

Pair 1 to 8 Non-PCM On/Off

Processed Audio Delay Control

Course Manual Delay Up to 1.75s in 5ms steps Fine Manual Delay +/- 0.25s in 0.5ms steps

Variable Audio Delay

Control Source Internal, Manual

Dolby-E Dolby-E Auto

Alignment On/Off

Tone

Frequency L/R 100Hz to 10kHz in 100Hz steps

Channel Ident On/Off

HANC Data Blank HANC (Removes all HANC data. Note audio removed when embedders disabled)

Audio Monitoring

0 to -80dB in steps of 1dB Silence Detect Signal Overload Detect 0 to -80dB in steps of 1dB Warning Timer 1 to 20 seconds in steps of 1

second

Other Controls

User Memories 16 x Save, Recall, Rename Memory Naming User configurable naming of

memories 1 – 16

RollTrack Sources Unused, Video Delay (1&2), Audio Delay (1&2) , Input Present (1&2) , Input Loss (1&2) , Input

Select (1&2), Output Rate/Std, Output Freeze, Output Unfreeze, Output Pattern On, Output Pattern Off, Output Black On, Output Black Off, Output Caption On, Output Caption Off, Inp1 Embedded Audio (Pairs 1-8) PCM, Inp1 Embedded Audio (Pairs 1-8) Non-PCM, Inpl Embedded Audio (Pairs 1-8) Loss, Inpl Embedded Audio (Pairs 1-8) V Bit, Reference OK & Loss, Inp2 Embedded Audio (Pairs 1-8) PCM, Inp2 Embedded Audio (Pairs 1-8) Non-PCM, Inp2 Embedded Audio (Pairs 1-8) Loss,

Inp2 Embedded Audio (Pairs 1-8) V Bit. Information Window Video Input Status, Audio Input Status,

Reference Status

Factory Default Resets all module settings to

factory specified default values and clears

memories

Default Settings Resets all module settings to

factory specified defaults but does not clear

memories

Restart Software restart of the module Reports following module Module Information

information: Software version, Serial number, Build number, KOS version, Firmware version,

PCB

version

Specifications

Electrical 3Gbit/s SDI, SMPTE 424M 1.5Gbit/s HD-SDI, SMPTE 292M

270 Mbit/s SDI, SMPTE 259M-C / DVB-ASI

Connector / Format BNC/75ohm paneljack on

standard IQ connector panel Return loss

>-15dB (270Mbit/s, 1.5Gbit/s) >-10dB (3Gbit/s)

Output Jitter SD-SDI 0.2 UI (10Hz) / 0.2 UI

(1KHz)

3G/HD-SDI 1.0 UI (10Hz) / 0.2 UI (100KHz)

Reference Source External – HD Tri-Level / SD bi-level / Input Video

Electrical Black (HD tri-level and SD bi-level) and Black

Burst (SD bi-level) SD bi-level – RS170A

HD Tr-level - SMPTE 240M, 274M and 296M

Connector / Format BNC/75 ohm panel jack on

standard IQ connector panel

Analog Reference Return Loss

SD bi-level > 40 dB to

5.5 MHz

HD tri-level > 35 dB to 30 MHz

Video Standards

1125(1080)/50p (A & B), 1125(1080)/59p (A & B)

750(720)/50p, 750(720)/59p, 1125(1080)/25i, 1125(1080)/29i 625(576)/25i, 525(480)/29i

Minimum Delay (Reference lock or free run)

HD: 28us 3G-A: 15us 3G-B: 25us

Typical delay (Input lock)

SD: 70us HD: 38us 3G-A: 19us 3G-B: 40us

Synchronizer Hysteresis Window

Embedded audio

HD - 24-bit synchronous handling

48 kHz to SMPTE 299M SD - 20-bit synchronous 48 kHz to SMPTE 272M-A

Embedded Audio

Minimum (PCM) 2 ms Delay

Maximum (non-PCM)

SD: 67us HD: 28us 3G-A: 15us 3G-B: 25us

Power Consumption

Module Power

8.5W Max (A Frames) Consumption

8.5 PR (B Frames)

3G/HD/SD-SDI Frame Synchronizer

The IQSYN10 provides frame synchronization for HD-SDI at 3Gbit/s or 1.5 Gbit/s, or SD-SDI 270 Mbit/s. Including 2 SDI inputs with clean-switching functionality, agile synchronization, video delay and a video proc. amp to provide complete control over the video levels.

Features

- 3G/HD/SD-SDI synchronizer with up to 9 frames of video delay
- Standards supported:
 - 3G-SDI to SMPTE 424M/425M level A & B compatible
 - HD-SDI to SMPTE292M/274M/296M
 - SD-SDI to SMPTE259M-C
- Loop-though reference capable of detecting and referencing to a bi-level or tri-level signal and selection from either external input directly or from internal IQH3B chassis reference bus
- Select either external input reference direct or from internal IQH3B chassis reference bus
- Precision genlock adjustment allowing you to time any SDI signal accurately
- Agile, router switching tolerant synchronizer operation
- Able to pass all ancillary data with independent HANC and VANC blanking control
- Input loss detection default output of black/pattern/freeze
- Edit function for static/animated caption overlay on Video output
- Can be used as a video delay, up to 9 frames
- Video proc. amp controls including video gain, offset and hue, including Y/C picture position adjustment
- In-built test pattern generator and audio tone generator
- 16 x user memories, save/recall/rename
- RollCall control and monitoring compatible

Why should you choose this module?

- Agile video synchronization provides greater tolerance to mis-timed upstream SDI switching (up to +/- 5 lines), ensuring disturbance free picture output
- Flexible handling of input loss pass through or switch to black/ patterns/freeze - and integrated video controls make the IQSYN10 an ideal synchronizer for incoming lines applications
- Dual inputs allow main and redundant feeds to terminate in a single synchronizer
- Full RollCall and SNMP compatibility allows easy integration with SAM, or third party, network management systems providing an allinclusive monitoring and control solution

Order codes



IQSYN1047-1A3

3G/HD/SD-SDI Synchronizer .2 inputs, 4 outputs, reference loop-through.

IQSYN1047-1B3

3G/HD/SD-SDI Synchronizer. 2 inputs, 4 outputs, External loop-through and internal frame reference selection.



IQSYN1000-1A3

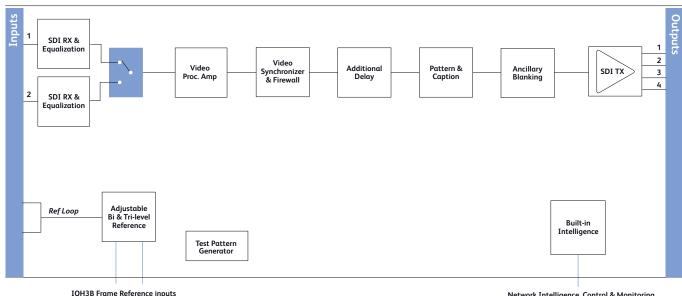
3G/HD/SD-SDI Synchronizer with relay input bypass .2 inputs, 4 outputs, reference loop-through.

IQSYN1000-1B3

3G/HD/SD-SDI Synchronizer with relay input bypass. 2 inputs, 4 outputs, External loop-through and internal frame reference selection.

For more details on enclosure types please refer to Frames & Hardware section

3G/HD/SD-SDI Frame Synchronizer



Network Intelligence. Control & Monitoring

Block Diagram for IQSYN1047-1A3

Technical Specification

Inputs & Outputs

Signal Inputs

SDI Inputs

Input 1 Cable Length Up to 70m Belden 1694A @ 3 Gbit/s

Up to 160m Belden 1694A @ 1.5 Gbit/s >350m Belden 1694A @ 270 Mbit/s

Input 2 Cable Length Up to 60m Belden 1694A @ 3 Gbit/s

Up to 100m Belden 1694A @ 1.5 Gbit/s

Up to 100m Belden 1694A @ 270 Mbit/s

Signal Outputs

SDI Outputs x 4

Controls

Indicators

OK (Green) Power CPU running OK (Green flashing) FPGA running OK (Green flashing) Status OK (Green)

Warning (Yellow)

Error (Red) OK (Green) Input 1

Input 2 OK (Green) Reference lock OK or Cross-locking (Green), Std error (Green

flashing)

Controls

Genlock & Video Delay

Free-run, Lock to Reference, Lock to input Genlock Mode

Genlock H-Phase ±0.5H in pixel clock steps Genlock V-Phase ±0.5F in 1 line steps Video H-Delay 0 – 1 Line in pixel clock steps

Video V-Delay 0-1 Frame in 1 line steps Video Delay Frames 0-9F

Reference select mode Module input reference or IQH3B

Reference A or B

Video Controls

1125(1080)/50P (A & B), Input Standard

1125(1080)/59P (A & B), 1125(1080)/29i, 1125(1080)/25i, 750(720)/59P, 750(720)/50P, 525(480)/29i,625(576)/25i

Default Video Output

Pattern, Freeze, Black

Default Video Output Last Known Good Standard

1125(1080)/50P (A & B), 1125(1080)/59P (A & B), 1125(1080)/29i, 1125(1080)/25i, 750(720)/59P, 750(720)/50P,

525(480)/29i, 625(576)/25i

Input Select Input 1, Input 2 Manual Freeze On/Off Field/Frame Freeze VANC Data Blank VANC

Line blanking (23/336 in 625, SD VANC Data

21,22, 283, 284 in 525)

HANC Data Blank HANC (Removes all HANC data.

ProcAmp Enable On/Off

±100 mV in steps of 0.8 mV Black Level Hue Adjust ±180° in steps of 1° Master Video Gain ±6 dB in steps of 0.1 dB

3G/HD/SD-SDI Frame Synchronizer

Technical Specification cont...

Y-Gain ±6 dB in steps of 0.1 dB
Cb/Cr Gain ±6 dB in steps of 0.1 dB
Y/C Timing ±8 pixels in 2 pixel steps (SD)
±16 pixels in 2 pixel steps (HD/3G)

Picture Position ±8 pixels in 2 pixel steps (SD)

±16 pixels in 2 pixel steps (HD/3G)
Pattern On On/Off

Pattern Select 75% Color Bars, Black

Caption On On/Off

Edit Caption 19 characters available Animated Caption Slow,medium,fast

HANC Data Blank HANC Removes all HANC

data. Note this includes removal of embedded audio

VANC Data Blank VANC

Other Controls

User Memories 16 x Save, Recall, Rename Memory Naming User configurable naming of

memories 1 – 16

RollTrack Sources Unused, Video Delay (1&2), , Input Present (1&2),

Input Loss (1&2), Input Select (1&2), Output Rate/Std, Output Freeze, Output Unfreeze, Output Pattern On, Output Pattern Off, Output Black On, Output Black Off, Output Caption On, Output Caption Off, Reference OK & Loss

Information Window Video Input Status, Reference Statu Factory Default Resets all module settings to

factory specified default values and clears

memories

Default Settings Resets all module settings to

factory specified defaults but does not clear

memories

Restart Software restart of the module Module Information Reports following module

information: Software version, Serial number, Build number, KOS version, Firmware version,

PCB_.

version

Specifications

Return loss

Electrical 3Gbit/s SDI, SMPTE 424M

1.5Gbit/s HD-SDI, SMPTE 292M

270 Mbit/s SDI, SMPTE 259M-C / DVB-ASI

Connector / Format BNC/ 75ohm panel jack on standard IQ connector panel

>-15dB (270Mbit/s, 1.5Gbit/s)

>-10dB (3Gbit/s)

Output Jitter SD-SDI 0.2 UI (10Hz) / 0.2 UI

(1KHz)

3G/HD-SDI 1.0 UI (10Hz) / 0.2 UI (100KHz)

Reference Source External – HD Tri-Level / SD bi-level / Input Video

syncs

Electrical Black (HD tri-level and SD bi-level) and Black

Burst (SD bi-level) SD bi-level – RS170A

HD Tr-level – SMPTE 240M, 274M and 296M

Connector / Format BNC/75 ohm panel jack on

standard IQ connector panel

Analog Reference Return Loss

SD bi-level > 40 dB to

5.5 MHz

HD tri-level > 35 dB to 30 MHz

Video Standards

1125(1080)/50p (A & B), 1125(1080)/59p (A & B)

750(720)/50p, 750(720)/59p, 1125(1080)/25i, 1125(1080)/29i 625(576)/25i, 525(480)/29i

Minimum Delay (Reference lock or free run)

SD: 67us HD: 28us 3G-A: 15us 3G-B: 25us

Typical delay (Input lock)

SD: 70us HD: 38us 3G-A: 19us 3G-B: 40us

Synchronizer Hysteresis Window

5 µs

Power Consumption

Module Power Consumption

Consumption 7.5W Max (A Frames)

7.5 PR (B Frames)

Dual 3G/HD/SD-SDI Frame Synchronizer with Embedded Audio Processing

The IQSYN31 provides frame synchronization for HD-SDI at 3Gbit/s or 1.5 Gbit/s, or SD-SDI 270 Mbit/s with 16-channel embedded audio processing. Enabling powerful processing features with a space efficient two channels per card the IQSYN31 is ideal for incoming line applications where space is at a premium. A video proc. amp provides complete control over the video levels, and audio processing features include Dolby E auto-alignment, audio delay, gain, invert and channel level routing.

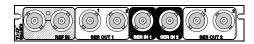
Features

- Dual channel 3G/HD/SD-SDI synchronizer with up to 3 frames of video delay per channel
- Processing for 16 channels of embedded audio present on each incoming SDI stream
- Standards supported:
 - 3G-SDI to SMPTE 424M/425M level A & B compatible
 - HD-SDI to SMPTE292M/274M/296M
 - SD-SDI to SMPTE259M-C
- Loop-though reference capable of detecting and referencing to a bi-level or tri-level signal and selection from either external input directly or from internal IQH3B chassis reference bus
- Precision genlock adjustment allowing you to time any SDI signal accurately
- Agile, router switching tolerant synchronizer operation
- Firewall for video and processed PCM audio to provide a continuous uninterrupted output
- Audio proc-amp features including channel level (Sub-frame) routing, adjustable delay, independent gain, invert and mute control
- Any group of embedded audio may be passed unchanged, processed or blanked
- Embedded Dolby E support pair routing and Dolby E header alignment
- Handles Dolby E and PCM audio present in the same group
- Able to pass all ancillary data with independent HANC and VANC blanking control
- Input loss detection default output of black/pattern/freeze
- Can be used as a video delay, up to 3 frames per channel
- Video proc. amp controls including video gain, offset and hue
- In-built test pattern and tone generators for each channel
- 16 x user memories, save/recall/rename
- RollCall control and monitoring compatible

Why should you choose this module?

- Compact multi-channel synchronizer for lines in applications where space is at a premium, in OB environments for example
- Agile video synchronization provides greater tolerance to mis-timed upstream SDI switching (up to +/- 5 lines), ensuring disturbance free picture output
- Advanced embedded audio processing features, such as Dolby E synchronization, provide ideal solutions for today's complex system requirements
- Full RollCall and SNMP compatibility allows easy integration with SAM, or third party, network management systems providing an all-inclusive monitoring and control solution
- Available as an SD/HD version with simple software upgrade path to 3G, providing a cost effective future proof solution

Order codes



IQSYN3147-1A3

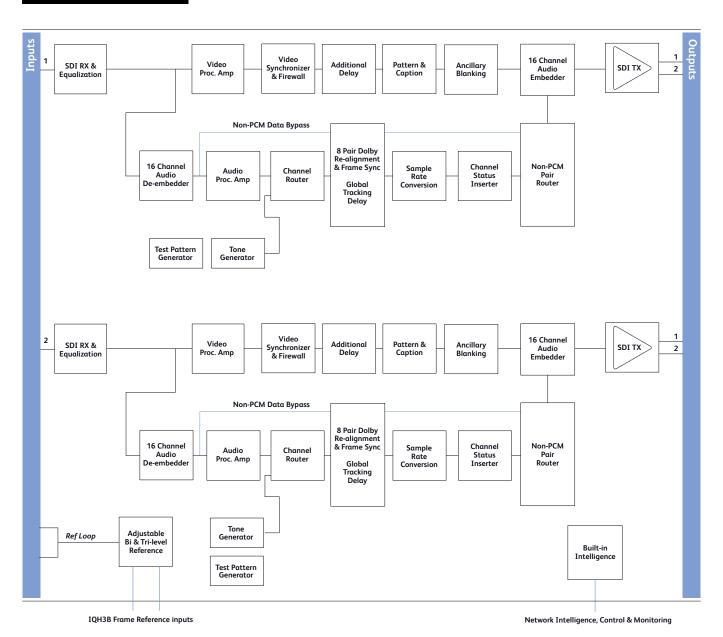
Dual channel 3G/HD/SD-SDI Synchronizer with Embedded Audio Processing. 2 outputs per input, reference loop-through.

IQSYN3147-1B3

Dual channel 3G/HD/SD-SDI Synchronizer with Embedded Audio Processing. 2 outputs per input, external loop-through and internal frame reference selection.

For more details on enclosure types please refer to Frames and Hardware section.

Dual 3G/HD/SD-SDI Frame Synchronizer with Embedded Audio **Processing**



○ Block Diagram for IQSYN3147-1A3

Technical Specification

Inputs & Outputs

Signal Inputs

1 per Channel SDI Inputs Input 1 Cable Length

Up to 70m Belden 1694A @ 3 Gbit/s Up to 160m Belden 1694A @ 1.5 Gbit/s >350m Belden 1694A @ 270 Mbit/s

Input 2 Cable Length Up to 60m Belden 1694A @ 3 Gbit/s

Up to 100m Belden 1694A @ 1.5 Gbit/s

Up to 200m Belden 1694A @ 270 Mbit/s

Analog Reference 1 x Analog Reference with passive loop-through

HD Tri-level - SMPTE 240M,

Black (HD tri-level and SD bi-level) and Black

Burst (SD bi-level) SD bi-level - RS170A

274M and 296M

Signal Outputs

SDI Outputs x 2 per Channel

Controls

Indicators

OK (Green) Power **CPU** running OK (Green flashing) OK (Green flashing) FPGA running Status OK (Green) Warning (Yellow)

Error (Red)

OK (Green) I tuani Input 2 OK (Green)

Reference lock OK or Cross-locking (Green), Std error (Green

Dual 3G/HD/SD-SDI Frame Synchronizer with Embedded **Audio Processing**

Technical Specification cont...

Controls

Genlock & Video Delay

Genlock Mode Free-run, Lock to Reference, Lock to input

Genlock H-Phase ±0.5H in pixel clock steps Genlock V-Phase ± 0.5F in 1 line steps Video H-Delay 0 – 1 Line in pixel clock steps Video V-Delay 0-1 Frame in 1 line steps

Video Delay Frames 0 - 3F

Video Controls (per Channel)

1125(1080)/50P (A & B), Input Standard 1125(1080)/59P (A & B),

1125(1080)/29i, 1125(1080)/25i, 750(720)/59P, 750(720)/50P, 525(480)/29i,625(576)/25i

Pattern, Freeze, Black

Default Video Output

Default Video Output

Standard Last Known Good.

1125(1080)/50P (A & B), 1125(1080)/59P (A & B), 1125(1080)/29i, 1125(1080)/25i, 750(720)/59P, 750(720)/50P, 525(480)/29i, 625(576)/25i

Manual Freeze On/Off Freeze Field/Frame **VANC** Data Blank VANC

Line blanking (23/336 in 625, 21,22, 283, 284 in SD VANC Data

525)

HANC Data Blank HANC (Removes all HANC data, including

audio) ProcAmp Enable On/Off

Black Level ±100 mV in steps of 0.8 mV ±180° in steps of 1° **Hue Adjust** Master Video Gain ±6 dB in steps of 0.1 dB Y-Gain ±6 dB in steps of 0.1 dB

Cb/Cr Gain ±6 dB in steps of 0.1 dB Y/C Timing ±8 pixels in 2 pixel steps (SD) ±16 pixels in 2 pixel steps (HD/3G) Picture Position ±8 pixels in 2 pixel steps (SD)

±16 pixels in 2 pixel steps (HD/3G) Pattern On On/Off

Pattern Select 75% Color Bars, Black

Caption On On/Off

Edit Caption 19 characters available

Audio Controls (per Channel)

Embedder Assignment Group 1 to 4 Enable

On/OffPair 1 to 8 Source L / Non-PCM

Dis-embed 1_1 to 8_2, Tone,

Dis-embed 1_1 to 8_2, Tone, Pair 1 to 8 Source R

Silence

Pair 1 to 8 Stereo Link channel pairs

Pair 1 to 8 Polarity L/R On/Off

Pair 1 to 8 Gain L/R +12 dB to -72 dB in 0.1 dB steps

Pair 1 to 8 Non-PCM On/Off

Processed Audio Delay Control

Course Manual Delay Up to 1.75s in 5ms steps Fine Manual Delay +/- 0.25s in 0.5ms steps

Variable Audio Delay Control Source

Internal, Manual, RollTrack (14 to 17)

Dolby-E **Dolby-E Auto**

Alignment On/Off

Tone

Frequency L/R 100Hz to 10kHz in 100Hz steps

Channel Ident On/Off

HANC Data Blank HANC (Removes all HANC data. Note

audio removed when embedders disabled)

Audio Monitorina

Silence Detect 0 to -80dB in steps of 1dB Signal Overload Detect 0 to -80dB in steps of 1dB Warning Timer 1 to 20 seconds in steps of 1

second

Other Controls

16 x Save, Recall, Rename User Memories Memory Naming User configurable naming of

memories 1 - 16

Unused, Video Delay (1&2), Audio Delay (1&2) RollTrack Sources

, Input Present (1&2) , Input Loss (1&2) , Input Select (1&2), Output Rate/Std (1&2),, Output Freeze(1&2), , Output Unfreeze(1&2), Output Pattern On(1&2), Output Pattern Off(1&2), Output Black On(1&2), Output Black Off(1&2), Output Caption On(1&2), Output Caption Off(1&2), Inp1 Embedded Audio (Pairs 1-8) PCM, Inpl Embedded Audio (Pairs 1-8) Non-PCM, Inp1 Embedded Audio (Pairs 1-8) Loss, Inp1 Embedded Audio (Pairs 1-8) V Bit, Reference OK & Loss, Inp2 Embedded Audio (Pairs 1-8) PCM, Inp2 Embedded Audio (Pairs 1-8) Non-PCM, Inp2 Embedded Audio (Pairs 1-8) Loss, Inp2 Embedded Audio (Pairs 1-8) V

Information Window Video Input Status, Audio Input Status, Reference Status

Factory Default Resets all module settings to factory specified default values and clears

memories

Default Settings Resets all module settings to

factory specified defaults but does not clear

memories

Restart Software restart of the module

Module Information "Reports following module

information: Software version, Serial number, Build number, KOS version, Firmware version,

PCB version

Dual 3G/HD/SD-SDI Frame Synchronizer with Embedded Audio Processing

Technical Specification cont...

Specifications

Electrical 3Gbit/s SDI, SMPTE 424M

1.5Gbit/s HD-SDI, SMPTE 292M

270 Mbit/s SDI, SMPTE 259M-C /DVB-ASI

Connector / Format BNC/75ohm panel jack on standard IQ connector panel

Return loss >-15dB (270Mbit/s, 1.5Gbit/s)

>-10dB (3Gbit/s)

Output Jitter SD-SDI 0.2 UI (10Hz) / 0.2 UI (1KHz)

3G/HD-SDI 1.0 UI (10Hz) / 0.2 UI (100KHz)

Reference Source External – HD Tri-Level / SD Bilevel/ Input Video

syncs

Electrical Black (HD tri-level and SD bi-level) and Black

Burst (SD bi-level) SD bi-level – RS170A

HD Tr-level – SMPTE 240M, 274M and 296M

Connector / Format BNC/75 ohm panel jack on

standard IQ connector panel

Analog Reference Return Loss

SD bi-level > 40 dB to

5.5 MHz

HD tri-level > 35 dB to

30 MHz

Video Standards

1125(1080)/50p (A & B), 1125(1080)/59p (A & B)

750(720)/50p, 750(720)/59p, 1125(1080)/25i, 1125(1080)/29i

625(576)/25i, 525(480)/29i

Minimum Delay (Reference lock or free run)

SD: 67us HD: 28us 3G-A: 15us

3G-A: 15us 3G-B: 25us

Typical delay (Input lock)

SD: 70us HD: 38us 3G-A: 19us 3G-B: 40us

Synchronizer Hysteresis Window

5 us

Embedded audio

handling HD - 24-bit synchronous

48 kHz to SMPTE 299M SD - 20-bit synchronous 48 kHz to SMPTE 272M-A

Embedded Audio

Delay Minimum (PCM) 2 ms

Maximum (non-PCM)

SD: 67us HD: 28us 3G-A: 15us 3G-B: 25us

Power Consumption

Module Power

Consumption 11W Max (A Frames)

10.5 PR (B Frames)

3G/HD/SD-SDI Dual Channel Frame Synchronizer

The IQSYN11 provides frame synchronization for HD-SDI at 3Gbit/s or 1.5 Gbit/s, or SD-SDI 270 Mbit/s. Includes dual channel independent SDI input processing functionality and agile synchronization. A video proc amp provides complete control over the video levels. The IQSYN11 is a space efficient low cost solution that includes core functionality.

Features

- Dual channel 3G/HD/SD-SDI synchronizer providing two independent video path processing on one card with up to 3 frames of video delay per channel
- Standards supported:
 - 3G-SDI to SMPTE 424M/425M level A & B compatible
 - HD-SDI to SMPTE292M/274M/296M
 - SD-SDI to SMPTE259M-C
- Loop-though reference capable of detecting and referencing to a bi-level or tri-level signal and selection from either external input directly or from internal IQH3B chassis reference bus
- Select either external input reference direct or from internal IQH3B chassis reference bus
- Precision genlock adjustment allowing you to time any SDI signal accurately
- Agile, router switching tolerant synchronizer operation
- Able to pass all ancillary data with independent HANC and VANC blanking control
- Input loss detection default output of black/pattern/freeze
- Edit function for static/animated caption overlay on Video output
- Can be used as a video delay, up to 3 frames per channel
- Video proc. amp controls including video gain, offset and hue, including Y/C picture position adjustment
- In-built test pattern generator and audio tone generator
- 16 x user memories, save/recall/rename
- RollCall control and monitoring compatible

Why should you choose this module?

- Agile video synchronization provides greater tolerance to mis-timed upstream SDI switching (up to +/- 5 lines), ensuring disturbance free picture output
- Dual channel, flexible handling of input loss pass through or switch to black/patterns/freeze - and integrated video controls make the IQSYN11 an ideal synchronizer for incoming lines applications
- Full RollCall and SNMP compatibility allows easy integration with SAM, or third party, network management systems providing an allinclusive monitoring and control solution

Order codes



IQSYN1147-1A3

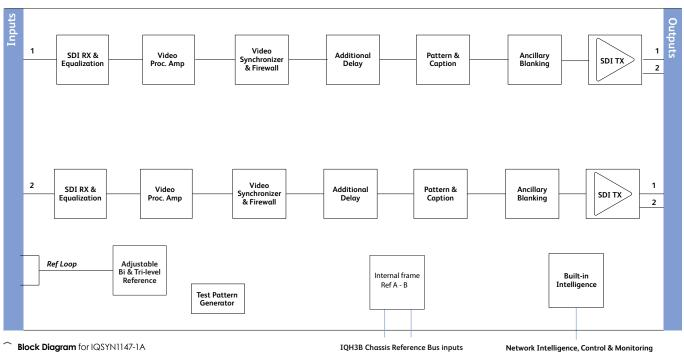
3G/HD/SD-SDI Synchronizer. 2 inputs, 4 outputs, reference loop-through.

IQSYN1147-1B3

3G/HD/SD-SDI Synchronizer. 2 inputs, 4 outputs, external loop-through and internal frame reference selection

For more details on enclosure types please refer to Frames / enclosures section.

3G/HD/SD-SDI Dual Channel Frame Synchronizer



IQH3B Chassis Reference Bus inputs

Network Intelligence, Control & Monitoring

Technical Specification

		_	1.0
ınnıı	rs x.	()[[]	tputs
			10010

Signal Inputs

SDI Inputs 1 per Channel

Input 1 Cable Length Up to 70m Belden 1694A @ 3 Gbit/s

Up to 160m Belden 1694A @ 1.5 Gbit/s >350m Belden 1694A @ 270 Mbit/s

Input 2 Cable Length Up to 60m Belden 1694A @ 3 Gbit/s

Up to 100m Belden 1694A @ 1.5 Gbit/s Up to 200m Belden 1694A @ 270 Mbit/s

1 x Analog Reference with passive loop-through Analog Reference

Black (HD tri-level and SD bi-level) and Black

Burst (SD bi-level) SD bi-level - RS170A HD Tri-level - SMPTE 240M,

274M and 296M

Signal Outputs

SDI Outputs x 2 per Channel

Controls

Indicators

OK (Green) Power CPU running OK (Green flashing) FPGA running OK (Green flashing) Status OK (Green) Warning (Yellow)

Error (Red)

OK (Green) Input 1 Input 2 OK (Green)

Reference lock OK or Cross-locking (Green), Std error (Green

flashina)

Controls

Genlock & Video Delay

Free-run, Lock to Reference, Lock to input Genlock Mode

Genlock H-Phase ±0.5H in pixel clock steps Genlock V-Phase ±0.5F in 1 line steps Video H-Delay 0 – 1 Line in pixel clock steps Video V-Delay 0-1 Frame in 1 line steps

Video Delay Frames 0 - 3F

Reference select mode Module input reference or IQH3B

Reference A or B

Video Controls (per channel)

1125(1080)/50P (A & B), Input Standard

1125(1080)/59P (A & B), 1125(1080)/29i, 1125(1080)/25i, 750(720)/59P, 750(720)/50P, 525(480)/29i,625(576)/25i

Default Video Output

Pattern, Freeze, Black Туре

Default Video Output

Standard Last Known Good

1125(1080)/50P (A & B), 1125(1080)/59P (A & B), 1125(1080)/29i, 1125(1080)/25i, 750(720)/59P, 750(720)/50P, 525(480)/29i, 625(576)/25i

Input Select Input 1, Input 2 Manual Freeze On/Off Field/Frame Freeze **VANC** Data Blank VANC

Line blanking (23/336 in 625, SD VANC Data

21,22, 283, 284 in 525)

HANC Data Blank HANC (Removes all HANC data.

ProcAmp Enable On/Off

±100 mV in steps of 0.8 mV Black Level Hue Adjust ±180° in steps of 1° Master Video Gain ±6 dB in steps of 0.1 dB

3G/HD/SD-SDI Dual Channel Frame Synchronizer

Technical Specification cont...

Y-Gain ±6 dB in steps of 0.1 dB Cb/Cr Gain ±6 dB in steps of 0.1 dB ±8 pixels in 2 pixel steps (SD) Y/C Timing ±16 pixels in 2 pixel steps (HD/3G)

Picture Position ±8 pixels in 2 pixel steps (SD) ±16 pixels in 2 pixel steps (HD/3G)

Pattern On On/Off 75% Color Bars, Black Pattern Select

Caption On On/Off

Edit Caption 19 characters available **Animated Caption** Slow,medium,fast

HANC Data Blank HANC Removes all HANC

data. Note this includes removal

of embedded audio

VANC Data Blank VANC

Other Controls

User Memories 16 x Save, Recall, Rename Memory Naming User configurable naming of memories 1 - 16

Information Window Video Input Status, Reference Statu

Factory Default Resets all module settings to

factory specified default values and clears

memories

Default Settings Resets all module settings to

factory specified defaults but does not clear

memories

Restart Software restart of the module Module Information Reports following module

information: Software version, Serial number,

Build number, KOS version, Firmware version,

PCB version **Specifications**

Electrical 3Gbit/s SDI, SMPTE 424M

1.5Gbit/s HD-SDI, SMPTE 292M

270 Mbit/s SDI, SMPTE 259M-C / DVB-ASI

Connector / Format BNC/75ohm paneljack on standard IQ connector panel

>-15dB (270Mbit/s, 1.5Gbit/s) Return loss

>-10dB (3Gbit/s) SD-SDI 0.2 UI (10Hz) / 0.2 UI

Output Jitter

3G/HD-SDI 1.0 UI (10Hz) / 0.2 UI (100KHz)

Reference Source External – HD Tri-Level / SD bi-level / Input Video

Electrical Black (HD tri-level and SD bi-level) and Black

Burst (SD bi-level) SD bi-level – RS170A

HD Tr-level - SMPTE 240M, 274M and 296M

Connector / Format BNC/75 ohm panel jack on

standard IQ connector panel

Analog Reference Return Loss

SD bi-level > 40 dB to

5.5 MHz

HD tri-level > 35 dB to 30 MHz

Video Standards

1125(1080)/50p (A & B), 1125(1080)/59p (A & B)

750(720)/50p, 750(720)/59p, 1125(1080)/25i, 1125(1080)/29i 625(576)/25i, 525(480)/29i

Minimum Delay (Reference lock or free run)

HD: 28us 3G-A: 15us

3G-B: 25us

Typical delay (Input lock)

HD: 38us 3G-A: 19us 3G-B: 40us

Synchronizer Hysteresis Window

Power Consumption

Module Power

Consumption 8.5W Max (A Frames)

8.5 PR (B Frames)

SDI Frame Synchronizer with Embedded Audio Processing

A powerful SDI video synchronizer with advanced embedded audio handling and gamut legalizer. Video and audio proc. amp capability makes this module ideal for SD lines-in applications. All audio manipulation is at the channel-level suiting discreet surround and multi-lingual use. Its firewall capability ensures continuous audio and video output even when the input signal fails. A dual SDI input allows this synchronizer to take signals from either of two paths. This can be used for handling main and redundant feeds, or it can be used with a composite decoder such as the IQDEC02 to provide analog and digital alternative inputs.

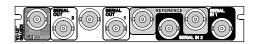
Features

- SDI synchronizer with tracking audio delay
- Sophisticated color Gamut legalizer
- Separate Cb and CbCr gain adjustment
- · Separate Cb and Cr offset adjustment
- Hue adjustment
- Firewall for video and processed PCM audio to provide a continuous output
- Transparent to Dolby E / non-PCM audio
- Handles up to 24 bit embedded audio present on the incoming SDI stream, and processes audio for re-insertion at 20 bits
- Eight channel audio processor with channel level manipulation
- Channel level (Sub-frame) routing
- 4 off 4 channel assignable audio mixers
- Video proc. amp (gain, saturation, black level)
- · Audio proc. amp and delay
- Flexible audio delay including common fixed delay and tracking delay
- Tracking audio delay of up to 0.5s which seamlessly tracks the video delay or external RollTrack / GPI inputs
- Second input allows split operation, with video taken from one input and embedded audio from the other
- Up to 3 frames of video delay in delay mode
- · RollCall control and monitoring compatible

Why should you choose this module?

- For all general SDI synchronization tasks including embedded audio handling
- An ideal lines input processor with full control of audio and video parameters, including proc. amp and delays
- To ensure the signal remains within the confines of the RGB gamut space a sophisticated legalizer operates on bothluminance and chrominance to give the closest legal color under all conditions
- Allows an SDI router to provide split audio and video operation by taking video from one input and embedded audio from the other

Order codes

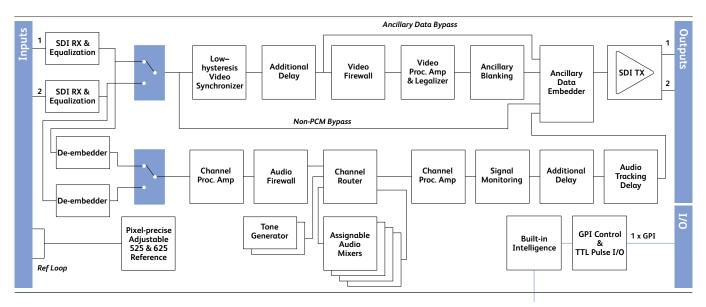


IQSYN0001-1A

SDI frame synchronizer with embedded audio processing. 2 SDI inputs, 2 SDI outputs, analog reference loop-through.

For more details on enclosure types please refer to Frames and Hardware Section.

SDI Frame Synchronizer with Embedded Audio Processing



Block Diagram for IQSYN0001-1A

Network Intelligence, Control & Monitoring

Technical Specification

Inputs and Outputs

Signal Inputs

Digital video Up to 2 x SDI (BNC) Standards SMPTE 259M-C-1997, SMPTE 272M-A-1994 Video reference Composite video (BNC)

Signal Outputs

Digital video

Standards SMPTE 259M-C-1997, SMPTE

272M-A-1994

Control Interface

1 x Closing contact I/O interface

Card Edge and RollCall Controls

Card Edge Controls NONE

Card Edge Indicators

Loss = Off, Good = Green SDI input loss

SDI input error Yellow (Unused input not at current operating

standard)

Reference loss

One green LED, flashing = OK CPU running / power

RollCall Functions

Audio Controls

thresholds

Audio extraction select SDI input 1/2/Follow Video Control

Set headroom 4 to 24 dB in 1 dB steps Set audio detector

High and low levels, time delay Input side control proc. -

audio gain and polarity Independent Gain, Mute, Polarity control over

de-embedded channels. ±18 dB in 0.1 dB steps Output channels routed from SDI Channel routina

8 embedded channels from any group, test

tone and silence

Output side control proc. -

gain and polarity Independent Gain, Mute, and Polarity control

over embedded output channels. ±18 dB in 0.1

dB steps

Lock Control to select the clock source from the

output side of the synchronizer - Video, Input 1,

internal

Global delay offset Up to +1.5s in 1 ms steps, common to all

processed audio

Variable audio delay control source

Up to 0.5s from RollTrack + GPI + video

synchronizer

Tone frequency,

amplitude and ident 2 channel tone generator. 100 Hz to 15 kHz in

100 Hz steps

Tone Setup

100 Hz to 15 kHz in 100 Hz steps Frequency Channel ident 0.5s interruption every 2s

IQSYN00

SDI Frame Synchronizer with Embedded Audio Processing

Technical Specification cont...

Video Controls

Select primary input RGB legalizer On/Off

±100 mV in 0.8 mV steps Black level

Hue adjust ±180°

±1 dB in 0.1dB steps Cb gain offset Cb offset ±50 mV in 1 mV steps Cr offset ±50 mV in 1 mV steps

Y min/max clipper value -50 mV to +50 mV and 635 mV to 765 mV in 1 mV

steps

C min/max clipper value ±300 mV to ±398 mV in 1 mV steps

Y/C timing ±592 ns in 148 ns steps Picture position ±592 ns in 148 ns steps

Luminance gain ±6 dB +6 dB Chrominance gain

Free-run / Genlock / Primary SDI (delay mode) Genlock mode

Genlock H phase ±32 µs in 37 ns steps Genlock V phase ±262/312 lines in 1 line steps Video horizontal delay +1 Line in 37 ns steps Video vertical delay +1 Frame in 1 line steps Video delay frames 0 to +2 frames

Other Controls

User memories

Pass vertical data On / Off (lines selectable 7/11 to 23/21 and

320/274 to 335/283)

Preset unit Returns initial settings to default

Pattern select 100% Bars / 75% Bars /

Multiburst / Black / Animated Bars / Pulse + Bar Name, clear, save and read 8 user memories

Default video output Pattern / freeze/ run through

Default audio output Silence Caption output On / Off

Caption generator Programmable up to 19 characters May be attached to any memory function / GPI/O set-up

polarity

Reporting * also Logged

EDH (for selected input) *EDH Error / *Error-Time / *EDH Error-Seconds

*No input present No SDI *No reference present No reference Reference error Standard different to selected input

Input ancillary error ANC Error / ANC Error-Seconds

Input error

audio data

Unused input not at current operating standard Report embedded

Report audio data pairs on input and output

Audio silence, high level,

low level, overflow

For processed audio

channels only

RollTrack Input Delay

Audio delay - Fixed, RollTrack + fixed, Internal

Sync + Fixed

RollTrack Output

Current video/audio delay Delay Reference state Ref Lost, Ref Present, Ref error

[error: different standard to input – input has

precedence]

Input state Selected Input: Input Present,

Input Missing, Standard 525,

Standard 625

Input 1: Input Present, Input Missing, Standard 525, Standard 625 Input 2: Input Present, Input Missing, Standard 525, Standard 625

GPI 1 Low, High, Inactive

Embedded audio state De-embed 1-8 Lost/Present

Specifications

Video internal processing 4:2:2 with 10 bit data paths Serial input return loss Better than 15 dB to 270 MHz

Maximum input cable

>200 m (PSF1/2 or equiv. cable) lenath

Serial output level 800 mV ±5% Output overshoot $<70 \, \text{mV}$

Output return loss Better than -15 dB to 270 MHz

< 0.2 UI (with 10 Hz High pass filter selected on Output jitter

601 monitor)

Reference return loss Better than -35 dB to 5.8 MHz

Reference input level $1 \text{ Vp-p} \pm 3 \text{ dB}$

Minimum delay 6 µs Synchronize hysteresis

0.5 - 1 µs window

Delay (synchronize

mode) Sync delay +0, 1 or 2 Frames

Delay (delay mode) 6 μs - 3 Frames +5.5 μs

Power Consumption

Module power consumption

7 W max (A Frames)

6 PR (B Frames)

IQMUX10/12

8 Channel Digital Audio Embedder with Synchronizer

A powerful SDI video synchronizer with 4 x AES/EBU stream embedder and advanced embedded audio handling. Ideal as a general digital ingest module where any digital audio source signal can be catered for, even combinations of embedded and external digital audio. All audio manipulation is at the channel-level suiting discreet surround and multi-lingual use. Its firewall capability ensures errors or interruptions in the input signal are not passed through to the output. In addition to its tracking audio delay, it also has a bulk audio delay feature. To complete the delay flexibility, it has a built-in video delay that can be used to adjust to match external audio processing delays, such as that from a Dolby E encoder. A dual SDI input allows the unit to take signals from either of two paths. This can be used for handling main and redundant feeds, or it can be used with a composite decoder such as the IQDEC02 to provide analog and digital alternative inputs. The second input also allows split operation, with video taken from one input and embedded audio from the other.

As a further function, this module can be used to provide separate audio and video routing in an embedded SDI environment. In this way, two levels of a SDI router feed separately the video and audio to a single destination. In this case however, the normal mode of operation can be supplemented by a small AES router allowing a few destinations at a time to have a mix capability between multiple audio sources.

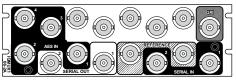
Features

- SDI synchronizer with tracking audio delay
- Combine AES and embedded source channels
- Handles 4 AES streams or any eight embedded input channels to total eight output channels
- Handles up to 24 bit embedded audio present on the incoming SDI stream or AES inputs, and embeds/de-embeds to 20 bits
- Channel-level (Sub-frame) routing
- 4 off 4 channel assignable audio mixers
- Flexible audio delay including per pair fixed delay, common fixed delay and tracking delay
- Firewall for video and processed PCM audio to provide a continuous output
- Variable audio delay of up to 0.5s which seamlessly tracks the video delay or external RollTrack / GPI inputs
- Video proc. amp (gain, saturation, black level)
- Up to 3 frames of video delay
- · RollCall control and monitoring compatible

Why should you choose this module?

- Provides a complete synchronizing solution for SDI video and 4 streams of AES audio
- Allows the use of mixed AES and embedded audio where both must be accommodated or combinations may be required
- A complete AV solution for incoming lines with firewall, proc. amp, audio shuffling and delay

Order codes




IQMUX1006-2A

SDI and 8 channel AES embedder synchronizer with extended video delay. Unbalanced AES connection. 2 SDI inputs, 4 AES inputs, 2 SDI outputs, analog reference loop-through, 1 GPI.



IQMUX1215-1A

SDI and 8 channel AES embedder synchronizer with extended video delay. Balanced AES connection. 1 SDI input, 4 AES inputs, 2 SDI outputs, analog reference.



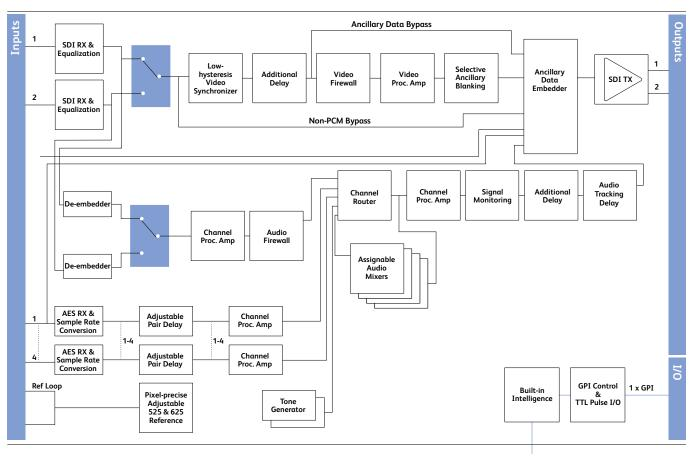
IQMUX1217-2A

SDI and 8 channel AES embedder synchronizer with extended video delay. Balanced AES connection. 2 SDI inputs, 4 AES inputs, 2 SDI outputs, analog reference loop-through, 1 GPI.

For more details on enclosure types please refer to Frames and Hardware Section.

IQMUX10/12

8 Channel Digital Audio Embedder with Synchronizer



Block Diagram for IQMUX1006-2A

Network Intelligence, Control & Monitoring

Technical Specification

Inputs and Outputs

Signal Inputs

2 x SDI (BNC)

Digital video Video reference Composite video (BNC)

Unbalanced digital

4 x AES/EBU (BNC) audio

4 x AES/EBU (25Way D-Type) Balanced digital audio

SMPTE 259M-C-1997, SMPTE 272M-A-1994, AES3-Standards

1992

Signal Outputs

Digital video

Standards SMPTE 259M-C-1997, SMPTE 272M-A-1994

Control Interface

1 x Closing contact I/O interface (BNC, Double

Width only)

Card Edge and RollCall Controls

Card Edge Controls

NONE

Card Edge Indicators

Loss = Off, Good = Green SDI input loss

SDI input error Yellow = Unused input not at current operating

standard

AES input present 1 x LED per pair

Reference Loss

CPU running / power One green LED, flashing = OK

RollCall Functions

Audio Controls

Audio extraction select Set headroom

Set audio detector

thresholds

External input audio

Channel routing

delav

Input side control proc. -

audio gain and polarity

Independent Gain, Mute, Polarity control over de-embedded and input channels. +18 dB to

4 to 24 dB in 1 dB steps

-18 dB in 0.1 dB steps Output channels routed from AES pairs 1 to

Up to 1.5s additional delay in 1 ms steps

SDI input 1/2/Follow Video Control

High and low levels, time delay

4, test tone and silence, SDI 8 embedded

channels from any group

Output side control proc. gain and polarity

Independent Gain, Mute, and Polarity control

over embedded output channels. +18 dB to -

18 dB in 0.1 dB steps ontrol to select the clock source from the

Lock output side of the synchronizer - Video, AES

reference, Input 1, internal

Global delay offset Up to +1.5s in 1 ms steps, common to all

processed audio

Variable audio delay

Up to 0.5s from RollTrack + GPI + video control source

synchronizer

Tone frequency,

amplitude and ident 2-channel tone generator. 100 Hz to 10 kHz in

100 Hz steps

IQMUX10/12

8 Channel Digital Audio Embedder with Synchronizer

Technical Specification

Tone Setup

100 Hz to 10 kHz in 100 Hz steps Frequency Channel ident 0.5s interruption every 2s

Video Controls

1/2 Select primary input

Black level ±100 mV in 0.8 mV steps Y/C timing ±592 ns in 148 ns steps Picture position ±592 ns in 148 ns steps

Luminance gain ±6 dB ±6 dB Chrominance agin

Free-run / Genlock / Primary SDI (delay mode) Genlock mode

Genlock H phase ±32 µs in 74 ns steps Genlock V phase ±262/312 lines in 1 line steps

Video delay +0 to +2 frames

Other Controls

Pass vertical data On/Off (lines selectable 7/11 to 23/21 and

320/274 to 335/283)

Preset unit Returns all settings to default

100%/75% Bars, Multiburst, Black, Animated Bars Pattern select Name, clear, save and read 8 user memories User memories

Default video output Pattern / freeze/ run through

Default audio output

Caption output On/Off (default and pattern output only) Caption generator Programmable up to 19 characters GPI/O set-up May be attached to any memory function/

Reporting (* also Logged)

EDH (for selected input) *Presence, *Error-Time, *Error-Seconds

No SDI *No input present No reference *No reference present

Reference error Standard different to selected input Input ancillary error ANC error, ANC error-seconds

Input error Unused input not at current operating standard

Report embedded audio

Data Report audio data pairs on input and output

Audio silence, high level,

low level, overflow For processed audio channels only

RollTrack Input

Audio delay - Fixed, RollTrack + fixed, Internal Delay

Sync + Fixed

RollTrack Output

Current video/audio delay Delay

Input state Selected Input: Input Present, Input Missing, Std

525. Std 625

Input 1: Input Present, Input Missing, Std 525, Std 625 Input 2: Input Present, Input Missing, Std 525, Std 625

Ref Lost, Ref Present, Ref error [error: different Reference state

standard to input - input has precedence

Embedded audio state Pair present External AES audio state Pair present

Specifications

Video internal

4:2:2 with 10 bit data paths **Processing** Serial input return loss Better than 15 dB to 270 MHz

Maximum input cable

>200 m (PSF1/2 or equiv. cable) lenath

Serial output level 800 mV ±5% Output overshoot $<70 \, \text{mV}$

Output return loss Better than 15 dB to 270 MHz

Output jitter < 0.2 UI (with 10 Hz High pass filter selected on

601 monitor)

Better than -35 dB to 5.8 MHz Reference return loss

Reference input level 1 V p-p ± 3 dB Minimum delay 6 µs

Synchronize hysteresis

window

0.5 - 1 µs

Delay

(synchronize mode) Sync delay + 0, 1 or 2 Frames

Delay (delay mode) 6 μs - 3 Frames + 5.5 μs

THD+N <-117 dB @ 700 Hz (24 bits) AES to AES

Digital Audio Input (Balanced)

Connector / format

25 - 55 kHz, 48 kHz for Ref Sample frequency Input cable length >150 m of AES3 cable

110 Ohms Impedance

Digital Audio Input (Unbalanced)

Connector / format

Sample frequency 25 - 55 kHz, 48 kHz for Ref >500 m of RG59 cable Input cable length

Impedance 75 Ohms

48 kHz frame locked to 48 kHz AES/EBU Output sampling

Reference in AES lock mode Digital Audio

Output (Balanced)

Power Consumption

Module power

9 W max (A Frames) consumption

8 PR (B Frames)

IQDMX10/12

SDI Synchronizer and 8 Channel AES De-embedder

A powerful SDI video synchronizer with 4 x AES/EBU stream de-embedder and advanced embedded audio handling. All audio manipulation is at the channel-level suiting discreet surround and multi-lingual use. In addition to its tracking audio delay, it also has a bulk audio delay feature. To complete the delay flexibility, it has a built-in video delay that can be used to adjust to match external audio processing such as that from a Dolby E encoder. Its firewall capability ensures continuous audio and video output even when the input signal fails. A dual SDI input allows this synchronizer to take signals from either of two paths thus allowing split operation, with video taken from one input and embedded audio from the other.

Features

- SDI synchronizer and 8 channel AES de-embedder
- Can de-embed AES/EBU, AC3 and Dolby E digital audio data
- Handles up to 24 bit embedded audio present on the incoming SDI stream, and de-embeds / embeds to 20 bits
- Flexible audio delay including common fixed delay and tracking delay
- A further audio delay of up to 0.5s which seamlessly tracks the video delay or external RollTrack / GPI inputs
- Firewall for video and processed PCM audio to provide a continuous output
- Transparent to Dolby E / non-PCM audio
- Eight channel audio processor with channel level manipulation
- · Channel level (Sub-frame) routing
- 4 off 4 channel audio mixers
- Video proc. amp (gain, saturation, black level)
- Video test pattern generator, 2 channel audio tone generator
- Up to 3 frames of video delay in delay mode
- RollCall control and monitoring compatible

Why should you choose this module?


- This module provides a comprehensive solution for taking asynchronous SDI input feeds and providing AES audio alongside synchronous video
- Superb for a lines input role, with proc. amps on both audio and video signals
- Can be used as a general video synchronizer with audio monitoring
- Video delay feature allows this module to be used where a Dolby E decoder, for example, is to be placed downstream of the AES outputs

Order codes



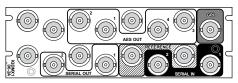
IQDMX1215-1A

SDI and 8 channel AES de-embedder synchronizer with extended video delay. Balanced AES connection. 1 SDI input, 4 AES outputs, 2 SDI outputs, analog reference.



IQDMX1217-2A

SDI and 8 channel AES de-embedder synchronizer with extended video delay. Balanced AES connection. 2 SDI inputs, 4 AES outputs, 2 SDI outputs, analog reference loop-through, 1 GPI.

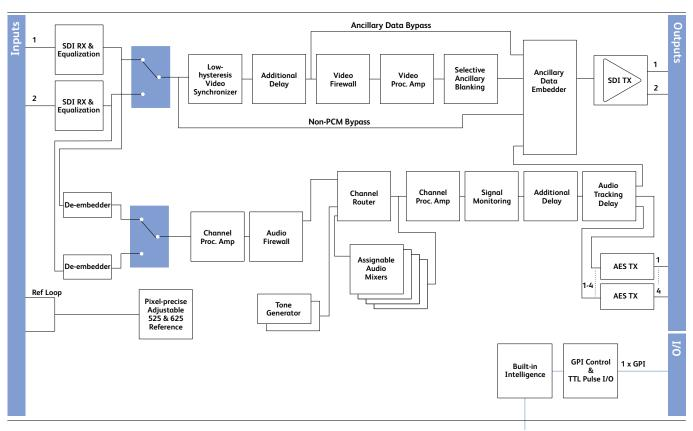


IQDMX1006-2A

SDI and 8 channel AES de-embedder synchronizer with extended video delay. Unbalanced AES connection. 2 SDI inputs, 4 AES outputs, 2 SDI outputs, analog reference loop-through, 1 GPI.

IQDMX10/12

SDI Synchronizer and 8 Channel AES De-embedder



○ Block Diagram for IQDMX1006-2A

Network Intelligence, Control & Monitoring

Technical Specification

Inputs and Outputs

Signal Inputs

Digital video 2 x SDI (BNC)

Video reference Composite video (BNC)

Standards SMPTE 259M-C-1997, SMPTE 272M-A-1994

Signal Outputs

Digital video SDI x 2

Unbalanced digital

audio 4 x AES/EBU (BNC)
Balanced digital audio 4 x AES/EBU (25Way D-Type)

Standards SMPTE 259M-C-1997, SMPTE 272M-A-1994, AES3-

1992

Control Interface

GPI 1 x Closing contact I/O interface (BNC)

Card Edge and RollCall Controls

Card Edge Controls

NONE

Card Edge Indicators

SDI input loss Loss = Off, Good = Green

SDI input error Yellow = Unused input not at current operating

standard

Reference Loss

CPU running / power One green LED, flashing = OK

RollCall Functions

Audio Controls

Audio extraction select SDI input 1/2/Follow Video Control

Set headroom 4 to 24 dB in 1 dB steps

Set audio detector thresholds

hresholds High and low levels, time delay

Input side control proc. - audio gain and polarity Independent Gain, Mute, Polarity control over

de-embedded audio. +18 dB to -18 dB in 0.1 dB

steps.

Channel routing

Output channels routed from test tone, silence or SDI 8 embedded channels from any group

Output side control proc.

- gain and polarity Independent Gain, Mute, and Polarity control

over embedded and AES output channels. +18

dB to -18 dB in 0.1 dB steps

Lock Control to select the clock source from the

output side of the synchronizer - Video, Input 1,

nternal

Global delay offset Up to +1.5s in 1 ms steps, common to all

processed audio

Variable audio delay

control source Up to 0.5s from RollTrack + GPI + video

synchronizer

Tone frequency, amplitude and ident

2-channel tone generator. 100 Hz to 10 kHz in

100 Hz steps

Tone Setup

Frequency 100 Hz to 10 kHz in 100 Hz steps Channel ident 0.5s interruption every 2s

IQDMX10/12

SDI Synchronizer and 8 Channel AES De-embedder

Video Controls

Select primary input

±100 mV in 0.8 mV steps Black level Y/C timing ±592 ns in 148 ns steps Picture position ±592 ns in 148 ns steps

Luminance gain ±6 dB ±6 dB Chrominance gain

Genlock mode Free-run / Genlock / Primary SDI (delay

mode)

Genlock H phase ±32 µs in 74 ns steps Genlock V phase ±262/312 lines in 1 line steps Video horizontal delay +1 Line in 37 ns steps Video vertical delay +1 Frame in 1 line steps 0 to +2 frames Video delay frames

Other Controls

Pass vertical data On/Off (lines selectable 7/11 to 23/21 and

320/274 to 335/283)

Preset unit Returns all settings to default

Pattern select 100%/75% Bars, Multiburst, Black, Animated

Bars

User memories Name, clear, save and read 8 user memories

Default video output Pattern / freeze / run through

Default audio output Silence

On/Off (default and pattern output only) Caption output Caption generator Programmable up to 19 characters

May be attached to any memory function / GPI/O set-up

polarity

Reporting (* also Logged)

EDH (for selected input) *Presence, *Error-Time, *Error-Seconds

No SDI *No input present No reference *No reference present

Reference error Standard different to selected input Input ancillary error ANC error, ANC error-seconds Input error Unused input not at current operating

Report embedded

Report audio data pairs on input and output audio data

SDI

Audio silence, high level,

low level, overflow For processed audio channels only

RollTrack Input

Delay Audio delay - Fixed, RollTrack + fixed, Internal

Sync + Fixed

RollTrack Output

Current video/audio delay Delay Input state Selected Input: Input Present,

Input Missing, Standard 525, Standard 625 Input 1: Input Present, Input Missing, Standard

525. Standard 625

Input 2: Input Present, Input Missing, Standard

525, Standard 625 GPI 1 Low, High, Inactive

Reference state Ref Lost, Ref Present, Ref error [error: different

standard to input – input has precedence

Embedded audio state De-embed 1-8 Lost/Present

Specifications Video internal

4:2:2 with 10 bit data paths processing Serial input return loss Better than 15 dB to 270 MHz

Maximum input cable

length >200 m (PSF1/2 or equiv. cable)

Serial output level 800 mV ±5% Output overshoot $<70 \, \text{mV}$

Output return loss Better than 15 dB to 270 MHz

Output jitter < 0.2 UI (with 10 Hz High pass filter selected on

601 monitor)

Reference return loss Better than -35 dB to 5.8 MHz

Reference input level 1 V p-p ±3 dB Minimum delay

6 µs

Synchronize hysteresis

window 0.5 - 1 µs

Delay

(synchronize mode) Sync delay + 0, 1 or 2 Frames Delay $6 \, \text{us} - 3 \, \text{Frames} + 5.5 \, \text{us}$

THD+ N <-117 dB @ 700 Hz (24 bits) AES to AES

Digital Audio Output (Balanced)

Connector / format 25 W D

3 V p-p typical into 110 Ohms Level

Digital Audio Output (Unbalanced)

Connector / format

1 V p-p typical into 75 Ohms

Power Consumption

Module power

9 W max (A Frames) consumption

8 PR (B Frames)

Frame Synchronizer with 4 Channel Analog Audio De-embedder

The IQDMX20 is a synchronizer/de-embedder with analog audio outputs. This module provides a more enhanced product featuring audio and video synchronization in addition to de-embedding.

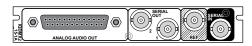
Features

- SDI synchronizer and 4 channel analog audio de-embedder
- Flexible audio delay including common fixed delay and tracking delay
- A further audio delay of up to 0.5s which seamlessly tracks the video delay or external RollTrack / GPI inputs
- Firewall for video and processed PCM audio to provide a continuous output
- Transparent to Dolby E / non-PCM audio
- Handles up to 24 bit embedded audio present on the incoming SDI stream, and embeds/de-embeds to 20 bits
- Eight channel audio processor with channel level manipulation
- Channel level (Sub-frame) routing
- 4 off 4 channel audio mixers
- Video proc. amp (gain, saturation, black level)
- Video test pattern generator, 2 channel audio tone generator
- Up to 3 frames of video delay in delay mode
- · RollCall control and monitoring compatible

Why should you choose this module?

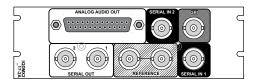
- This module provides a comprehensive solution for taking asynchronous SDI input feeds and providing analog audio alongside synchronous video
- Superb for a lines input role, with proc. amps on both audio and video signals

Order codes



IQDMX2015-1A

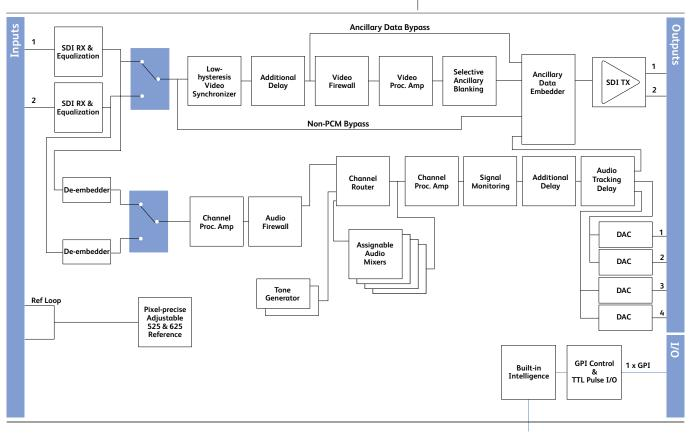
SDI and 4 channel analog audio deembedder with synchronizer and extended video delay. Balanced analog audio connection. 1 SDI input, 4 analog outputs, 2 SDI outputs, analog reference.



IQDMX2017-2A

SDI and 4 channel analog audio deembedder with synchronizer and extended video delay. Balanced analog audio connection. 2 SDI inputs, 4 analog outputs, 2 SDI outputs, analog reference, 1 GPI.

For more details on enclosure types please refer to Frames and Hardware Section.



Frame Synchronizer with 4 Channel Analog Audio De-embedder

Technical Specification

Inputs and Outputs

Signal Inputs

2 x SDI (BNC) (1 x SDI - single width versions) Digital video

Video reference Composite video (BNC)

Signal Outputs

Diaital video SDIx2

Balanced analog audio 4 channels (25 Way D-Type)

Control Interface

1 x Closing contact I/O interface (BNC) GPI

Card Edge and RollCall Controls

Card Edge Controls

NONE

Card Edge Indicators

Loss = Off, Good = Green SDI input loss

SDI input error Yellow = Unused input not at current operating

standard

Reference Loss

One green LED, flashing = OK CPU running / power

RollCall Functions Audio Controls

SDI input 1/2/Follow Video Control Audio extraction select +20 to -20 dBu in 1 dB steps Set line up level Set headroom 4 to 24 dB in 1 dB steps

Set audio detector thresholds

Input side control proc. -

Independent Gain, Mute, Polarity control over audio gain and polarity

de-embedded audio. +18 dB to -18 dB in 0.1 dB

Output channels routed from test tone, silence

Channel routing or SDI 8 embedded channels from any group

Output side control proc.

gain and polarity

Independent Gain, Mute, and Polarity control over embedded and AES output channels. +18

dB to -18 dB in 0.1 dB steps

High and low levels, time delay

Lock Control to select the clock source from the

output side of the synchronizer - Video,

selected Input, internal

Global delay offset Up to +1.5s in 1 ms steps, common to all

processed audio

Variable audio delay

control source

Up to 0.5s from RollTrack + GPI + video

synchronizer

Tone frequency,

amplitude and ident

2-channel tone generator. 100 Hz to 15 kHz in 100 Hz steps

Tone Setup

Frequency 100 Hz to 15 kHz in 100 Hz steps Channel ident 0.5s interruption every 2s

Video Controls

Select primary input

±100 mV in 0.8 mV steps Black level Y/C timing ±592 ns in 148 ns steps Picture position ±592 ns in 148 ns steps

±6 dB Luminance gain ±6 dB Chrominance gain

Free-run / Genlock / Primary SDI (delay mode) Genlock mode

Genlock H phase ±32 µs in 74 ns steps Genlock V phase ±262/312 lines in 1 line steps Video horizontal delay +1 Line in 37 ns steps +1 Frame in 1 line steps Video vertical delay

Video delay frames 0 to +2 frames

Other Controls

On/Off (lines selectable 7/11 to 23/21 & 320/274 Pass vertical data

to 335/283)

Preset unit Returns all settings to default

Pattern select 100%/75% Bars, Multiburst, Black, Animated Bars User memories Name, clear, save and read 8 user memories

Default video output Pattern / freeze/ run through

Default audio output Silence

On/Off (default and pattern output only) Caption output Caption generator Programmable up to 19 characters GPI/O set-up May be attached to any memory function/

polarity

Reporting (* also Logged)

EDH (for selected input) *Presence *Frror-Time *Frror-Seconds

No SDI *No input present No reference *No reference present

Standard different to selected input Reference error Input ancillary error ANC error, ANC error-seconds

Unused input not at current operating standard Input error

Report embedded

audio data Report audio data pairs on input and output

Audio silence, high level,

low level, overflow

For processed audio channels only

RollTrack Input

Delay Audio delay - Fixed, RollTrack + fixed, Internal

Svnc + Fixed

RollTrack Output

Delay Current video/audio delay

Input state Selected Input: Input Present, Input Missing,

Standard 525, Standard 625

Input 1: Input Present, Input Missing, Standard

525. Standard 625

Input 2: Input Present, Input Missing, Standard 525, Standard

Ref Lost, Ref Present, Ref error [error: different

Reference state standard to input – input has precedence

Pair present

Embedded audio state

Frame Synchronizer with 4 Channel Analog Audio De-embedder

Technical Specification cont...

Specifications

Video internal

Processing Serial input return loss 4:2:2 with 10 bit data paths Better than 15 dB to 270 MHz

Maximum input cable length

>200 m (PSF1/2 or equiv. cable)

Serial output level Output overshoot 800 mV ±5% $<70 \, \text{mV}$

Output return loss Output jitter

Better than 15 dB to 270 MHz < 0.2 UI (with 10 Hz High pass filter selected on

601 monitor)

Reference return loss Reference input level Better than -35 dB to 5.8 MHz

Minimum delay

 $1 V p-p \pm 3 dB$

Synchronize hysteresis

window Delay

0.5 - 1 µs

(synchronize mode)

Sync delay + 0, 1 or 2 Frames

Delay (delay mode) 6 μs - 3 Frames + 5.5 μs

THD+N

<-117 dB @ 700 Hz (24 bits) AES to AES

Analog Audio Outputs

Output impedance ~25 Ohms

THD+N -92 dB @ 23 dBu typical at 1 kHz Conversion Min 20-bit - 105 dB dynamic range Sampling 48 kHz Synchronous to D1 video stream

Power Consumption

Module power consumption

9.5 W (A Frames) 8 PR (B Frames)

Embedded Audio

Many operations require audio information to be combined with its corresponding video information into a single signal. Many other operations and equipment require that they be kept separate. IQ Modular offers an extensive choice of embedders and de-embedders for use with SDI signals.

The range of embedded audio modules encompasses different numbers of input channels, is capable of dealing with existing audio, and offers the choice of AES/EBU digital or analog audio formats. The IQMUX33 and IQDMX33 modules can even handle a combination of AES/EBU and analog signals.

For Related Modules see:

IQDBD00/01 in Audio Processing

IQDBE00-03 in Audio Processing

IQUPC01 in SD-HD Conversion

IQUPC32 in SD-HD Conversion

IQUPC33 in SD-HD Conversion

IQUDC32 in SD-HD Conversion

IQUDC33 in SD-HD Conversion

IQDNC01 in SD-HD Conversion

IQDNC32 in SD-HD Conversion

IQDNC33 in SD-HD Conversion

IQUDC34 in SD-HD Conversion

3G/HD/SD-SDI Embedder and Frame Synchronizer with AES/EBU and Analog Audio Inputs

The IQMUX33 provides 16 channel AES and analog audio embedding for 3Gbps SDI, HD-SDI or SD-SDI signals. Ideal for lines in applications features include a frame synchronizer capable of locking to a SD bi-level or HD-tri-level reference and up to 8 AES and 4 analog audio inputs for discreet audio handling. Audio processing features include gain, invert, delay, mixing and channel level routing.

To allow the module to be further tailored to system requirements a series of hardware and software options is available to provide color correction for video, and advanced audio processing features such as Dolby E/D encoding or decoding, stereo to 5.1 upmixing and loudness processing using industry recognised technology from Linear Acoustic.

Features

- Frame synchronizer with HD Tri-sync / SD Bi-Level Reference Input, input loss detection, ancillary data blanking and video delay up to 21 frames at 1080, 44 frames at 720 and 122 frames at 625
- Embed analog and unbalanced AES audio onto 3G/HD/SD-SDI video streams with channel-level control (24-bit HD, 20-bit SD embedded resolution)
- · Video proc. features include: gain, offset and hue
- Processing for 16 channels of embedded audio present on the incoming SDI stream with no disturbance during video synchronizer frame wraps or drops
- Audio proc. features including: channel routing, gain, invert, fixed and tracking delays, mixing and eight internal tone generators
- Dolby E support Optional Dolby E/D decoding or encoding with both RS485 and SMPTE2020 metadata support, plus detection of PCM/non-PCM audio to SMPTE 337/338M, pair routing and Dolby E header alianment
- Advanced audio processing options from Linear Acoustic for stereo upmixing to 5.1 surround sound and loudness level measurement and control
- In-built test pattern generator and 2 x 16 character caption generator
- 16 x user memories and 2 GPI/O ports
- RollCall control and monitoring compatible with standard logging and reporting features
- RollTrack triggers available for detected module states including: PCM/non-PCM audio, input loss/freeze and reference loss

Why should you choose this module?


- Frame synchronization and flexible embedding provides the ideal solution applications where separate video and audio signals need to be combined for embedded workflows
- Comprehensive audio processing functions allow complete control over external and embedded audio signals for applications where audio manipulation is essential
- Full RollCall and SNMP compatibility allows easy integration with SAM or third party network management systems providing an all-inclusive monitoring and control solution

Order codes



IQMUX3352-2A3, IQMUX3352-2B3

3G/HD/SD-SDI 16 channel AES and analog audio embedder with synchronizer. 1 SDI input, reference input, 8 unbalanced AES inputs, 4 analog audio inputs, 2 SDI outputs



IQMUX3363-2A3, IQMUX3363-2B3

3G/HD/SD-SDI 16 channel AES and analog audio embedder with synchronizer . 1 SDI input, reference input, 8 balanced AES inputs, 4 analog audio inputs, 2 SDI outputs

Hardware and Software Options

IQOPTA-DBD Hardware option to add a single Dolby E/D decoder

IQOPTA-DBE-D Hardware option to add a single Dolby D encoder

IQOPTA-DBE-E Hardware option to add a single Dolby E encoder

IQOPTA-LOUD51 Software option to add Linear Accoustic AeroMax 5.1 loudness processing

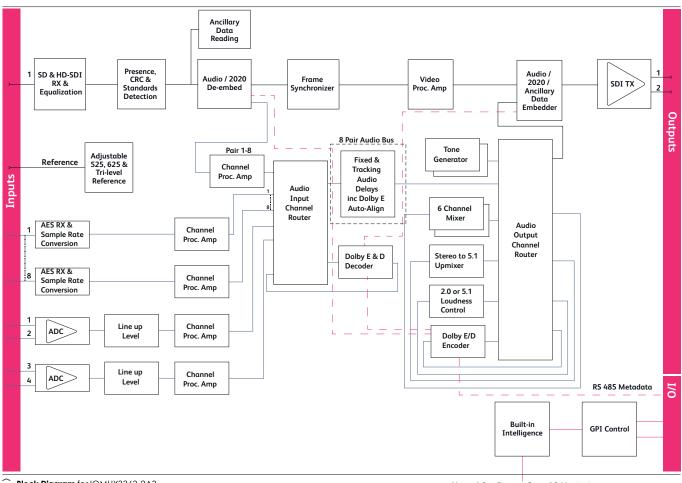
IQOPTA-LOUDA2 Software option to add first channel of Linear Accoustic AeroMax 2.0 loudness processing

IQOPTA-LOUDB2 Software option to add second channel of Linear Accoustic AeroMax 2.0 loudness processing

IQOPTA-UPMIX Software option to add Linear Acoustic UPMAX stereo to 5.1 upmixing

For more details on enclosure types please refer to Frames & Hardware section.

3G/HD/SD-SDI Embedder and Frame Synchronizer with **AES/EBU and Analog Audio Inputs**



Block Diagram for IQMUX3363-2A3

Network Intelligence, Control & Monitoring

Technical Specification

Inputs & Outputs

Video Signal Inputs

SDI Input

Input Cable Length Up to 80m Belden 1694A @ 3 Gbit/s Up to 180m Belden 1694A @ 1.5 Gbit/s

>350m Belden 1694A @ 270 Mbit/s

Analog Reference 1 x Analog Reference input

Black (HD tri-level and SD bi-level) and Black

Burst (SD bi-level) SD bi-level - RS170A

HD Tri-level - SMPTE 240M, 274M and 296M

Video Signal Outputs

SDI Outputs x 2

Audio Signal Inputs

AES/EBU, AC3, Dolby E Audio

8 Unbalanced (BNC), or

8 Balanced (Screw terminal connectors (ST))

Balanced analog audio inputs

4 channels (Screw terminal connectors (ST))

Controls

Genlock & Video Delay

Genlock Mode Free-run, Lock to Reference, Lock to input ± 1 H in pixel clock steps

Genlock H-Phase Genlock V-Phase ± 1 Fin 1 line steps

Video H-Delay 0-1 Line in pixel clock steps Video V-Delay 0-1 Frame in 1 line steps

Video Delay Frames 0-26 frames @ 1080 59p 0-21 frames @ 1080 50p

0-26 frames @ 1080 29i 0-21 frames @ 1080 25i 0-54 frames @ 720 59p 0-44 frames @ 720 50p

0 - 147 frames @ 525 29i 0 - 122 frames @ 625 25i

Dolby E auto line select Std, user select Dolby Eauto align On/Off

Video Controls

Default Video Output Type

Pattern, Freeze, Black

Pattern Select 100% Color Bars, 75% Color Bars, SMPTE Bars,

Tartan Bars, Black, Pluge, Ramp, H Sweep, Pulse

& Bar, Multi-burst

Output Mode Input, Black, Freeze, Pattern Black Level ±200 mV in steps of 1 mV Hue Adjust ±180° in steps of 1° Master Video Gain +6 to -120 dB

3G/HD/SD-SDI Embedder and Frame Synchronizer with **AES/EBU and Analog Audio Inputs**

Technical Specification cont...

Y-Gain +6 to -120 dB Cb/Cr Gain +6 to -120 dB Caption Enable On/Off **Edit Caption** 16 characters Caption Adjust X-Y Size & Position

Audio Controls

Audio In - Embedded

Audio In-Disembed Pairs 1-8 Channel 1 – 16 Mute On/Off Channel 1 – 16 Polarity Inv

On/Off

Channel 1 - 16 Gain +12 dB to -80 dB in 0.1 dB steps

Link channel pairs Pair 1 – 8 Stereo

Audio Out - Embedded

Group 1 -4 Enable On/Off Audio Out-embed Pairs 1-8 Channel 1 - 16 Mute On/Off

Channel 1 - 16 Gain +12 dB to -80 dB in 0.1 dB steps

Pair 1 – 8 Stereo Link channel pairs

Audio In - AES

Channel 1 - 16 Mute On/Off Channel 1 – 16 Polarity Inv

On/Off

Channel 1 - 16 Gain +12 dB to -80 dB in 0.1 dB steps

AES 1 – 8 Stereo Link channel pairs

Audio In - Analog

Channel 1 - 4 Mute On/Off

Channel 1 - 4 Polarity Inv

On/Off

Channel 1 - 4 Gain +12 dB to -80 dB in 0.1 dB steps

Analog 1 – 2 Stereo Link Channel Pairs

Audio Routing

Input routing Bus 1-8 Disembed 1-8, AES input 1-8, Analog 1-2, Dolby

Decoder 1-5*

Output routing embed 1-8

Bus 1-8, Mixers 1-4, Downmixer 1-2, silence, Tones 1-8, Upmix*/Loudness*, Dolby Encoder

* indicates optional feature

Audio Setup Controls - Bus 1-8

Delay Add-In Bulk, RollTrack, current video

On/Off

-520ms to +2s in 0.17ms steps Bulk Manual Delay

Coarse Manual Pair Delay

±1.995s in 1ms steps

Fine Manual Delay ±5ms in 0.02ms steps

Fast or smooth delay limit

5ms to 80ms

Silence Detect -2dBFS to -128dBFS in steps of 1dB Signal Overload Detect -1dBFS to -127dBFS in steps of 1dB 1 to 20 seconds in steps of 1 second Warning Timer Tone Frequency 1-8 100Hz to 16kHz in 100Hz steps

Analog input Headroom

4dB to 24dB in 1dB steps

Analog input Line Up Level

-20dBU to 20dBU in 1dB steps (with 4dB

Headroom setting)

Dolby Decoder

Decoder Source Disembed 1-8

Detection Mode Auto, dolby E, Dolby D, Mute

AES Channel Select Channel 1, 2

PCM Latency Single Frame, Minimum

Dolby D listening mode Full, EX, 3 Stereo, Phantom, Stereo, Mono

Dolby D Dynamic Range Line, RF, Bypass

Metadata Program 1.2

Input Metadata RS-485, SMPTE 2020

Dolby Encoder

Bus 1-8, Upmix*/Loudness*, Silence **Encoder Source**

Metadata Source Prog 1-8, Internal

Internal Metadata control

Program Descriptor, Dialog Norm, Audio Production information, Extended BSI1, BSI2, Internal Config, Bitstream Mode, RF Mode, Line Mode, Surround Mode, Mix Level (Surround, Centre, LtRt, LoRo), Internal Config setting (e.g.

5.1+2)

Encode, Pass through Mode Bit Depth Dolby D - 32 bit, 16 bit Dolby E - 20 bit, 16 bit Enable, Disable

Stream Number 0-6

Audio Mixers

1-4, Downmix 1 -2 Mixer Select Source select Bus 1-8, Silence, Tones 1-8 Source Gain 12dB to -80dB in 0.1dB steps

On/Off Mixer 1-4 invert Mixer 1-4, Downmix 1-2 Mute On/Off

Downmix Configuration LoRo, 4 level selections

Other Controls

GPI input High/Low Select

Input 1-2, Black, Freeze, Pattern, User Memories

1-16.

GPI Level Invert High/Low

GPI Output Source Current input OK, Input 1-2 OK, Input 1-2

Selected, Black, Freeze, Pattern, No User Memories Selected, User Memories 1-16 Output Dolby decoder, Output SMPTE 2020

RS-485 Port

Disembed, Input

Dolby decoder, RS-485 Port, SMPTE 2020 SMPTE 2020 embedder

Disembed

User Memories Save/Recall/Rename

User configurable naming of Memories 1 – 16 Memory Namina Information Window Video Input Status, Audio Input Status, EDH/CRC

& ANC Status

EDH/CRC Reset Resets all EDH/CRC counts RollTrack Index Allows up to 70 destinations

RollTrack Sources Unused, Video Delay, Audio Delay, Input

Present (1-2), Input Loss (1-2), Output Std, Input selected (1-2), Output Black, Freeze or Pattern on, Output Black, Freeze or Pattern off, Output Caption on, Output Caption off, Embedded Audio (Pairs 1-8) PCM, Embedded Audio (Pairs 1-8) Non-PCM, Embedded Audio (Pairs 1-8) Loss, AES Audio (Pairs 1-8) PCM, Data, Dolby E, Loss, Reference OK & Loss, Dolby Decoder Input Type, Encoder active/pass-through, Dolby

Metadata valid/missing

Factory Default Resets all module settings to factory specified

default values and clears memories

Default Settings Resets all module settings to factory specified

defaults but does not clear user memories

Restart Software reset of module

3G/HD/SD-SDI Embedder and Frame Synchronizer with AES/EBU and Analog Audio Inputs

Technical Specification cont...

Module Information Reports: Product Name

Software version, Serial number, Build number, KOS version, PCB version, Licensed Options

kOs version, PCB version, Licensed Opti

Input Names 19 Character editable name

Specifications

Electrical 3Gbit/s SDI, SMPTE 424M 1.5Gbit/s HD-SDI, SMPTE

292M 270 Mbit/s SDI, SMPTE 259M-C / DVB-ASI

Connector / Format BNC/75ohm panel jack on standard IQ

connector panel

 Return loss
 >-15dB (270Mbit/s, 1.5Gbit/s) >-10dB (3Gbit/s)

 Output Jitter
 SD-SDI 0.2 UI (10Hz) / 0.2 UI (1KHz), 3G/HD-SDI 1.0

UI (10Hz) / 0.2 UI (100KHz)

Reference Source External – HD Tri-Level / SD Bi-level / Input Video

syncs

Electrical Black (HD tri-level and SD bi-level) and Black

Burst (SD bi-level) SD bi-level – RS170A

HD Tr-level – SMPTE 240M, 274M and 296M Connector / Format BNC/75 ohm panel jack on standard IQ

connector panel

Analog Reference Return Loss

SD bi-level > 40 dB to 5.5 MHz, HD tri-level > 35

dB to 30 MHz

Video Standards 1125(1080)/50p, 1125(1080)/59p, 750(720)/50p,

750(720)/59p, 1125(1080)/25i, 1125(1080)/25p, 1125(1080)/25psf, 1125(1080)/29i, 625(576)/25i,

525(480)/29i

Embedded audio handling

HD - 24-bit synchronous 48 kHz to SMPTE 299M, SD - 20-bit synchronous 48 kHz to SMPTE 272M-A

Digital Audio Input (Unbalanced)

Connector/Format BNC

Sample Frequency 25 – 96 kHz (48 kHz for Reference)

Input Cable Length >500 m of RG59 cable

Impedance 75 Ohms

Output Sampling 48 kHz frame locked to 48 kHz AES/EBU

Reference in AES lock mode

Digital Audio Input (Balanced)

Connector/Format ST Sample Frequency 25 – 96 kHz (48 kHz for

Reference)

Input Cable Length >150 m of AES3 cable

Impedance 110 Ohms

Output Sampling 48 kHz frame locked to 48 kHz AES/EBU

Reference in AES lock mode

Analog Audio Input (Balanced)

Analog Input Impedance

10 k ohms 20 Hz to 20 kHz (0.1 dB)

Frequency Response 20 Hz to 20 kHz (0.1 dB)
Distortion (THD+N) Better than -90 dB, 1kHz@ -1 dBFS

Dynamic range > 106 dB

Audio delay Equal to video delay + adjustable offset

Power Consumption

Module Power Consumption

20.W Max (A Frames) 18.5 PR (B Frames)

Note: Dolby option adds 2.5W (PR)

3G/HD/SD-SDI Embedder for 8 AES/EBU Audio Streams

The IQMUX30 provides 16 channel digital audio embedding for 3Gbps SDI, HD-SDI 1.5 Gbit/s or SD-SDI 270 Mbit/s signals. Audio processing features include audio delay, gain, invert and channel level routing, whilst video delay and a video proc. amp are also included in the feature set. Ideal as a general digital ingest module where any digital audio source signal can be catered for, even combinations of embedded and external digital audio.

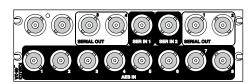
Features

- 16 channel 3G/HD/SD-SDI embedder capable of embedding asynchronous or synchronous AES inputs
- Standards supported:
 - 3G-SDI to SMPTE 424M/425M level A & B compatible
 - HD-SDI to SMPTE292M/274M/296M
 - SD-SDI to SMPTE259M-C
- Handles up to 16 channels of embedded audio present on the incoming SDI stream
- Channel level (Sub-frame) routing
- Audio proc-amp features including independent gain, invert and mute control
- Embedding continues on loss of SDI input (silence)
- Auto mute on AES input error
- Adjustable delay for selected audio channels
- Any group of embedded audio may be passed unchanged, processed or blanked
- Embedded Dolby E support pair routing, delay and Dolby E header alignment
- PCM and non-PCM detection and reporting
- Handles Dolby E and PCM audio present in the same group
- Independent HANC and VANC blanking control
- Input loss detection default output of black/pattern/freeze
- Up to 9 frames of video delay and 2 seconds of audio delay
- Transparent to all ancillary data inc. VANC metadata
- · Video controls including video gain and offset
- In-built test pattern generator and audio tone generator
- 2 SDI inputs and up to 4 active HD/SD-SDIoutputs
- 16 x user memories, save/recall/rename
- RollCall control and monitoring compatible

Why should you choose this module?

- Ideal as a general embedder for stereo, multichannel or Dolby E AES audio applications
- Suitable for multi-lingual audio applications thanks to channel-level control and up to sixteen channel operation
- Full RollCall and SNMP compatibility allows easy integration with SAM, or third party, network management systems providing an all-inclusive monitoring and control solution

Order codes



IQMUX3048-2A3, IQMUX3048-2B3 3G/HD/SD-SDI 16 channel AES Embedder.

3G/HD/SD-SDI 16 channel AES Embedder. 4 SDI outputs, 8 Unbalanced AES inputs

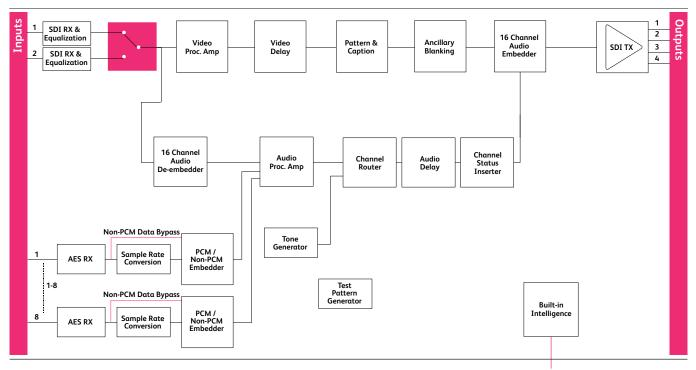


IQMUX3049-1A3, IQMUX3049-1B3

3G/HD/SD-SDI 16 channel AES Embedder. 2 SDI outputs, 8 Balanced AES inputs

For more details on enclosure types please refer to Frames and Hardware section.

3G/HD/SD-SDI Embedder for 8 AES/EBU Audio Streams



Block Diagram for IQMUX3048-2A3

Network Intelligence, Control & Monitoring

Technical Specification

Inn	rite	an	40	711+	nut	e

Signal Inputs
SDI Inputs 2x

Input 1 Cable Length Up to 70m Belden 1694A @

3 Gbit/s

Up to 160m Belden 1694A @ 1.5 Gbit/s

>350m Belden 1694A @

270 Mbit/s

Input 2 Cable Length Up to 60m Belden 1694A @

3 Gbit/s

Up to 100m Belden 1694A @ 1.5 Gbit/s

. Up to 100m Belden 1694A @ 270 Mbit/s

Unbalanced digital

audio 8 x AES/EBU, AC3, Dolby E

(BNC)

Balanced digital audio 8 x AES/EBU, AC3, Dolby E (25 Way D-Type)

Signal Outputs

SDI Outputs x 2 (4)

Controls

Video Controls

Input Standard 1125(1080)/50P (A & B),

1125(1080)/59P (A & B), 1125(1080)/29i, 1125(1080)/25i, 750(720)/59P, 750(720)/50P, 525(480)/29i,625(576)/25i

Default Video Output

Type. Pattern, Freeze, Black

Default Video Output

Standard Last Known Good,

1125(1080)/50P (A & B), 1125(1080)/59P (A & B), 1125(1080)/29i, 1125(1080)/25i, 750(720)/59P, 750(720)/50P, 525(480)/29i, 625(576)/25i

Input Select Input 1, Input 2
Manual Freeze On/Off
Freeze Field/Frame
Video Delay Frames 0 - 9 F
VANC Data Blank VANC

SD VANC Data Line blanking (6 controls)

ProcAmp Enable On/Off

 Black Level
 ±100 mV in steps of 0.8 mV

 Hue Adjust
 ±180° in steps of 1°

 Master Video Gain
 ±6 dB in steps of 0.1 dB

 Y-Gain
 ±6 dB in steps of 0.1 dB

 Cb/Cr Gain
 ±6 dB in steps of 0.1 dB

 Y/C Timing
 ±8 pixels in 2 pixel steps (SD)

±16 pixels in 2 pixel steps (HD/3G)

Picture Position ±8 pixels in 2 pixel steps (SD)

±16 pixels in 2 pixel steps

(HD/3G) Pattern On On/Off

Pattern Select 75% Color Bars, Black

Caption On On/Off

Edit Caption 19 characters available

3G/HD/SD-SDI Embedder for 8 AES/EBU Audio Streams

Technical Specification cont...

Audio Controls

Embedder Assignment

Group 1 to 4 Enable On/Off Pair 1 to 8 Source L / Non-PCM

Dis-embed 1_1 to 8_2, AES 1 to 8, Tone, Silence Pair 1 to 8 Source R Dis-embed 1_1 to 8_2, AES 1 to 8, Tone, Silence

Link channel pairs Pair 1 to 8 Stereo

Pair 1 to 8 Polarity L/R On/Off

Pair 1 to 8 Gain L/R +12 dB to -72 dB in 0.1 dB steps

Pair 1 to 8 Non-PCM On/Off

Processed Audio Delay Control

Up to 1.75s in 5ms steps Course Manual Delay Fine Manual Delay +/- 0.25s in 0.5ms steps

Dolby-E Dolby-E Auto

Alignment

On/Off

Tone

Frequency L/R 100Hz to 10kHz in 100Hz steps

Channel Ident

HANC Data Blank HANC (Removes all HANC data. Note audio

removed when embedders disabled)

Audio Monitoring

Silence Detect 0 to -80dB in steps of 1dB Signal Overload Detect 0 to -80dB in steps of 1dB Warning Timer 1 to 20 seconds in steps of 1

second

Other Controls

User Memories 16 x Save, Recall, Rename User configurable naming of Memory Naming

memories 1 – 16

Unused, Video Delay, Input Present, Input1 RollTrack Sources Select, Input 2 Select, Input Loss, Output 525,

Output 625, Output 720p, Output 1080i, Output 1080p, Output Freeze, Output Unfreeze, Output Pattern on, Output pattern off, Output Caption on, Output Caption off, AES (Pairs 1-8) PCM, AES (Pairs 1-8) Data, AES (Pairs 1-8) DolbyE, AES (Pairs 1-8) V bit, AES (Pairs 1-8) Loss, Disemb (Pairs 1-8) PCM, Disemb (Pairs 1-8) Data, Disemb

(Pairs 1-8) DolbyE, Disemb (Pairs 1-8) V bit, Disemb (Pairs 1-8) Loss

Information Window Video Input Status, Audio Input

Factory Default Resets all module settings to

factory specified default values and clears

memories

Default Settings Resets all module settings to

factory specified defaults but does not clear memories

Restart Software restart of the module Module Information "Reports following module

information: Software version, Serial number, Build number, KOS version, Firmware version,

PCB version

Specifications

3Gbit/s SDL SMPTF 424M **Flectrical**

1.5Gbit/s HD-SDI, SMPTE 292M

270 Mbit/s SDI, SMPTE 259M-C /DVB-ASI

Connector / Format BNC/75ohm panel jack on standard IQ connector panel

>-15dB (270Mbit/s, 1.5Gbit/s) Return loss

>-10dB (3Gbit/s)

Output Jitter SD-SDI 0.2 UI (10Hz) / 0.2 UI (1KHz)

3G/HD-SDI 1.0 UI (10Hz) / 0.2 UI (100KHz)

Video Standards

1125(1080)/50p (A & B), 1125(1080)/59p (A & B)

750(720)/50p, 750(720)/59p, 1125(1080)/25i, 1125(1080)/29i 625(576)/25i, 525(480)/29i

Typical Video Delay SD: 70us

HD: 38us 3G-A: 19us 3G-B: 40us

Embedded audio

handling HD - 24-bit synchronous

48 kHz to SMPTE 299M

SD - 20-bit synchronous 48 kHz to SMPTE 272M-A

Embedded Audio Delay Minimum (PCM) 2 ms

Maximum (non-PCM)

SD: 67us HD: 28us 3G-A: 15us 3G-B: 25us

Digital Audio Input (Balanced)

25 W D Connector/Format

25 - 96 kHz (48 kHz for Sample Frequency

Reference)

Input Cable Length >150 m of AES3 cable

Impedance 110 Ohms

AES3, SMPTE 272M-A-1994, Standard

SMPTE 299M

Digital Audio Input (Unbalanced)

Connector/Format BNC

Sample Frequency 25 - 96 kHz (48 kHz for

Reference)

Input Cable Length >500 m of RG59 cable

75 Ohms

Impedance Standard AES3id, SMPTE 272M-A-1994, SMPTE 299M

Output Sampling 48 kHz frame locked

Power Consumption

Module Power Consumption

9W Max (A Frames) 8 PR (B Frames)

3G/HD/SD-SDI Embedder for 4 AES/EBU Audio Streams

The IQMUX31 provides 8 channel digital audio embedding for 3Gbps SDI, HD-SDI 1.5 Gbit/s or SD-SDI 270 Mbit/s signals. Audio processing features include audio delay, gain, invert and channel level routing, whilst video delay and a video proc. amp are also included in the feature set. Ideal as a small scale digital ingest module where any digital audio source signal can be catered for, even combinations of embedded and external digital audio.

Features

- 8 channel 3G/HD/SD-SDI embedder capable of embedding asynchronous or synchronous AES inputs
- Standards supported:
 - 3G-SDI to SMPTE 424M/425M level A & B compatible
 - HD-SDI to SMPTE292M/274M/296M
 - SD-SDI to SMPTE259M-C
- Handles up to 16 channels of embedded audio present on the incoming SDI stream
- Channel level (Sub-frame) routing
- Audio proc-amp features including independent gain, invert and mute control
- Embedding continues on loss of SDI input (silence)
- Auto mute on AES input error
- Adjustable delay for selected audio channels
- Any group of embedded audio may be passed unchanged, processed or blanked
- Embedded Dolby E support pair routing, delay and Dolby E header alignment
- PCM and non-PCM detection and reporting
- Handles Dolby E and PCM audio present in the same group
- Independent HANC and VANC blanking control
- Input loss detection default output of black/pattern/freeze
- Up to 9 frames of video delay and 2 seconds of audio delay
- Transparent to all ancillary data inc. VANC metadata
- Input loss detection input pass through or black/pattern/freeze
- · Video controls including video gain and offset
- In-built test pattern generator and audio tone generator
- 2 SDI inputs and 2 active HD/SD-SDI outputs
- 16 x user memories, save/recall/rename
- RollCall control and monitoring compatible

Why should you choose this module?

- Ideal as a general embedder for stereo, multichannel or Dolby E AES audio applications
- Full RollCall and SNMP compatibility allows easy integration with SAM, or third party, network management systems providing an all-inclusive monitoring and control solution
- Available as an SD/HD version with simple software upgrade path to 3G, providing a cost effective future proof solution

Order codes



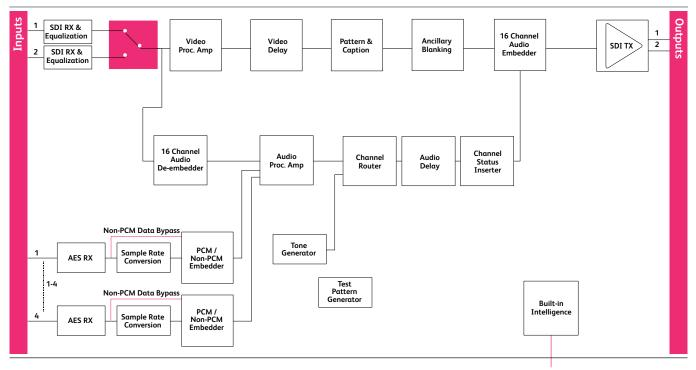
IQMUX3147-1A3, IQMUX3147-1B3 3G/HD/SD-SDI 8 channel AES Embedder. 2 SDI outputs, 4 Unbalanced AES inputs



IQMUX3149-1A3, IQMUX3149-1B3 3G/HD/SD-SDI 8 channel AES Embedder. 2 SDI outputs, 4 Balanced AES inputs

For more details on enclosure types please refer to Frames and Hardware section.

3G/HD/SD-SDI Embedder for 4 AES/EBU Audio Streams



[→] Block Diagram for IQMUX3149-1A3

Network Intelligence, Control & Monitoring

Technical Specification

Inputs and Outputs

Signal Inputs

SDI Inputs

Input 1 Cable Length Up to 70m Belden 1694A @

3 Gbit/s

Up to 160m Belden 1694A @ 1.5 Gbit/s >350m Belden 1694A @ 270 Mbit/s

Input 2 Cable Length Up to 60m Belden 1694A @

3 Gbit/s

Up to 100m Belden 1694A @ 1.5 Gbit/s Up to 100m Belden 1694A @ 270 Mbit/s

Unbalanced digital

4 x AES/EBU, AC3, Dolby E (BNC) audio

Balanced digital audio 4 x AES/EBU, AC3, Dolby E (25 Way D-Type)

Signal Outputs

SDI Outputs x 2

Controls

Indicators

Power OK (Green) OK (Green flashing) **CPU** running OK (Yellow flashing) FPGA running Status OK (Green) Warning (Yellow) Error (Red)

Input 1 OK (Green) Input 2 OK (Green) Controls

Video Controls

Input Standard 1125(1080)/50P (A & B), 1125(1080)/59P (A & B), 1125(1080)/29i, 1125(1080)/25i,

750(720)/59P, 750(720)/50P, 525(480)/29i,625(576)/25i

Default Video Output

Type.

Default Video Output

Standard

Pattern, Freeze, Black

Last Known Good, 1125(1080)/50P (A & B), 1125(1080)/59P (A & B), 1125(1080)/29i, 1125(1080)/25i, 750(720)/59P, 750(720)/50P, 525(480)/29i, 625(576)/25i

Input Select Input 1, Input 2 Manual Freeze On/Off Freeze Field/Frame Video Delay Frames 0-9F Blank VANC VANC Data

SD VANC Data Line blanking (6 controls) ProcAmp Enable On/Off

Black Level ±100 mV in steps of 0.8 mV Hue Adjust ±180° in steps of 1° Master Video Gain ±6 dB in steps of 0.1 dB Y-Gain ±6 dB in steps of 0.1 dB Cb/Cr Gain ±6 dB in steps of 0.1 dB Y/C Timing ±8 pixels in 2 pixel steps (SD)

±16 pixels in 2 pixel steps (HD/3G)

±8 pixels in 2 pixel steps (SD) Picture Position

±16 pixels in 2 pixel steps

(HD/3G)

3G/HD/SD-SDI Embedder for 4 AES/EBU Audio Streams

Technical Specification cont...

Pattern On On/Off

75% Color Bars, Black Pattern Select

Caption On On/Off

Edit Caption 19 characters available

Audio Controls Embedder Assignment

On/Off Group 1 to 4 Enable

Pair 1 to 8 Source L/

Non-PCM Dis-embed 1_1 to 8_2, AES 1 to 4, Tone, Silence Pair 1 to 8 Source R Dis-embed 1_1 to 8_2, AES 1 to 4, Tone, Silence

Link channel pairs Pair 1 to 8 Stereo

Pair 1 to 8 Polarity L/R On/Off

Pair 1 to 8 Gain L/R +12 dB to -72 dB in 0.1 dB steps

Pair 1 to 8 Non-PCM On/Off

Processed Audio Delay Control

Course Manual Delay Up to 1.75s in 5ms steps Fine Manual Delay +/- 0.25s in 0.5ms steps

Dolby-E

Dolby-E Auto

Alignment On/Off

Tone

Frequency L/R 100Hz to 10kHz in 100Hz steps

On/Off Channel Ident

HANC Data Blank HANC (Removes all HANC data. Note audio removed when embedders disabled)

Audio Monitoring

0 to -80dB in steps of 1dB Silence Detect 0 to -80dB in steps of 1dB Sianal Overload Detect Warning Timer 1 to 20 seconds in steps of 1

Other Controls

Factory Default

User Memories 16 x Save, Recall, Rename Memory Naming User configurable naming of

memories 1 - 16

RollTrack Sources Unused, Video Delay, Input Present, Input1

Select, Input 2 Select, Input Loss, Output 525, Output 625, Output 720p, Output 1080i, Output 1080p, Output Freeze, Output Unfreeze, Output

Pattern on, Output pattern off, Output Caption on, Output Caption off, AES (Pairs 1-4) PCM, AES (Pairs 1-4) Data, AES (Pairs 1-4) DolbyE, AES (Pairs 1-4) V bit, AES (Pairs 1-4) Loss, Disemb (Pairs 1-8) PCM, Disemb (Pairs 1-8) Data, Disemb (Pairs 1-8) DolbyE, Disemb (Pairs 1-8) V bit, Disemb (Pairs

1-8) Loss Information Window Input Status, Audio Input Status Resets all module settings to

factory specified default values and clears

memories

Default Settings Resets all module settings to factory specified defaults but

does not clear memories

Software restart of the module Module Information "Reports following module

information: Software version, Serial number, Build number, KOS version, Firmware version,

PCB version

Specifications

Return loss

3Gbit/s SDL SMPTF 424M **Flectrical**

1.5Gbit/s HD-SDI, SMPTE 292M 270 Mbit/s SDI, SMPTE 259M-C /

Connector / Format BNC/75ohm panel jack on

standard IQ connector panel >-15dB (270Mbit/s, 1.5Gbit/s)

>-10dB (3Gbit/s)

SD-SDI 0.2 UI (10Hz) / Output Jitter

0.2 UI (1KHz)

3G/HD-SDI 1.0 UI (10Hz) / 0.2 UI

(100KHz)

Video Standards

1125(1080)/50p (A & B), 1125(1080)/59p (A & B)

750(720)/50p, 750(720)/59p, 1125(1080)/25i, 1125(1080)/29i 625(576)/25i, 525(480)/29i

SD: 70us Typical Video Delay

HD: 38us 3G-A: 19us 3G-B: 40us

Embedded audio

handling HD - 24-bit synchronous

48 kHz to SMPTE 299M SD - 20-bit synchronous 48 kHz to SMPTE 272M-A

Embedded Audio

Delay

Minimum (PCM) 2 ms

Maximum (non-PCM)

SD: 67us HD: 28us 3G-A: 15us 3G-B: 25us

Digital Audio Input (Balanced)

Connector/Format 25 W D

25 - 96 kHz (48 kHz for Sample Frequency

Reference)

>150 m of AES3 cable Input Cable Length

Impedance 110 Ohms

AES3, SMPTE 272M-A-1994, Standard

SMPTE 299M

Digital Audio Input (Unbalanced) Connector/Format

25 – 96 kHz (48 kHz for Sample Frequency

Reference)

Input Cable Length >500 m of RG59 cable

Impedance 75 Ohms

AES3id, SMPTE 272M-A-1994, SMPTE 299M Standard

Output Sampling 48 kHz frame locked

Power Consumption

Module Power

Consumption 9W Max (A Frames)

8 PR (B Frames)

Dual 3G/HD/SD-SDI Embedder for 4 AES/EBU Audio Streams

The IQMUX32 is a dual 8 channel digital audio embedder for 3Gbps SDI, HD-SDI 1.5 Gbit/s or SD-SDI 270 Mbit/s signals. Audio processing features include audio delay, gain, invert and channel level routing, whilst video delay and a video proc. amp are also included in the feature set.

Features

- Dual 8 channel 3G/HD/SD-SDI embedder capable of embedding asynchronous or synchronous AES inputs
- Standards supported:
 - 3G-SDI to SMPTE 424M/425M level A & B compatible
 - HD-SDI to SMPTE292M/274M/296M
 - SD-SDI to SMPTE259M-C
- Handles up to 16 channels of embedded audio present on each SDI stream
- Channel level (Sub-frame) routing
- Audio proc-amp features including independent gain, invert and mute control
- Embedding continues on loss of SDI input (silence)
- Auto mute on AES input error
- Adjustable delay for selected audio channels
- Any group of embedded audio may be passed unchanged, processed or blanked
- Embedded Dolby E support pair routing and delay
- PCM and non-PCM detection and reporting
- Handles Dolby E and PCM audio present in the same group
- Able to pass all ancillary data without corruption inc. VANC metadata
- Independent HANC and VANC blanking control
- Input loss detection default output of black/pattern/freeze
- Up to 3 frames of video delay and 2 seconds of audio delay per channel
- · Video controls including video gain and offset
- In-built test pattern and tone generators for each channel
- Up to 2 active HD/SD-SDI outputs per channel
- 16 x user memories, save/recall/rename
- RollCall control and monitoring compatible

Why should I choose this module?

- Compact multi-channel embedder for AES audio applications where space is at a premium, in OB environments for example
- Comprehensive AV solution for incoming lines with audio firewall, proc. amp, shuffling, and delay
- Full RollCall and SNMP compatibility allows easy integration with SAM, or third party, network management systems providing an all-inclusive monitoring and control solution

Order codes



IQMUX3248-2A3, IQMUX3248-2B3

3G/HD/SD-SDI Dual 8 channel AES Embedder. 2 SDI outputs per input, 4 Unbalanced AES inputs per channel.

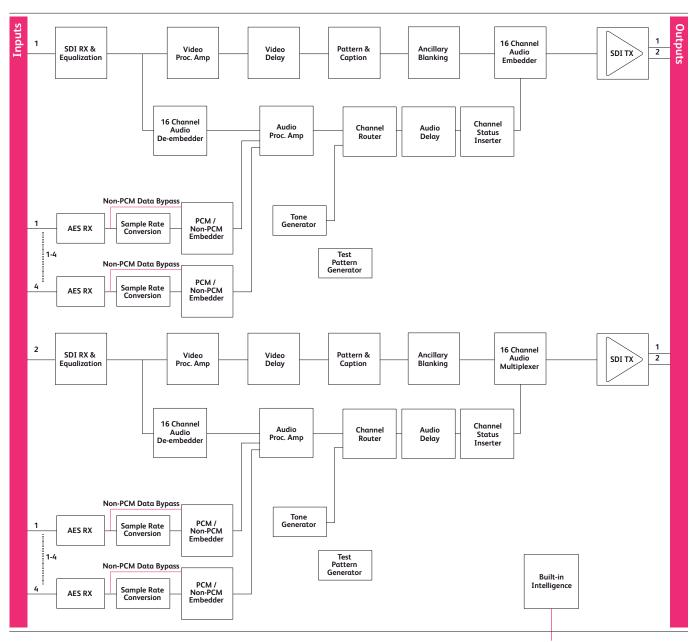


IQMUX3249-1A3, IQMUX3249-1B3

3G/HD/SD-SDI Dual 8 channel AES Embedder. 1 SDI output per input, 4 Balanced AES inputs per channel.

For more details on enclosure types please refer to Frames and Hardware section.

Dual 3G/HD/SD-SDI Embedder for 4 AES/EBU Audio Streams



Block Diagram for IQMUX3248-2A3

Network Intelligence, Control & Monitoring

Dual 3G/HD/SD-SDI Embedder for 4 AES/EBU Audio Streams

Technical Specification

Inputs & Outputs

Signal Inputs

SDI Inputs 1 per Channel

Input 1 Cable Length Up to 70m Belden 1694A

@ 3 Gbit/s Up to 160m Belden 1694A

@ 1.5 Gbit/s >350m Belden 1694A

@ 270 Mbit/s

Up to 60m Belden 1694A Input 2 Cable Length

@ 3 Gbit/s

Up to 100m Belden 1694A

@ 1.5 Gbit/s

Up to 200m Belden 1694A

@ 270 Mbit/s

Unbalanced digital

audio

4 x AES/EBU, AC3, Dolby E

(BNC)

Balanced digital audio 4 x AES/EBU, AC3, Dolby E (25

Way D-Type)

Signal Outputs

SDI Outputs x2perChannel

Controls

Indicators

Power OK (Green) **CPU** running

OK (Green flashing) OK (Yellow flashing) FPGA running Status OK (Green) Warning (Yellow)

Error (Red) OK (Green)

Input 1 Input 2 OK (Green)

Controls **Video Controls**

1125(1080)/50P (A & B), Input Standard 1125(1080)/59P (A & B),

1125(1080)/29i, 1125(1080)/25i, 750(720)/59P, 750(720)/50P, 525(480)/29i,625(576)/25i

Default Video Output

Type.

Default Video Output Standard

Default Video Output

Type.

Default Video Output

Standard

Last Known Good, Pattern, Freeze, Black

Pattern, Freeze, Black

Last Known Good. 1125(1080)/50P (A & B), 1125(1080)/59P (A & B), 1125(1080)/29i, 1125(1080)/25i, 750(720)/59P, 750(720)/50P, 525(480)/29i, 625(576)/25i

Manual Freeze On/Off Field/Frame Freeze Video Delay Frames 0-3F VANC Data Blank VANC

SD VANC Data Line blanking (6 controls)

ProcAmp Enable On/Off

±100 mV in steps of 0.8 mV Black Level Hue Adjust ±180° in steps of 1° ±6 dB in steps of 0.1 dB Master Video Gain ±6 dB in steps of 0.1 dB Y-Gain Cb/Cr Gain ±6 dB in steps of 0.1 dB ±8 pixels in 2 pixel steps (SD) Y/C Timing ±16 pixels in 2 pixel steps

(HD/3G)

Picture Position ±8 pixels in 2 pixel steps (SD)

±16 pixels in 2 pixel steps

(HD/3G)

Pattern On On/Off 75% Color Bars, Black Pattern Select

Caption On On/Off

Edit Caption 19 characters available

Audio Controls

Embedder Assignment On/Off Group 1 to 4 Enable

Pair 1 to 8 Source L /

Non-PCM

Dis-embed 1_1 to 8_2, AES 1 to 4, Tone, Silence Pair 1 to 8 Source R Dis-embed 1_1 to 8_2, AES 1 to 4, Tone, Silence

Pair 1 to 8 Stereo Link channel pairs

Pair 1 to 8 Polarity L/R On/Off

+12 dB to -72 dB in 0.1 dB steps Pair 1 to 8 Gain L/R

Pair 1 to 8 Non-PCM On/Off

Processed Audio Delay Control

Up to 1.75s in 5ms steps Course Manual Delay Fine Manual Delay +/- 0.25s in 0.5ms steps

Tone

Frequency L/R 100Hz to 10kHz in 100Hz steps

On/Off Channel Ident

HANC Data Blank HANC (Removes all HANC data. Note

audio removed when embedders disabled)

Audio Monitorina

Silence Detect 0 to -80dB in steps of 1dB Signal Overload Detect 0 to -80dB in steps of 1dB Warning Timer

1 to 20 seconds in steps of 1

second

Other Controls

16 x Save, Recall, Rename User Memories Memory Naming User configurable naming of

memories 1 - 16

Unused, Video Delay (1&2), Input Present (1&2), RollTrack Sources

Input Loss (1&2), Output525 (1&2), Output 625 (1&2), Output 720p (1&2), Output 1080i (1&2), Output 1080p (1&2), Output Freeze (1&2), Output Unfreeze (1&2), Output Pattern on (1&2), Output pattern off (1&2), Output Caption on (1&2), Output Caption off (1&2), AES (Pairs 1-4) PCM (1&2), AES (Pairs 1-4) Data (1&2), AES (Pairs 1-4) DolbyE (1&2), AES (Pairs 1-4) V bit (1&2), AES (Pairs 1-4) Loss (1&2), Disemb (Pairs 1-8) PCM (1&2), Disemb (Pairs 1-8) Data (1&2), Disemb (Pairs 1-8) DolbyE (1&2), Disemb (Pairs 1-8) V bit

(1&2), Disemb (Pairs 1-8) Loss (1&2) Information Window Video Input Status, Audio Input Status Factory Default Resets all module settings to

factory specified default values and clears

memories

Default Settings Resets all module settings to

factory specified defaults but does not clear memories Software restart of the module

Module Information "Reports following module

information: Software version, Serial number, Build number, KOS version, Firmware version,

Restart

Dual 3G/HD/SD-SDI Embedder for 4 AES/EBU Audio Streams

Technical Specification cont...

Specifications

Electrical 3Gbit/s SDI, SMPTE 424M

1.5Gbit/s HD-SDI, SMPTE 292M

270 Mbit/s SDI, SMPTE 259M-C /DVB-ASI

Connector / Format BNC/75ohm panel jack on

standard IQ connector panel Return loss >-15dB (270Mbit/s, 1.5Gbit/s)

>-10dB (3Gbit/s)

Output Jitter SD-SDI 0.2 UI (10Hz) / 0.2 UI (1KHz)

3G/HD-SDI 1.0 UI (10Hz) / 0.2 UI (100KHz)

Video Standards

1125(1080)/50p (A & B), 1125(1080)/59p (A & B)

750(720)/50p, 750(720)/59p, 1125(1080)/25i, 1125(1080)/29i

625(576)/25i, 525(480)/29i

Typical Video Delay SD: 70us

HD: 38us 3G-A: 19us

3G-B: 40us

Embedded audio

handling HD - 24-bit synchronous

48 kHz to SMPTE 299M SD - 20-bit synchronous 48 kHz to SMPTE 272M-A

Embedded Audio

Delay

Minimum (PCM) 2 ms Maximum (non-PCM)

SD: 67us HD: 28us 3G-A: 15us 3G-B: 25us Digital Audio Input (Balanced)

Connector/Format 25 W D

Sample Frequency 25 – 96 kHz (48 kHz for

Reference)

Input Cable Length >150 m of AES3 cable

Impedance 110 Ohms

Digital Audio Input (Unbalanced)Connector/Format BNC

Sample Frequency 25 – 96 kHz (48 kHz for

Reference)

Input Cable Length >500 m of RG59 cable

Impedance 75 Ohms

Standard AES3-1992, SMPTE 272M-A-1994, SMPTE 299M

Output Sampling 48 kHz frame locked

Power Consumption

Module Power

Consumption 11W Max (A Frames)

10 PR (B Frames)

3G/HD/SD-SDI Embedder for 8 Analog Audio Channels

The IQMUX34 provides 8 channel analog audio embedding for 3Gbps SDI, HD-SDI 1.5 Gbit/s or SD-SDI 270 Mbit/s signals. Audio processing features include audio delay, gain, invert and channel level routing, whilst video delay and a video proc. amp are also included in the feature set. Ideal as a general analog audio ingest module for incorporating local audio feeds.

Features

- 8 channel 3G/HD/SD-SDI embedder for analog audio inputs
- Standards supported:
 - 3G-SDI to SMPTE 424M/425M level A & B compatible
 - HD-SDI to SMPTE292M/274M/296M
 - SD-SDI to SMPTE259M-C
- Handles up to 16 channels of embedded audio present on the incoming SDI stream
- Features include independent gain, invert, mute controls, channel level (Sub-frame) routing, and adjustable delay for selected audio channels
- Embedding continues on loss of SDI input (silence)
- Any group of embedded audio may be passed unchanged, processed or blanked
- Embedded Dolby E support pair routing and delay
- Up to 9 frames of video delay and 2 seconds of audio delay
- Video controls including video gain, offset, HANC and VANC blanking control
- Input loss detection default output of black/pattern
- Transparent to all ancillary data inc. VANC metadata
- In-built test pattern generator and audio tone generator
- 16 x user memories, save/recall/rename
- · Rollcall control and monitoring compatible

Why should you choose this module?

- Ideal as a general embedder for analog audio applications
- Full RollCall and SNMP compatibility allows easy integration with SAM, or third party, network management systems providing an all-inclusive monitoring and control solution

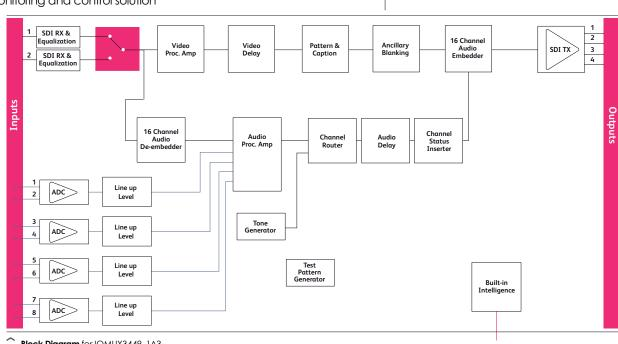
Order codes



IQMUX3449-1A3. IQMUX3449-1B3

3G/HD/SD-SDI 8 channel Analog Audio Embedder. 2 SDI outputs, 8 Balanced analog audio inputs

For more details on enclosure types please refer to datasheet IQH3B.



3G/HD/SD-SDI Embedder for 8 Analog Audio Channels

Technical Specification

Inputs and Outputs

Signal Inputs **SDI** Inputs

Up to 70m Belden 1694A @ Input 1 Cable Length

3 Gbit/s

Up to 160m Belden 1694A @ 1.5 Gbit/s

>350m Belden 1694A @

270 Mbit/s

Input 2 Cable Length Up to 60m Belden 1694A @

3 Gbit/s

Up to 100m Belden 1694A @ 1.5 Gbit/s Up to 100m Belden 1694A @ 270 Mbit/s

Audio Signal Inputs

Balanced analog audio inputs

8 channels (25 Way D-Type)

Signal Outputs

SDI Outputs x 2

Controls

Video Controls

1125(1080)/50P (A & B), Input Standard

1125(1080)/59P (A & B), 1125(1080)/29i, 1125(1080)/25i, 750(720)/59P, 750(720)/50P, 525(480)/29i,625(576)/25i

Default Video Output

Type.

Pattern, Freeze, Black Default Video Output

Standard Last Known Good,

1125(1080)/50P (A & B), 1125(1080)/59P (A & B), 1125(1080)/29i, 1125(1080)/25i, 750(720)/59P, 750(720)/50P, 525(480)/29i, 625(576)/25i

Video Select Input 1, Input 2

Audio Select Video Input 1, Video Input 2, Follow Video

Manual Freeze On/Off Field/Frame Freeze Video Delay Frames 0-9F**VANC** Data Blank VANC

SD VANC Data Line blanking (6 controls)

ProcAmp Enable On/Off

Black Level ±100 mV in steps of 0.8 mV ±180° in steps of 1° Hue Adjust ±6 dB in steps of 0.1 dB Master Video Gain Y-Gain ±6 dB in steps of 0.1 dB Cb/Cr Gain ±6 dB in steps of 0.1 dB ±8 pixels in 2 pixel steps (SD) Y/C Timina ±16 pixels in 2 pixel steps

(HD/3G)

Picture Position ±8 pixels in 2 pixel steps (SD)

±16 pixels in 2 pixel steps

(HD/3G)

Pattern On On/OffPattern Select 75% Color Bars, Black

Caption On On/Off

Edit Caption 19 characters available **Audio Controls**

Embedder Assignment Group 1 to 4 Enable On/Off

Pair 1 to 8 Source L

Dis-embed 1_1 to 8_2, Analog 1 to 8, Tone,

Silence

Pair 1 to 8 Source R Dis-embed 1_1 to 8_2, Analog 1 to 8, Tone,

Silence

Pair 1 to 8 Stereo Link channel pairs

Pair 1 to 8 Polarity L/R On/Off

Pair 1 to 8 Gain L/R +12 dB to -72 dB in 0.1 dB steps

Pair 1 to 8 Non-PCM On/Off

Processed Audio Delay Control

Up to 1.75s in 5ms steps Course Manual Delay Fine Manual Delay +/- 0.25s in 0.5ms steps

Tone

Frequency L/R 100Hz to 10kHz in 100Hz steps

Channel Ident On/Off

HANC Data Blank HANC (Removes all HANC data. Note audio removed when embedders disabled)

Audio Monitoring

Silence Detect 0 to -80dB in steps of 1dB Signal Overload Detect 0 to -80dB in steps of 1dB Warning Timer 1 to 20 seconds in steps of 1

second

Audio Setup Controls

Analog Headroom Level +12 dBU to +24dBU Note: Headroom level specified at 0 dBFS line up level

Other Controls

Restart

16 x Save, Recall, Rename **User Memories** Memory Naming User configurable naming of

memories 1 – 16

RollTrack Sources Unused, Video Delay, Input Present, Input1

Select, Input 2 Select, Input Loss, Output 525, Output 625, Output 720p, Output 1080i, Output 1080p, Output Freeze, Output Unfreeze, Output Pattern on, Output pattern off, Output Caption on, Output Caption off, Disemb (Pairs 1-8) PCM, Disemb (Pairs 1-8) Data, Disemb (Pairs 1-8)

DolbyE, Disemb (Pairs 1-8) V bit, Disemb (Pairs

1-8) Loss

Information Window Video Input Status, Audio Input

Status

Factory Default Resets all module settings to

factory specified default values and clears

memories

Default Settings Resets all module settings to

factory specified defaults but does not clear memories Software restart of the module

Module Information "Reports following module

information: Software version, Serial number,

Build number, KOS version, Firmware version,

PCB version

3G/HD/SD-SDI Embedder for 8 Analog Audio Channels

Technical Specification cont...

Specifications

Electrical 3Gbit/s SDI, SMPTE 424M

1.5Gbit/s HD-SDI, SMPTE 292M

270 Mbit/s SDI, SMPTE 259M-C /DVB-ASI

Connector / Format BNC/ 75ohm panel jack on standard IQ connector panel

Return loss >-15dB (270Mbit/s, 1.5Gbit/s)

>-10dB (3Gbit/s)

Output Jitter SD-SDI 0.2 UI (10Hz) / 0.2 UI (1KHz)

3G/HD-SDI 1.0 UI (10Hz) / 0.2 UI (100KHz)

Video Standards

1125(1080)/50p (A & B), 1125(1080)/59p (A & B)

750(720)/50p, 750(720)/59p, 1125(1080)/25i, 1125(1080)/29i 625(576)/25i, 525(480)/29i

Typical Video Delay

HD: 38us 3G-A: 19us 3G-B: 40us

SD: 70us

Embedded audio

handling

HD - 24-bit synchronous 48 kHz to SMPTE 299M

SD - 20-bit synchronous 48 kHz to SMPTE 272M-A

Embedded Audio Delay Minimum (PCM) 2 ms

Maximum (non-PCM)

SD: 67us HD: 28us 3G-A: 15us 3G-B: 25us Analog Audio Input (Balanced)

Analog Input Impedance

Distortion (THD+N) 40 k ohms
-100dB @ +24dBu 800Hz
Frequency Response 20Hz-20KHz +0.05dB

Dynamic range 114 dB typical

Power Consumption

Module Power

Consumption 9 W (A Frames)

9 PR (B Frames)

IQMUX60/61

Universal Audio Embedder

The IQMUX60/61 is a flexible 4-channel analog and AES audio embedder with advanced embedded audio handling. When used with a composite decoder such as the IQDEC02 it provides a powerful analog video and audio ingest solution. The built in audio firewall capability ensures errors or interruptions in the input signal are not passed through to the output. A dual SDI input allows the unit to take signals from either of two paths. The second input also allows split operation, with video taken from one input and embedded audio from the other.

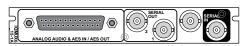
Features

- Combine external analog, AES and embedded audio source channels
- Handles 4 analog audio channels, 4 AES audio channels, or any eight embedded input channels to total eight output channels
- Handles up to 24 bit embedded audio present on the incoming SDI stream, and embeds/de-embeds to 20 bits
- Firewall for processed PCM audio to provide a continuous output
- Channel-level (Sub-frame) routing
- 4 off 4 channel assignable audio mixers
- Flexible audio delay including per pair fixed delay, common fixed delay and tracking delay
- Variable audio delay of up to 0.5s which seamlessly tracks the video delay or external RollTrack / GPI inputs
- Up to 3 frames of video delay
- Video proc. amp (gain, saturation, black level)
- RollCall control and monitoring compatible

Why should you choose this module?

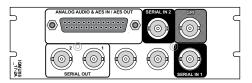
- Allows the use of mixed analog, AES and embedded audio where all must be accommodated or combinations may be required
- When used with the IQDEC02 decoder provides a complete analog AV solution for incoming lines with firewall, proc. amp, audio shuffling and delay

Order codes



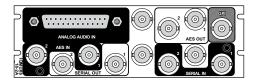
IQMUX6115-1A

Universal audio embedder. Balanced audio connection. 1 SDI input, 4 analog audio inputs, 2 AES/EBU inputs, 2 SDI outputs, 2 AES/EBU outputs.



IQMUX6117-2A

Universal audio embedder. Balanced audio connection. 2 SDI inputs, 4 analog audio inputs, 2 AES/EBU inputs, 2 SDI outputs, 2 AES/EBU outputs, 1 GPI.



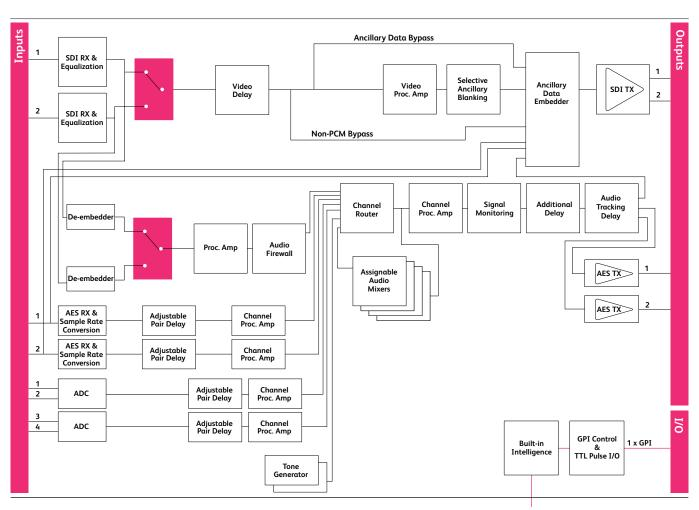
IQMUX6018-2A

Universal audio embedder. 2 SDI inputs, 4 balanced analog audio inputs, 2 unbalanced AES/EBU inputs, 2 SDI outputs, 2 unbalanced AES/EBU outputs, 1 GPI.

For more details on enclosure types please refer to Frames and Hardware Section.

IQMUX60/61

Universal Audio Embedder



Block Diagram for IQMUX6115-1A

Network Intelligence, Control & Monitoring

Technical Specification

Inputs and Outputs

Video Signal Inputs

Digital video 2 x SDI (BNC) Analog audio

4 Channels (2 Stereo Pairs) (25 Way D-Type)

Unbalanced digital

audio 2 x AES/EBU (BNC) Balanced digital audio 2 x AES/EBU (25 Way D-Type)

SMPTE 259M-C-1997, SMPTE 272M-A-1994, AES3 -Standards

1992

Signal Outputs

Digital video

Standards SMPTE 259M-C-1997, SMPTE 272M-A-1994

Unbalanced digital

audio 2 x AES/EBU, AC3, Dolby E (BNC)

Balanced digital audio 2 x AES/EBU, AC3, Dolby E (25 Way D-Type)

Control Interface

1 x Closing contact I/O interface (BNC, Double

Width only)

Card Edge and RollCall Controls

Card Edge Controls

NONE

Card Edge Indicators

SDI input loss Loss = Off, Good = Green

SDI input error Yellow = Unused input not at current operating

standard

AES input present 1 x LED per pair

CPU running / power One green LED, flashing = OK

RollCall Functions Audio Controls

SDI input 1/2/Follow Video Control Audio extraction select Set line up level +20 to -20 dBu in 1 dB steps Set headroom 4 to 24 dB in 1 dB steps

Set audio detector

High and low levels, time delay thresholds

External input audio

delay Up to 1.5s additional delay in 1 ms steps

IQMUX60/61

Universal Audio Embedder

Technical Specification cont...

Input side control proc.

-audio gain and polarity Independent Gain, Mute, Polarity control over

de-embedded and input channels. +18 dB to

-18 dB in 0.1 dB steps

Channel routing Output channels routed from AES pairs 1 and 2, analog pairs 1 and 2, test tone and silence, SDI

8 embedded channels from any group

Output side control proc.

- gain and polarity Independent Gain, Mute, and Polarity control

over embedded output channels. +18 dB to -

18 dB in 0.1 dB steps

Global delay offset Up to +1.5s in 1 ms steps, common to all

processed audio

Variable audio delav

control source

Up to 0.5s from RollTrack + GPI + video

synchronizer

Tone frequency.

amplitude and ident 2-channel tone generator. 100 Hz to 15 kHz in

100 Hz steps

Tone Setup

Frequency 100 Hz to 15 kHz in 100 Hz steps Channel ident 0.5s interruption every 2s

Video Controls

Select primary input 1/2

Black level ±100 mV in 0.8 mV steps Y/C timing ±592 ns in 148 ns steps ±592 ns in 148 ns steps Picture position

Luminance gain +6 dB Chrominance gain ±6 dB

Genlock H phase ±32 µs in 74 ns steps Genlock V phase ±262/312 lines in 1 line steps

+0 to +2 frames Video delay

Other Controls

Pass vertical data On/Off (lines selectable 7/11 to 23/21 and

320/274 to 335/283)

Preset unit Returns all settings to default

100%/75% Bars, Multiburst, Black, Animated Bars Pattern select User memories Name, clear, save and read 8 user memories

Default video output Pattern / freeze / run through

Default audio output Silence

On/Off (default and pattern output only) Caption output Caption generator Programmable up to 19 characters GPI/O set-up May be attached to any memory function/

polarity

Reporting (* also Logged)

EDH (for selected input) *Presence, *Error-Time, *Error-Seconds

No SDI *No input present

Input ancillary error ANC error, ANC error-seconds Input error Unused input not at current operating standard

Report embedded audio

data

Report audio data pairs on input and output

Audio silence, high level,

low level, overflow For processed audio channels only

RollTrack Input

Audio delay - Fixed, RollTrack + fixed Delay

RollTrack Output

Delay Current video/audio delay

Input state Selected Input: Input Present, Input Missing,

Standard 525, Standard 625

Input 1: Input Present, Input Missing, Standard

525, Standard 625

Input 2: Input Present, Input Missing, Standard

525, Standard 625

Embedded audio state Pair present External audio state Pair present

Specifications

Video internal

4.2.2 with 10 bit data paths processina Serial input return loss Better than 15 dB to 270 MHz Maximum input cable

length

>200 m (PSF1/2 or equiv. cable) 800 mV ±5%

Serial output level Output overshoot $<70 \, \text{mV}$

Output return loss Better than 15 dB to 270 MHz

Output jitter < 0.2 UI (with 10 Hz High pass filter selected on

601 monitor)

Minimum delay 6 us

6 μs - 3 Frames + 5.5 μs Delay

Analog Audio Input (Balanced)

Analog input

impedance 10 k ohms

20 Hz to 20 kHz (±0.1 dB) Frequency response

Distortion (THD+N) Better than -90 dB, 1kHz@ - 1 dBFS

Dynamic range >106 dB

Audio delay Equal to video delay + adjustable offset

Digital Audio Input (Balanced)

Connector / format 25 W D

Sample frequency 25 - 96 kHz (48 kHz for Reference)

Input cable length >150 m of AES3 cable

110 Ohms Impedance

Digital Audio Input (Unbalanced)

Connector / format BNC

Sample frequency 25 - 96 kHz (48 kHz for Reference) >500 m of RG59 cable

Input cable lenath

Impedance 75 Ohms

Output sampling 48 kHz frame locked to 48 kHz AES/EBU

Reference in AES lock mode

Digital Audio Output (Balanced)

Connector / format 25 W D

3 V p-p typical into 110 Ohms Level

Digital Audio Output (Unbalanced)

Connector / format

Level 1 V p-p typical into 75 Ohms

Power Consumption

Module power

9 W max (A Frames) - 8 PR (B Frames) consumption

3G/HD/SD-SDI De-embedder and Frame Synchronizer with AES/EBU and Analog Audio Outputs

The IQDMX33 provides 16 channel digital audio de-embedding for 3Gbps SDI, HD-SDI or SD-SDI signals. Audio outputs are available as AES or analog formats selectable from any of the 16 embedded audio channels. Audio processing features include gain, invert and channel level routing.

To allow the module to be further tailored to system requirements a series of hardware and software options is available to provide color correction for video, and advanced audio processing features such as Dolby E/D encoding or decoding, stereo to 5.1 upmixing and loudness processing using industry recognised technology from Linear Acoustic.

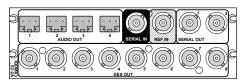
Features

- Frame synchronizer with HD Tri-sync / SD Bi-Level Reference Input, input loss detection, ancillary data blanking and video delay up to 21 frames at 1080, 44 frames at 720 and 122 frames at 625
- De-embed analog and AES audio from 3G/HD/SD-SDI video streams with channel-level control
- · Video proc. features include: gain, offset and hue
- Processing for 16 channels of embedded audio present on the incoming SDI stream with no disturbance during video synchronizer frame wraps or drops
- Audio proc. features including: channel routing, gain, invert, fixed and tracking delays, mixing and eight internal tone generators
- Dolby E support Optional Dolby E/D decoding or encoding with both RS485 and SMPTE2020 metadata support, plus detection of PCM/non-PCM audio to SMPTE 337/338M, pair routing and Dolby E header alignment
- Advanced audio processing options from Linear Acoustic for stereo upmixing to 5.1 surround sound and loudness level measurement and control
- In-built test pattern generator and 2 x 16 character caption generator
- 16 x user memories and 2 GPI/O ports
- RollCall control and monitoring compatible with standard logging and reporting features
- RollTrack triggers available for detected module states including: PCM/non-PCM audio, input loss/freeze and reference loss

Why should you choose this module?

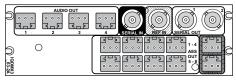
- Frame synchronization and flexible de-embedding provides the ideal solution for incoming lines applications where video and audio are required to be separate through the plant
- Comprehensive audio processing functions allow complete control over external and embedded audio signals for applications where audio manipulation is essential
- Full RollCall and SNMP compatibility allows easy integration with SAM or third party network management systems providing an all-inclusive monitoring and control solution

Order codes



IQDMX3352-2A3, IQDMX3352-2B3

3G/HD/SD-SDI 16 channel AES and analog audio de-embedder with synchronizer . 1 SDI input, reference input, 8 unbalanced AES outputs, 4 analog audio outputs, 2 SDI outputs



IQDMX3363-2A3, IQDMX3363-2B3

3G/HD/SD-SDI 16 channel AES and analog audio de-embedder with synchronizer. 1 SDI input, reference input, 8 balanced AES outputs, 4 analog audio outputs, 2 SDI outputs

Hardware and Software Options

IQOPTA-DBD Hardware option to add a single Dolby E/D decoder

IQOPTA-DBE-D Hardware option to add a single Dolby D encoder

IQOPTA-DBE-E Hardware option to add a single Dolby E encoder

IQOPTA-LOUD51 Software option to add Linear Accoustic AeroMax 5.1 loudness processing

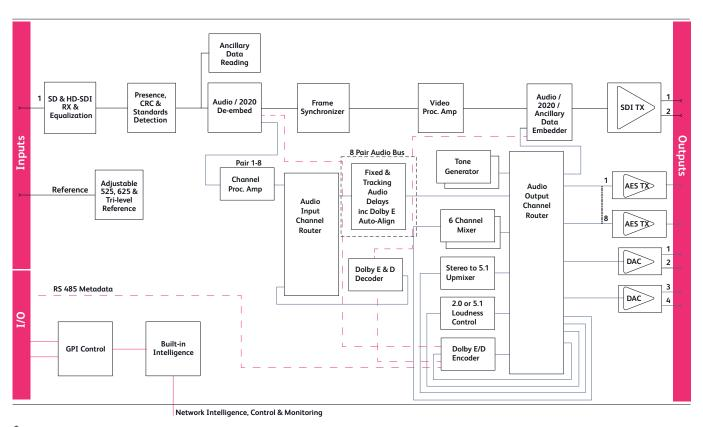
IQOPTA-LOUDA2 Software option to add first channel of Linear Accoustic AeroMax 2.0 loudness processing

IQOPTA-LOUDB2 Software option to add second channel of Linear Accoustic AeroMax 2.0 loudness processing

IQOPTA-UPMIX Software option to add Linear Acoustic UPMAX stereo to 5.1 upmixing

For more details on enclosure types please refer to Frames & Hardware section.

3G/HD/SD-SDI De-embedder and Frame Synchronizer with AES/EBU and Analog Audio Outputs



Block Diagram for IQDMX3363-2A3

Technical Specification

Inputs & Outputs

Video Signal Inputs

SDI Input 1

Input Cable Length Up to 80m Belden 1694A @ 3 Gbit/s

Up to 180m Belden 1694A @ 1.5 Gbit/s >350m Belden 1694A @ 270 Mbit/s

Analog Reference 1 x Analog Reference input

Black (HD tri-level and SD bi-level) and Black

Burst (SD bi-level) SD bi-level – RS170A

HD Tri-level – SMPTE 240M, 274M and 296M

Video Signal Outputs

SDI Outputs x 2 Audio Signal Outputs AES/EBU, AC3, Dolby E Audio

8 Unbalanced (BNC), or

8 Balanced (Screw terminal connectors (ST))

Balanced analog audio Outputs

4 channels (Screw terminal connectors (ST))

Controls

Genlock & Video Delay

Genlock Mode Free-run, Lock to Reference, Lock to input

 $\begin{array}{ll} \mbox{Genlock H-Phase} & \pm 1 \ \mbox{H in pixel clock steps} \\ \mbox{Genlock V-Phase} & \pm 1 \ \mbox{F in 1 line steps} \end{array}$

Video H-Delay 0 – 1 Line in pixel clock steps Video Delay Frames 0 – 26 frames @ 1080 59p

0 – 21 frames @ 1080 50p 0 – 26 frames @ 1080 29i 0 – 21 frames @ 1080 25i 0 – 54 frames @ 720 59p 0 – 44 frames @ 720 50p 0 – 147 frames @ 525 29i

0 – 147 frames @ 525 291 0 – 122 frames @ 625 25i

Dolby E auto line select Std, user select Dolby E auto align On/Off

Video Controls

Caption Adjust

Default Video Output Type

Pattern, Freeze, Black
Pattern Select 100% Color Bars, 75% Color Bars, SMPTE Bars,

Tartan Bars, Black, Pluge, Ramp, H Sweep, Pulse

& Bar, Multi-burst

X-Y Size & Position

Output Mode Input, Black, Freeze, Pattern Black Level ±200 mV in steps of 1 mV Hue Adjust ±180° in steps of 1° Master Video Gain +6 to -120 dB +6 to -120 dB Y-Gain +6 to -120 dB Cb/Cr Gain Caption Enable On/Off Edit Caption 16 characters

3G/HD/SD-SDI De-embedder and Frame Synchronizer with **AES/EBU and Analog Audio Outputs**

Technical Specification cont...

Audio Controls Audio In - Embedded

Audio In-Disembed Pairs 1-8 Channel 1 - 16 Mute On/Off Channel 1 – 16 Polarity Inv On/Off

Channel 1 - 16 Gain +12 dB to -80 dB in 0.1 dB steps

Pair 1 - 8 Stereo Link channel pairs

Audio Out - Embedded

Group 1 -4 Enable On/Off Audio Out-embed Pairs 1-8 Channel 1 - 16 Mute On/Off

Channel 1 - 16 Gain +12 dB to -80 dB in 0.1 dB steps

Pair 1 – 8 Stereo Link channel pairs

Audio Out - Analog

Channel 1 - 4 Mute On/Off

Channel 1 - 4 Gain +12 dB to -80 dB in 0.1 dB steps

Analog 1 – 2 Stereo Link Channel Pairs

Audio Routing

Input routing Bus 1-8 Disembed 1-8, Dolby Decoder 1-5*

Output routing embed 1-8

Bus 1-8, Mixers 1-4, Downmixer 1-2, silence, Tones 1-8, Upmix*/Loudness*, Dolby Encoder

Output routing AES 1-8 Bus 1-8, Mixers 1-4, Downmixer 1-2, silence,

Tones 1-8, Upmix*/Loudness*, Dolby Encoder

Output routing Analog 1-2

Bus 1-8, Mixers 1-4, Downmixer 1-2, silence, Tones 1-8, Upmix*/Loudness*, Dolby Encoder

* indicates optional feature

Audio Setup Controls - Bus 1-8

Delay Add-In Bulk, RollTrack, current video

Bulk Manual Delay -520ms to +2s in 0.17ms steps

Coarse Manual Pair Delay

±1.995s in 1ms steps

Fine Manual Delay ±5ms in 0.02ms steps

Fast or smooth delay limit

5ms to 80ms

-2dBFS to -128dBFS in steps of 1dB Silence Detect Signal Overload Detect -1dBFS to -127dBFS in steps of 1dB 1 to 20 seconds in steps of 1 second Warning Timer Tone Frequency 1-8 100Hz to 16kHz in 100Hz steps

Analog output Headroom

4dB to 24dB in 1dB steps

Analog output Line Up Level

-20dBU to 20dBU in 1dB steps (with 4dB

Headroom setting)

Audio Mixers

Mixer Select 1-4. Downmix 1 -2 Bus 1-8, Silence, Tones 1-8 Source select Source Gain 12dB to -80dB in 0.1dB steps

Mixer 1-4 invert On/Off Mixer 1-4, Downmix 1-2 Mute On/Off

Downmix Configuration LoRo, 4 level selections

Other Controls

GPI input High/Low Select

Input 1-2, Black, Freeze, Pattern, User Memories

1-16,

GPI Level Invert High/Low

Current input OK, Input 1-2 OK, Input 1-2 **GPI Output Source**

Selected, Black, Freeze, Pattern, No User Memories Selected, User Memories 1-16

RS-485 Port Output Dolby decoder, Output SMPTE 2020

Disembed, Input

SMPTE 2020 embedder Dolby decoder, RS-485 Port, SMPTE 2020

Disembed

Save/Recall/Rename User Memories

Memory Naming User configurable naming of Memories 1 – 16 Information Window Video Input Status, Audio Input Status, EDH/CRC

& ANC Status

EDH/CRC Reset Resets all EDH/CRC counts RollTrack Index Allows up to 70 destinations

RollTrack Sources Unused, Video Delay, Audio Delay, Input

Present (1-2), Input Loss (1-2), Output Std, Input selected (1-2), Output Black, Freeze or Pattern on, Output Black, Freeze or Pattern off, Output Caption on, Output Caption off, Embedded Audio (Pairs 1-8) PCM, Embedded Audio (Pairs 1-8) Non-PCM, Embedded Audio (Pairs 1-8) Loss, AES Audio (Pairs 1-8) PCM, Data, Dolby E, Loss, Reference OK & Loss, Dolby Decoder Input Type, Encoder active/pass-through, Dolby

Metadata valid/missing

Factory Default Resets all module settings to factory specified

default values and clears memories

Default Settinas Resets all module settings to factory specified

defaults but does not clear user memories

Software reset of module Restart

Module Information Reports: Product Name

Input Names

Software version, Serial number, Build number, KOS version, PCB version, Licensed Options

19 Character editable name

3G/HD/SD-SDI De-embedder and Frame Synchronizer with AES/EBU and Analog Audio Outputs

Technical Specification cont...

Specifications

Electrical 3Gbit/s SDI, SMPTE 424M 1.5Gbit/s HD-SDI, SMPTE

292M 270 Mbit/s SDI, SMPTE 259M-C / DVB-ASI

Connector / Format BNC/75ohm panel jack on standard IQ

connector panel

Return loss >-15dB (270Mbit/s, 1.5Gbit/s) >-10dB (3Gbit/s)
Output Jitter SD-SDI 0.2 UI (10Hz) / 0.2 UI (1KHz), 3G/HD-SDI 1.0

UI (10Hz) / 0.2 UI (100KHz)

Reference Source External – HD Tri-Level / SD Bi-level / Input Video

syncs

Electrical Black (HD tri-level and SD bi-level) and Black

Burst (SD bi-level)

SD bi-level – RS170A

HD Tr-level – SMPTE 240M, 274M and 296M Connector / Format BNC/75 ohm panel jack on standard IQ

connector panel

Analog Reference Return Loss

SD bi-level > 40 dB to 5.5 MHz, HD tri-level > 35

dB to 30 MHz

Video Standards 1125(1080)/50p, 1125(1080)/59p, 750(720)/50p,

750(720)/59p, 1125(1080)/25i, 1125(1080)/25p, 1125(1080)/25psf, 1125(1080)/29i, 625(576)/25i,

525(480)/29i

Embedded audio handling

HD - 24-bit synchronous 48 kHz to SMPTE 299M, SD - 20-bit synchronous 48 kHz to SMPTE 272M-A Digital Audio Output (Unbalanced)

Connector/Format BNC

Level 1 V p-p typical into 75 Ohms

Standard AES3-1992, SMPTE 272M A-1994, SMPTE 299M

Digital Audio Output (Balanced)

Connector/Format 25 W D

Level 3 V p-p typical into 110 Ohms Standard AES3, SMPTE 272M-A-1994,

SMPTE 299M

Analog Audio Outputs

Output Level Adjustable +12 dBu to +24 dBu

Output Impedance ~25 Ohms

THD+N -97 dB at 18 dBu, typical at 1 kHz

Conversion 32-bit sampling @ 48kHz – 107 dB dynamic

range typical

Power Consumption

Module Power Consumption

22.5 W Max (A Frames) 21 PR (B Frames)

Note: Dolby option adds 2.5W (PR)

3G/HD/SD-SDI De-embedder for 8 AES/EBU Audio Streams

The IQDMX30 provides 16 channel digital audio de-embedding for 3Gbps SDI, HD-SDI 1.5 Gbit/s or SD-SDI 270 Mbit/s signals. Audio processing features include gain, invert and channel level routing, whilst a video proc. amp is also included in the feature set.

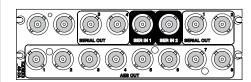
Features

- 16 channel 3G/HD/SD-SDI de-embedder with 8 balanced or unbalanced AES outputs
- Handles up to 16 channels of embedded audio present on the incoming SDI stream
- Standards supported:
 - 3G-SDI to SMPTE 424M/425M level A & B compatible
 - HD-SDI to SMPTE292M/274M/296M SD-SDI to SMPTE259M-C
- Channel level (Sub-frame) routing
- Audio proc-amp features including independent gain, invert, mute controls and adjustable delay for selected audio channels
- Any group of embedded audio may be passed unchanged, processed or blanked
- Embedded Dolby E support pair routing, delay and Dolby E header alianment
- Handles Dolby E and PCM audio present in the same group with detection and reporting
- Able to pass all ancillary data without corruption inc. VANC metadata
- Independent HANC and VANC blanking control
- Input loss detection default output of black/pattern/freeze
- Up to 9 frames of video delay and 2 seconds of audio delay
- · Video controls including video gain and offset
- In-built test pattern generator and audio tone generator
- 16 x user memories, save/recall/rename
- RollCall control and monitoring compatible

Why should you choose this module?

- Ideal as a general de-embedder for AES audio applications
- Video delay feature allows this module to be used where a Dolby E decoder, for example, is to be placed downstream of the AES outputs
- Full RollCall and SNMP compatibility allows easy integration with SAM, or third party, network management systems providing an all-inclusive monitoring and control solution

Order codes



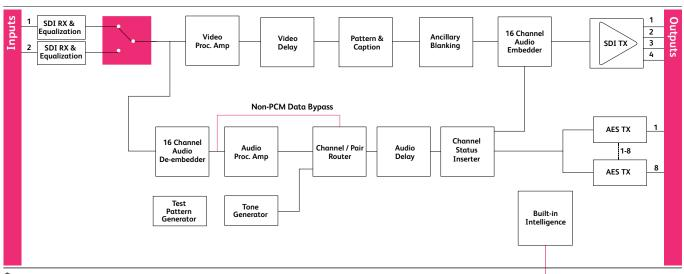
IQDMX3048-2A3, IQDMX3048-2B3
3G/HD/SD-SDI 16 channel AES De-embedder.
4 SDI outputs, 8 Unbalanced AES outputs



IQDMX3049-1A3, IQDMX3049-1B3
3G/HD/SD-SDI 16 channel AES De-embedder.
2 SDI outputs, 8 Balanced AES outputs

For more details on enclosure types please refer to Frames and Hardware section.

3G/HD/SD-SDI De-embedder for 8 AES/EBU Audio Streams



Block Diagram for IQDMX3048-2A3

Network Intelligence, Control & Monitoring

Technical Specification

In	put	le i	an	A.	റ	10	n	м	e
	PU		u	u	$\mathbf{-}$	91	יש	91	

Signal Inputs

SDI Inputs

Input 1 Cable Length Up to 70m Belden 1694A @

3 Gbit/s

Up to 160m Belden 1694A @ 1.5 Gbit/s

>350m Belden 1694A @

270 Mbit/s

Input 2 Cable Length Up to 60m Belden 1694A @

3 Gbit/s

Up to 100m Belden 1694A @ 1.5 Gbit/s

Up to 100m Belden 1694A @ 270 Mbit/s

Signal Outputs

SDI Outputs x 2 (4)

Unbalanced digital

audio 8 x AES/EBU, AC3, Dolby E

(BNC)

Balanced digital audio 8 x AES/EBU, AC3, Dolby E

(25 Way D-Type)

Controls

Indicators

Power OK (Green) **CPU** running OK (Green flashing) FPGA running OK (Green flashing) OK (Green)

Status Warning (Yellow) Error (Red)

OK (Green) Input 1 OK (Green) Input 2

Controls **Video Controls**

1125(1080)/50P (A & B), Input Standard

1125(1080)/59P (A & B), 1125(1080)/29i, 1125(1080)/25i, 750(720)/59P, 750(720)/50P, 525(480)/29i,625(576)/25i

Default Video Output

Default Video Output

Type.

Standard

Input Select Manual Freeze

Freeze

Video Delay Frames **VANC** Data

SD VANC Data

ProcAmp Enable

Black Level Hue Adjust Master Video Gain Y-Gain Cb/Cr Gain

Y/C Timing

Picture Position

Pattern On

Pattern Select Caption On

Edit Caption

Pattern, Freeze, Black

Last Known Good, 1125(1080)/50P (A & B), 1125(1080)/59P (A & B), 1125(1080)/29i, 1125(1080)/25i,

750(720)/59P, 750(720)/50P, 525(480)/29i, 625(576)/25i

Input 1, Input 2 On/Off Field/Frame 0-9F

Blank VANC Line blanking (6 controls)

On/Off

±100 mV in steps of 0.8 mV ±180° in steps of 1° ±6 dB in steps of 0.1 dB ±6 dB in steps of 0.1 dB ±6 dB in steps of 0.1 dB ±8 pixels in 2 pixel steps (SD) ±16 pixels in 2 pixel steps (HD/3G)

±8 pixels in 2 pixel steps (SD)

±16 pixels in 2 pixel steps (HD/3G) . On/Off

75% Color Bars, Black

On/Off

19 characters available

3G/HD/SD-SDI De-embedder for 8 AES/EBU Audio Streams

Technical Specification cont...

Audio Controls

Embedder Assignment

Group 1 to 4 Enable On/Off Pair 1 to 8 Source L / Non-PCM

Dis-embed 1_1 to 8_2, Tone,

Silence

Pair 1 to 8 Source R Dis-embed 1_1 to 8_2, Tone,

Silence

Pair 1 to 8 Stereo Link channel pairs

Pair 1 to 8 Polarity L/R On/Off

Pair 1 to 8 Gain L/R +12 dB to -72 dB in 0.1 dB steps

Pair 1 to 8 Non-PCM On/Off

AES Assignment

AES 1 to 8 Source L / Non-PCM

Dis-embed 1 1 to 8 2, Tone,

Silence

AES 1 to 8 Source R Dis-embed 1_1 to 8_2, Tone,

Silence

AES 1 to 8 Stereo Link channel pairs

AES 1 to 8 Polarity L/R On/Off

AES 1 to 8 Gain L/R +12 dB to -72 dB in 0.1 dB steps

AES 1 to 8 Non-PCM On/Off

Processed Audio Delay Control

Course Manual Delay Up to 1.75s in 5ms steps Fine Manual Delay +/- 0.25s in 0.5ms steps

Dolby-E Dolby-E Auto

Alignment On/Off

Tone

Frequency L/R 100Hz to 10kHz in 100Hz steps

Channel Ident On/Off

HANC Data Blank HANC (Removes all HANC data. Note

audio removed when embedders disabled)

Audio Monitoring

Silence Detect 0 to -80dB in steps of 1dB
Signal Overload Detect 0 to -80dB in steps of 1dB
Warning Timer 0 to -80dB in steps of 1dB
1 to 20 seconds in steps of 1

second

Other Controls

User Memories 16 x Save, Recall, Rename Memory Naming User configurable naming of

memories 1 - 16

RollTrack Sources Unused, Video Delay, Input Present, Input 1 Select, Input 2 Select, Input 1 oss, Output 525

Output 625, Output 720p, Output 1080i, Output 1080p, Output Freeze, Output Unfreeze, Output Pattern on, Output pattern off, Output Caption on, Output Caption off, Disemb (Pairs 1-8) PCM, Disemb (Pairs 1-8) Data, Disemb (Pairs 1-8) DolbyE, Disemb (Pairs 1-8) V bit, Disemb (Pairs

1-8) Loss

Information Window

Factory Default

Video Input Status, Audio Input Status

Resets all module settings to

factory specified default values and clears

memories

Default Settings Resets all module settings to

factory specified defaults but does not clear

memories

Restart Software restart of the module

Module Information "Reports following module

information: Software version, Serial number, Build number, KOS version, Firmware version,

PCB version

Specifications

Electrical 3Gbit/s SDI, SMPTE 424M

1.5Gbit/s HD-SDI, SMPTE 292M

270 Mbit/s SDI, SMPTE 259M-C /DVB-ASI

Connector / Format BNC/75ohm panel jack on

standard | Qconnector panel Return | loss >-15dB (270Mbit/s, 1.5Gbit/s)

>-10dB (3Gbit/s)

Output Jitter SD-SDI 0.2 UI (10Hz) / 0.2 UI (1KHz)

3G/HD-SDI 1.0 UI (10Hz) / 0.2 UI (100KHz)

Video Standards

1125(1080)/50p (A & B), 1125(1080)/59p (A & B)

750(720)/50p, 750(720)/59p, 1125(1080)/25i, 1125(1080)/29i 625(576)/25i, 525(480)/29i

Typical Video Delay SD: 70us

HD: 38us 3G-A: 19us 3G-B: 40us

Embedded audio

handling. HD - 24-bit synchronous

48 kHz to SMPTE 299M SD - 20-bit synchronous 48 kHz to SMPTE 272M-A

Embedded Audio

Delay Minimum (PCM) 2 ms

Maximum (non-PCM)

SD: 67us HD: 28us 3G-A: 15us 3G-B: 25us

Digital Audio Output (Balanced)

Connector/Format 25 W D

Level 3 V p-p typical into 110 Ohms Standard AES3, SMPTE 272M-A-1994,

SMPTE 299M

Digital Audio Output (Unbalanced)

Connector/Format BNC

Level 1 V p-p typical into 75 Ohms

Standard AES3id, SMPTE 272M-A-1994, SMPTE 299M

Power Consumption

Module Power

Consumption 9.5W Max (A Frames)

8.5 PR (B Frames)

3G/HD/SD-SDI De-embedder for 4 AES/EBU Audio Streams

The IQDMX31 provides 8 channel digital audio de-embedding for 3Gbps SDI, HD-SDI 1.5 Gbit/s or SD-SDI 270 Mbit/s signals. Audio processing features include gain, invert, delay and channel level routing, whilst a video proc. amp is also included in the feature set.

Features

- 8 channel 3G/HD/SD-SDI de-embedder with 4 balanced or unbalanced AES outputs
- Handles up to 16 channels of embedded audio present on the incoming SDI stream
- Standards supported:
 - 3G-SDI to SMPTE 424M/425M level A & B compatible
 - HD-SDI to SMPTE292M/274M/296M
 - SD-SDI to SMPTE259M-C
- Channel level (Sub-frame) routing
- Audio proc-amp features including independent gain, invert, mute controls and adjustable delay for selected audio channels
- Any group of embedded audio may be passed unchanged, processed or blanked
- Embedded Dolby E support pair routing, delay and Dolby E header alignment
- Handles Dolby E and PCM audio present in the same group with detection and reporting
- Able to pass all ancillary data without corruption inc. VANC metadata
- Independent HANC and VANC blanking control
- Input loss detection default output of black/pattern/freeze
- Up to 9 frames of video delay and 2 seconds of audio delay
- Video controls including video gain and offset
- In-built test pattern generator and audio tone generator
- 2 SDI inputs and 2 active HD/SD-SDI outputs
- 16 x user memories, save/recall/rename
- RollCall control and monitoring compatible

Why should you choose this module?

- Ideal as a general de-embedder for AES audio applications
- Video delay feature allows this module to be used where a Dolby E decoder, for example, is to be placed downstream of the AES outputs
- Full RollCall and SNMP compatibility allows easy integration with SAM, or third party, network management systems providing an all-inclusive monitoring and control solution
- Available as an SD/HD version with simple software upgrade path to 3G, providing a cost effective future proof solution

Order codes



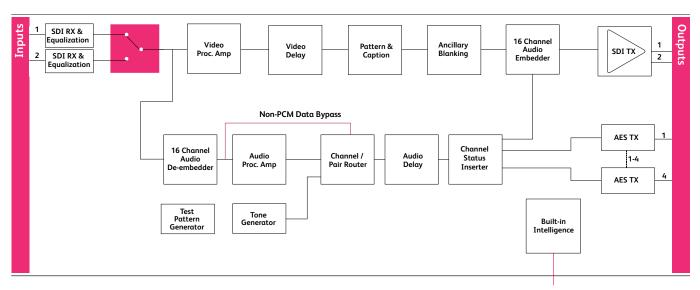
IQDMX3147-1A3, IQDMX3147-1B3
3G/HD/SD-SDI 8 channel AES De-embedder.
2 outputs, 4 Unbalanced AES outputs.



IQDMX3149-1A3, IQDMX3149-1B3
3G/HD/SD-SDI 8 channel AES De-embedder.
2 outputs, 4 Balanced AES outputs.

For more details on enclosure types please refer to Frames and Hardware section.

3G/HD/SD-SDI De-embedder for 4 AES/EBU Audio Streams



Block Diagram for IQDMX3149-1A3

Network Intelligence, Control & Monitoring

Technical Specification

1		- 0	A		
ını	DUΊ	5 &	Out	(DU	rs

Signal Inputs

SDI Inputs

Input 1 Cable Length

1.5 Gbit/s

>350m Belden 1694A @ 270 Mbit/s

3 Gbit/s

1.5 Gbit/s

270 Mbit/s

Way D-Type)

x 2

3 Gbit/s

Up to 70m Belden 1694A @

Up to 160m Belden 1694A @

Up to 60m Belden 1694A @

Up to 100m Belden 1694A @

Up to 100m Belden 1694A @

4 x AES/EBU, AC3, Dolby E

Input 2 Cable Length

Signal Outputs

SDI Outputs

Unbalanced digital

audio

(BNC) 4 x AES/EBU, AC3, Dolby E (25

Balanced digital audio

Controls

Indicators

Power OK (Green) **CPU** running OK (Green flashing)

OK (Green flashing) FPGA running Status OK (Green) Warning (Yellow)

Error (Red) Input 1 OK (Green) Input 2 OK (Green) Controls Video Controls

Input Standard

1125(1080)/50P (A & B), 1125(1080)/59P (A & B), 1125(1080)/29i, 1125(1080)/25i, 750(720)/59P, 750(720)/50P, 525(480)/29i,625(576)/25i

Default Video Output

Туре.

Default Video Output

Standard

Last Known Good, 1125(1080)/50P (A & B), 1125(1080)/59P (A & B), 1125(1080)/29i, 1125(1080)/25i,

Pattern, Freeze, Black

750(720)/59P, 750(720)/50P, 525(480)/29i, 625(576)/25i

Input 1, Input 2 Input Select On/Off Manual Freeze Freeze Field/Frame Video Delay Frames 0-9F Blank VANC **VANC** Data

SD VANC Data Line blanking (6 controls)

On/Off ProcAmp Enable

Black Level ±100 mV in steps of 0.8 mV Hue Adjust ±180° in steps of 1° Master Video Gain ±6 dB in steps of 0.1 dB ±6 dB in steps of 0.1 dB Y-Gain Cb/Cr Gain ±6 dB in steps of 0.1 dB Y/C Timing ±8 pixels in 2 pixel steps (SD) ±16 pixels in 2 pixel steps

(HD/3G)

Picture Position ±8 pixels in 2 pixel steps (SD)

±16 pixels in 2 pixel steps

(HD/3G) . On/Off

Pattern Select 75% Color Bars, Black

Caption On On/Off

Pattern On

Edit Caption 19 characters available

3G/HD/SD-SDI De-embedder for 4 AES/EBU Audio Streams

Technical Specification cont...

On/Off

Dis-embed 1_1 to 8_2, Tone,

Audio Controls Embedder Assignment

Group 1 to 4 Enable

Pair 1 to 8 Source L/

Non-PCM

Silence

Dis-embed 1_1 to 8_2, Tone, Pair 1 to 8 Source R Silence

Pair 1 to 8 Stereo

Link channel pairs Pair 1 to 8 Polarity L/R On/Off

Pair 1 to 8 Gain L/R

+12 dB to -72 dB in 0.1 dB steps

Pair 1 to 8 Non-PCM On/Off

AES Assignment AES 1 to 4 Source L /

Non-PCM

Dis-embed 1 1 to 8 2, Tone,

Silence

AES 1 to 4 Source R Dis-embed 1_1 to 8_2, Tone, Silence

AES 1 to 4 Stereo Link channel pairs

AES 1 to 4 Polarity L/R

On/Off AES 1 to 4 Gain L/R +12 dB to -72 dB in 0.1 dB steps

AES 1 to 4 Non-PCM On/Off Processed Audio Delay Control

Course Manual Delay Up to 1.75s in 5ms steps Fine Manual Delay +/- 0.25s in 0.5ms steps

Tone

Frequency L/R 100Hz to 10kHz in 100Hz steps

Channel Ident

HANC Data Blank HANC (Removes all HANC data. Note

audio removed when embedders disabled)

Dolby-E

Dolby-E Auto

Alignment On/Off

Audio Monitoring

Silence Detect 0 to -80dB in steps of 1dB Signal Overload Detect 0 to -80dB in steps of 1dB Warning Timer 1 to 20 seconds in steps of 1

second

Other Controls

User Memories 16 x Save, Recall, Rename User configurable naming of Memory Naming

memories 1 - 16

RollTrack Sources Unused, Video Delay, Input Present, Input1

Select, Input 2 Select, Input Loss, Output 525, Output 625, Output 720p, Output 1080i, Output 1080p, Output Freeze, Output Unfreeze, Output Pattern on, Output pattern off, Output Caption on, Output Caption off, Disemb (Pairs 1-8) PCM, Disemb (Pairs 1-8) Data, Disemb (Pairs 1-8) DolbyE, Disemb (Pairs 1-8) V bit, Disemb (Pairs

1-8) Loss

Information Window Video Input Status, Audio Input

Factory Default Resets all module settings to

factory specified default values and clears

memories

Default Settings Resets all module settings to

factory specified defaults but does not clear

memories

Restart Software restart of the module

Module Information "Reports following module

information: Software version, Serial number, Build number, KOS version, Firmware version,

PCB version

Specifications

Electrical 3Gbit/s SDI, SMPTE 424M

1.5Gbit/s HD-SDI, SMPTE 292M 270 Mbit/s SDI, SMPTE 259M-C /

DVB-ASI

Connector / Format BNC/75ohm panel jack on

standard IQ connector panel >-15dB (270Mbit/s, 1.5Gbit/s)

>-10dB (3Gbit/s)

Output Jitter SD-SDI 0.2 UI (10Hz) / 0.2 UI (1KHz)

3G/HD-SDI 1.0 UI (10Hz) / 0.2 UI (100KHz)

Video Standards

Return loss

1125(1080)/50p (A & B), 1125(1080)/59p (A & B)

750(720)/50p, 750(720)/59p, 1125(1080)/25i, 1125(1080)/29i 625(576)/25i, 525(480)/29i

SD: 70us Typical Video Delay

HD: 38us 3G-A: 19us 3G-B: 40us

Embedded audio

handling.

HD - 24-bit synchronous

48 kHz to SMPTE 299M

SD - 20-bit synchronous 48 kHz to SMPTE 272M-A

Embedded Audio

Delay

Minimum (PCM) 2 ms Maximum (non-PCM)

SD: 67us HD: 28us

3G-A: 15us 3G-B: 25us

Digital Audio Output (Balanced)

Connector/Format

Level 3 V p-p typical into 110 Ohms AES3, SMPTE 272M-A-1994, Standard

SMPTE 299M

Digital Audio Output (Unbalanced) Connector/Format BNC.

1 V p-p typical into 75 Ohms Level

Standard AES3id, SMPTE 272M-A-1994, SMPTE 299M

Power Consumption

Module Power

9.5W Max (A Frames) Consumption

8.5 PR (B Frames)

Dual 3G/HD/SD-SDI De-embedder for 4 AES/EBU Audio Streams

The IQDMX32 is a dual 8 channel digital audio de-embedder for 3Gbps SDI, HD-SDI 1.5 Gbit/s or SDSDI 270 Mbit/s signals. Audio processing features include gain, invert, delay and channel level routing, whilst a video proc. amp is also included in the feature set.

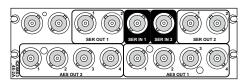
Features

- Dual 8 channel 3G/HD/SD-SDI de-embedder with 4 balanced or unbalanced AES outputs per channel
- Handles up to 16 channels of embedded audio present on each SDI input
- Standards supported:
 - 3G-SDI to SMPTE 424M/425M level A & B compatible
 - HD-SDI to SMPTE292M/274M/296M
 - SD-SDI to SMPTE259M-C
- Channel level (Sub-frame) routing
- Audio proc-amp features including independent gain, invert and mute control
- Adjustable delay for selected audio channels
- Any group of embedded audio may be passed unchanged, processed or blanked
- Embedded Dolby E support pair routing and delay
- PCM and non-PCM detection and reporting
- Handles Dolby E and PCM audio present in the same group
- Able to pass all ancillary data without corruption inc. VANC metadata
- Independent HANC and VANC blanking control
- Input loss detection default output of black/pattern/freeze
- Up to 3 frames of video delay and 2 seconds of audio delay per channel
- · Video controls including video gain and offset
- In-built test pattern and tone generators for each channel
- Up to 2 active HD/SD-SDI outputs per channel
- 16 x user memories per channel, save/recall/rename
- RollCall control and monitoring compatible

Why should you choose this module?

- Compact multi-channel de-embedder for AES audio applications where space is at a premium, in OB environments for example
- Video delay feature allows this module to be used where a Dolby E decoder, for example, is to be placed downstream of the AES outputs
- Full RollCall and SNMP compatibility allows easy integration with SAM, or third party, network management systems providing an all-inclusive monitoring and control solution

Order codes



IQDMX3248-2A3, IQDMX3248-2B3

3G/HD/SD-SDI Dual 8 channel AES De-embedder. 2 outputs per input, 4 Unbalanced AES outputs per input.

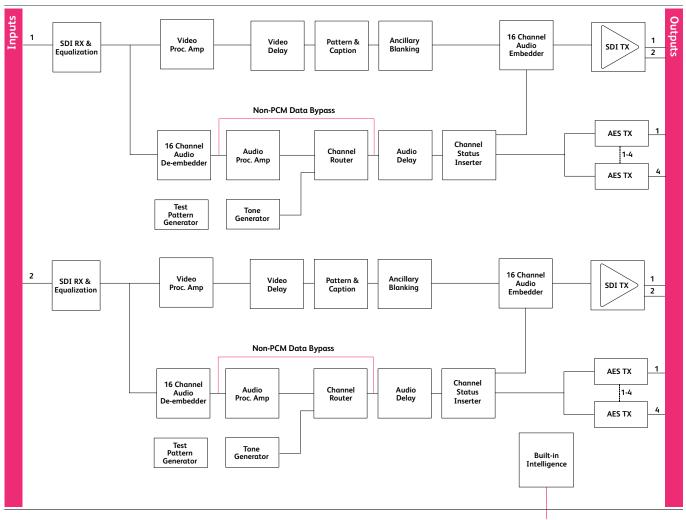


IQDMX3249-1A3, IQDMX3249-1B3

3G/HD/SD-SDI Dual 8 channel AES De-embedder. 1 output per input, 4 Balanced AES outputs per input.

For more details on enclosure types please refer to Frames and Hardware section.

Dual 3G/HD/SD-SDI De-embedder for 4 AES/EBU Audio Streams



Block Diagram for IQDMX3248-2A3

Network Intelligence, Control & Monitoring

Technical Specification

Inputs & Outputs

Signal Inputs

SDI Inputs 1 per Channel

Input 1 Cable Length Up to 70m Belden 1694A @

3 Gbit/s

Up to 160m Belden 1694A @ 1.5 Gbit/s

>350m Belden 1694A @ 270 Mbit/s

Up to 60m Belden 1694A @ Input 2 Cable Length

3 Gbit/s

Up to 100m Belden 1694A @ 1.5 Gbit/s . Up to 200m Belden 1694A @ 270 Mbit/s

Signal Outputs

SDI Outputs

Unbalanced digital

audio

4 x AES/EBU, AC3, Dolby E

(BNC)

Balanced digital audio 4 x AES/EBU, AC3, Dolby E (25

Way D-Type)

x2perChannel

Controls

Input 1

Input 2

Indicators

OK (Green) Power OK (Green flashing) **CPU** running OK (Yellow flashing) FPGA running

Status OK (Green) Warning (Yellow)

Error (Red) OK (Green) OK (Green)

Controls Video Controls

1125(1080)/50P (A & B), Input Standard

1125(1080)/59P (A & B), 1125(1080)/29i, 1125(1080)/25i, 750(720)/59P, 750(720)/50P, 525(480)/29i,625(576)/25i

Dual 3G/HD/SD-SDI De-embedder for 4 AES/EBU Audio Streams

Technical Specification cont...

Default Video Output

Type.

Pattern, Freeze, Black

Default Video Output

Standard Last Known Good,

Type

Default Video Output Default Video Output

Standard

1125(1080)/50P (A & B), 1125(1080)/59P (A & B), 1125(1080)/29i, 1125(1080)/25i, 750(720)/59P, 750(720)/50P, 525(480)/29i, 625(576)/25i

Pattern, Freeze, Black

Last Known Good,

On/Off Manual Freeze Freeze Field/Frame Video Delay Frames 0 - 3FVANC Data Blank VANC

SD VANC Data Line blanking (6 controls)

ProcAmp Enable

±100 mV in steps of 0.8 mV Black Level ±180° in steps of 1° **Hue Adjust** Master Video Gain ±6 dB in steps of 0.1 dB Y-Gain ±6 dB in steps of 0.1 dB Cb/Cr Gain ±6 dB in steps of 0.1 dB Y/C Timing ±8 pixels in 2 pixel steps (SD) ±16 pixels in 2 pixel steps

(HD/3G)

Picture Position ±8 pixels in 2 pixel steps (SD)

±16 pixels in 2 pixel steps

(HD/3G) On/Off

Pattern On

Pattern Select 75% Color Bars, Black

Caption On On/Off

Edit Caption 19 characters available

Audio Controls Embedder Assignment

Group 1 to 4 Enable On/Off

Pair 1 to 8 Source L / Non-PCM

Dis-embed 1_1 to 8_2, Tone, Silence

Pair 1 to 8 Source R Dis-embed 1_1 to 8_2, Tone,

Silence

Pair 1 to 8 Stereo Link channel pairs

Pair 1 to 8 Polarity I /R On/Off

Pair 1 to 8 Gain L/R +12 dB to -72 dB in 0.1 dB steps

Pair 1 to 8 Non-PCM

AES Assignment

AES 1 to 4 Source L / Non-PCM

Dis-embed 1_1 to 8_2, Tone,

AES 1 to 4 Source R Dis-embed 1_1 to 8_2, Tone,

Silence AES 1 to 4 Stereo Link channel pairs

AES 1 to 4 Polarity L/R On/Off

AES 1 to 4 Gain L/R +12 dB to -72 dB in 0.1 dB steps

AES 1 to 4 Non-PCM On/Off

Processed Audio Delay Control

Course Manual Delay Up to 1.75s in 5ms steps Fine Manual Delay +/- 0.25s in 0.5ms steps

Tone

Frequency L/R 100Hz to 10kHz in 100Hz steps

On/Off Channel Ident

HANC Data Blank HANC (Removes all HANC data. Note

audio removed when embedders disabled)

Audio Monitoring

Silence Detect 0 to -80dB in steps of 1dB Signal Overload Detect Warning Timer

0 to -80dB in steps of 1dB 1 to 20 seconds in steps of 1

second

Other Controls

Restart

16 x Save, Recall, Rename **User Memories** Memory Naming User configurable naming of

memories 1 – 16

RollTrack Sources Unused, Video Delay (1&2), Input Present

(1&2), Input1 Select, (1&2) Input2 Select (1&2), Input Loss (1&2), Output525 (1&2), Output 625 (1&2), Output 720p (1&2), Output 1080i (1&2), Output 1080p (1&2), Output Freeze (1&2), Output Unfreeze (1&2), Output Pattern on (1&2), Output pattern off (1&2), Output Caption on (1&2), Output Caption off (1&2), Disemb (Pairs 1-8) PCM (1&2), Disemb (Pairs 1-8) Data (1&2), Disemb (Pairs 1-8) DolbyE (1&2), Disemb (Pairs 1-8) V bit (1&2), Disemb (Pairs 1-8) Loss (1&2)

Information Window Video Input Status, Audio Input

Status

Factory Default Resets all module settings to

factory specified default values and clears

memories

Default Settings Resets all module settings to

factory specified defaults but does not clear memories Software restart of the module

Module Information

"Reports following module information: Software version, Serial number,

Build number, KOS version, Firmware version,

PCB version

Dual 3G/HD/SD-SDI De-embedder for 4 AES/EBU Audio Streams

Technical Specification cont...

Specifications

Electrical 3Gbit/s SDI, SMPTE 424M

1.5Gbit/s HD-SDI, SMPTE 292M

270 Mbit/s SDI, SMPTE 259M-C /DVB-ASI

Connector / Format BNC/ 75ohm panel jack on standard IQ connector panel

Return loss >-15dB (270Mbit/s, 1.5Gbit/s)

>-10dB (3Gbit/s)

Output Jitter SD-SDI 0.2 UI (10Hz) / 0.2 UI

(1KHz

3G/HD-SDI 1.0 UI (10Hz) / 0.2 UI

(100KHz)

Video Standards

1125(1080)/50p (A & B), 1125(1080)/59p (A & B)

750(720)/50p, 750(720)/59p, 1125(1080)/25i, 1125(1080)/29i 625(576)/25i, 525(480)/29i

Typical Video Delay

SD: 70us HD: 38us 3G-A: 19us 3G-B: 40us

Embedded audio

handling.

HD - 24-bit synchronous 48 kHz to SMPTE 299M

SD - 20-bit synchronous 48 kHz to SMPTE 272M-A

Embedded Audio

Delay

Minimum (PCM) 2 ms

Maximum (non-PCM) SD: 67us

HD: 28us 3G-A: 15us 3G-B: 25us

Digital Audio Output (Balanced)

Connector/Format 25 W D

Level 3 V p-p typical into 110 Ohms Standard AES3, SMPTE 272M-A-1994,

SMPTE 299M

Digital Audio Output (Unbalanced)

Connector/Format BNC

Level 1 V p-p typical into 75 Ohms Standard AES3id, SMPTE 272M-A-1994,

SMPTE 299M

Power Consumption

Module Power

Consumption 12W Max (A Frames) 11 PR (B Frames)

....(=

3G/HD/SD-SDI De-embedder for 8 Analog Audio Channels

The IQDMX34 provides 8 channel analog audio de-embedding for 3Gbps SDI, HD-SDI 1.5 Gbit/s or SD-SDI 270 Mbit/s signals. Audio processing features include gain, invert and channel level routing, whilst a video proc. amp is also included in the feature set.

Features

- 3G/HD/SD-SDI de-embedder with 8 balanced analog outputs selectable from any of the 16 channels of embedded audio present on the incoming SDI stream
- Standards supported:
 - 3G-SDI to SMPTE 424M/425M level A & B compatible
 - HD-SDI to SMPTE292M/274M/296M
 - SD-SDI to SMPTE259M-C
- Features include independent gain, invert, mute controls, channel level (Sub-frame) routing, and adjustable delay for selected audio channels
- Any group of embedded audio may be passed unchanged, processed or blanked
- Embedded Dolby E support pair routing and delay
- Up to 9 frames of video delay and 2 seconds of audio delay
- Able to pass all ancillary data without corruption inc. VANC metadata
- Independent HANC and VANC blanking control
- Input loss detection default output of black/pattern/freeze
- Video controls including video gain and offset
- In-built test pattern generator and audio tone generator
- 16 x user memories, save/recall/rename
- RollCall control and monitoring compatible

Why should you choose this module?

- Ideal as a general de-embedder for analog audio monitoring applications
- Full RollCall and SNMP compatibility allows easy integration with SAM, or third party, network management systems providing an all-inclusive monitoring and control solution

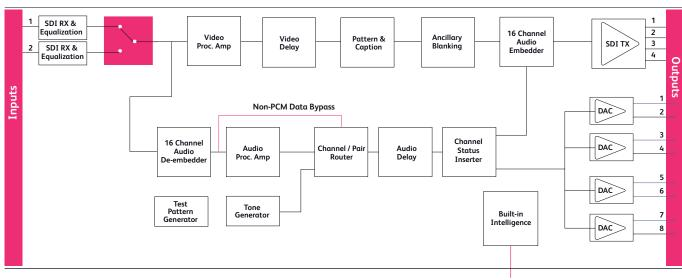
Order codes



IQDMX3449-1A3, IQDMX3449-1B3

3G/HD/SD-SDI 8 channel Analog Audio De-embedder. 2 SDI outputs, 8 Balanced Analog outputs

For more details on enclosure types please refer to datasheet IQH3B.



Block Diagram for IQDMX3449-1A3

Network Intelligence, Control & Monitoring

3G/HD/SD-SDI De-embedder for 8 Analog Audio Channels

Technical Specification

Inputs and Outputs

Signal Inputs

SDI Inputs

Input 1 Cable Length Up to 70m Belden 1694A @

3 Gbit/s

Up to 160m Belden 1694A @ 1.5 Gbit/s

Up to 100m Belden 1694A @ 270 Mbit/s

>350m Belden 1694A @

270 Mbit/s

Input 2 Cable Length Up to 60m Belden 1694A @

3 Gbit/s

Up to 100m Belden 1694A @ 1.5 Gbit/s

Signal Outputs

SDI Outputs **Audio Signal Outputs**

Balanced analog audio Outputs

8 channels (25 Way D-Type)

Controls

Indicators

OK (Green) Power OK (Green flashing) **CPU** running FPGA running OK (Green flashing) Status OK (Green)

Warning (Yellow) Error (Red)

Input 1 OK (Green) OK (Green) Input 2

Controls

Video Controls

Input Standard 1125(1080)/50P (A & B),

1125(1080)/59P (A & B), 1125(1080)/29i, 1125(1080)/25i, 750(720)/59P, 750(720)/50P, 525(480)/29i,625(576)/25i

Default Video Output

Type.

Video Select

Pattern, Freeze, Black

Default Video Output

Standard

Last Known Good, 1125(1080)/50P (A & B), 1125(1080)/59P (A & B), 1125(1080)/29i, 1125(1080)/25i, 750(720)/59P, 750(720)/50P,

525(480)/29i, 625(576)/25i Input 1, Input 2

Audio Select Video Input 1, Video Input 2, Follow Video

Manual Freeze On/Off Field/Frame Freeze Video Delay Frames 0-9F**VANC Data** Blank VANC

SD VANC Data Line blanking (6 controls) ProcAmp Enable On/Off

±100 mV in steps of 0.8 mV Black Level ±180° in steps of 1° Hue Adjust ±6 dB in steps of 0.1 dB Master Video Gain ±6 dB in steps of 0.1 dB Y-Gain Cb/Cr Gain ±6 dB in steps of 0.1 dB ±8 pixels in 2 pixel steps (SD) Y/C Timing ±16 pixels in 2 pixel steps (HD/3G) Picture Position ±8 pixels in 2 pixel steps (SD)

±16 pixels in 2 pixel steps (HD/3G) Pattern On On/Off

75% Color Bars, Black Pattern Select

Caption On On/Off

Edit Caption 19 characters available **Audio Controls**

Embedder Assignment

Group 1 to 4 Enable On/Off Pair 1 to 8 Source L / Non-PCM

Dis-embed 1_1 to 8_2, Tone,

Silence

Dis-embed 1_1 to 8_2, Tone, Pair 1 to 8 Source R

Silence

Pair 1 to 8 Stereo Link channel pairs

Pair 1 to 8 Polarity L/R On/Off

+12 dB to -72 dB in 0.1 dB steps Pair 1 to 8 Gain L/R

Pair 1 to 8 Non-PCM On/Off

Analog Output Assignment

Channel 1 to 8 Source Dis-embed 1_1 to 8_2, Tone,

Silence

Channel 1 to 8 Stereo Link channel pairs

Channel 1 to 8 Polarity On/Off

Channel 1 to 8 Gain +12 dB to -72 dB in 0.1 dB steps

Audio Setup Controls

+12 dBU to +24dBU Analog Output Level Note: Output level specified at 0 dBFS line up level

Processed Audio Delay Control

Course Manual Delay Up to 1.75s in 5ms steps Fine Manual Delay +/- 0.25s in 0.5ms steps

Tone

Frequency L/R 100Hz to 10kHz in 100Hz steps

Channel Ident On/Off

HANC Data Blank HANC (Removes all HANC data. Note

audio removed when embedders disabled)

Audio Monitoring

Silence Detect 0 to -80dB in steps of 1dB Signal Overload Detect 0 to -80dB in steps of 1dB Warning Timer 1 to 20 seconds in steps of 1

second

Other Controls

User Memories 16 x Save, Recall, Rename Memory Naming User configurable naming of

memories 1 - 16

Unused, Video Delay, Input Present, Input1 RollTrack Sources

Select, Input 2 Select, Input Loss, Output 525, Output 625, Output 720p, Output 1080i, Output 1080p, Output Freeze, Output Unfreeze, Output Pattern on, Output pattern off, Output Caption on, Output Caption off, Disemb (Pairs 1-8) PCM, Disemb (Pairs 1-8) Data, Disemb (Pairs 1-8) DolbyE, Disemb (Pairs 1-8) V bit, Disemb (Pairs

1-8) Loss

Information Window Video Input Status, Audio Input Status

Factory Default Resets all module settings to

factory specified default values and clears

memories

Resets all module settings to Default Settinas

factory specified defaults but does not clear

memories

Software restart of the module Module Information "Reports following module

information: Software version, Serial number,

Build number, KOS version, Firmware version,

PCB version

3G/HD/SD-SDI De-embedder for 8 Analog Audio Channels

Technical Specification cont...

Specifications

Electrical 3Gbit/s SDI, SMPTE 424M

1.5Gbit/s HD-SDI, SMPTE 292M

270 Mbit/s SDI, SMPTE 259M-C /DVB-ASI

Connector / Format BNC/75ohm panel jack on standard IQconnector panel

Return loss >-15dB (270Mbit/s, 1.5Gbit/s)

>-10dB (3Gbit/s)

SD-SDI 0.2 UI (10Hz) / 0.2 UI (1KHz) Output Jitter

3G/HD-SDI 1.0 UI (10Hz) / 0.2 UI (100KHz)

Video Standards

1125(1080)/50p (A & B), 1125(1080)/59p (A & B)

750(720)/50p, 750(720)/59p, 1125(1080)/25i, 1125(1080)/29i 625(576)/25i, 525(480)/29i

Typical Video Delay

SD: 70us HD: 38us 3G-A: 19us 3G-B: 40us

Embedded audio

handling.

HD - 24-bit synchronous 48 kHz to SMPTE 299M SD - 20-bit synchronous 48 kHz to SMPTE 272M-A

Embedded Audio

Delay

Minimum (PCM) 2 ms

Maximum (non-PCM)

SD: 67us HD: 28us 3G-A: 15us 3G-B: 25us **Analog Audio Outputs**

Adjustable +12 dBu to +24 dBu Output Level

~25 Ohms Output Impedance Dynamic Range 114 dB typical

THD+N -93dB @ +23dBu 800Hz typical Frequency Response 20Hz-20KHz +0.05dB

24-bit sampling @ 48kHz Conversion

Power Consumption

Module Power Consumption

9.5W (A Frames)

9.5PR (B Frames)

IQBRK30

3G/HD/SD-SDI Re-embedder for 4 AES/EBU Audio Streams

The IQBRK30 provides 8 channel digital audio de-embedding and re-embedding for 3Gbps SDI, HD-SDI 1.5 Gbit/s or SD-SDI 270 Mbit/s signals. Able to select any of the 16 embedded channels, audio processing features include audio delay, gain, invert and channel level routing, whilst video delay and a video proc. amp are also included in the feature set. Ideal for breaking out embedded audio to AES only devices for processing then re ingesting the resulting feeds back into the SDI domain.

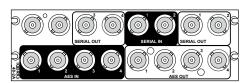
Features

- 8 channel 3G/HD/SD-SDI re-embedder capable of embedding and de-embedding up to 4 AES signals
- Standards supported:
 - 3G-SDI to SMPTE 424M/425M level A & B compatible
 - HD-SDI to SMPTE292M/274M/296M
 - SD-SDI to SMPTE259M-C
- Handles up to 16 channels of embedded audio present on the incoming SDI stream
- Channel level (Sub-frame) routing
- Audio proc-amp features including independent gain, invert and mute control
- Embedding continues on loss of SDI input (silence)
- Auto mute on AES input error
- Adjustable delay for selected audio channels
- Any group of embedded audio may be passed unchanged, processed or blanked
- Embedded Dolby E support pair routing, delay and Dolby E header alignment
- PCM and non-PCM detection and reporting
- Handles Dolby E and PCM audio present in the same group
- Independent HANC and VANC blanking control
- Input loss detection default output of black/pattern/freeze
- Up to 9 frames of video delay and 2 seconds of audio delay
- Transparent to all ancillary data inc. VANC metadata
- Input loss detection default output of black/pattern/freeze
- · Video controls including video gain and offset
- In-built test pattern generator and audio tone generator
- 2 SDI inputs and up to 4 active HD/SD-SDIoutputs
- 16 x user memories, save/recall/rename
- RollCall control and monitoring compatible

Why should you choose this module?

- Ideal as a re-embedder for stereo, multichannel or Dolby E AES audio applications
- Suitable for multi-lingual audio applications thanks to channel-level control and up to sixteen channel operation
- Full RollCall and SNMP compatibility allows easy integration with SAM, or third party, network management systems providing an all-inclusive monitoring and control solution

Order codes



IQBRK3048-2A3, IQBRK3048-2B3

3G/HD/SD-SDI 16 channel AES Re-embedder. 4 SDI outputs, 4 Unbalanced AES inputs, 4 Unbalanced AES outputs



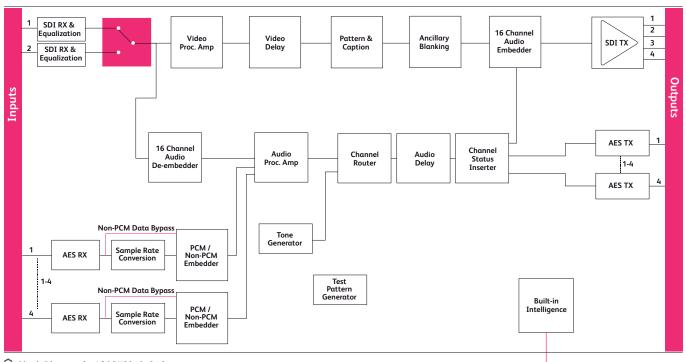
IQBRK3049-1A3, IQBRK3049-1B3

3G/HD/SD-SDI 16 channel AES Re-embedder. 2 SDI outputs, 4 Balanced AES inputs, 4 Balanced AES outputs

For more details on enclosure types please refer to Frames and Hardware section.

IQBRK30

3G/HD/SD-SDI Re-embedder for 4 AES/EBU Audio Streams



Block Diagram for IQBRK3048-2A3

Network Intelligence, Control & Monitoring

Technical Specification

In	nuts	and	Out	nuts
••••	P 0 . 0		~~.	P 0 . 0

Signal Inputs

SDI Inputs

Input 1 Cable Length Up to 70m Belden 1694A @

3 Gbit/s

Up to 160m Belden 1694A @ 1.5 Gbit/s

>350m Belden 1694A @

270 Mbit/s

Input 2 Cable Length Up to 60m Belden 1694A @

3 Gbit/s

Up to 100m Belden 1694A @ 1.5 Gbit/s Up to 100m Belden 1694A @ 270 Mbit/s

Unbalanced digital

audio

8 x AES/EBU, AC3, Dolby E

(BNC)

Balanced digital audio 8 x AES/EBU, AC3, Dolby E (25 Way D-Type)

Signal Outputs

SDI Outputs x 2 (4)

Unbalanced digital

audio

4 x AES/EBU, AC3, Dolby E

(BNC)

Balanced digital audio 4 x AES/EBU, AC3, Dolby E (25

Way D-Type

Controls

Video Controls

Input Standard

1125(1080)/50P (A & B), 1125(1080)/59P (A & B), 1125(1080)/29i, 1125(1080)/25i, 750(720)/59P, 750(720)/50P, 525(480)/29i,625(576)/25i

Type. Default Video Output

Standard

Video Select Audio Select

Manual Freeze Freeze

Video Delay Frames VANC Data

SD VANC Data

ProcAmp Enable

Black Level Hue Adjust Master Video Gain

Y-Gain Cb/Cr Gain Y/C Timing

Picture Position

±16 pixels in 2 pixel steps

±8 pixels in 2 pixel steps (SD)

(HD/3G)

Pattern On On/Off

Caption On On/Off

Edit Caption

Default Video Output

Last Known Good, 1125(1080)/50P (A & B), 1125(1080)/59P (A & B),

Pattern, Freeze, Black

1125(1080)/29i, 1125(1080)/25i, 750(720)/59P, 750(720)/50P, 525(480)/29i, 625(576)/25i

Input 1, Input 2

Video Input 1, Video Input 2, Follow Video

On/Off Field/Frame 0 - 9 F

Blank VANC Line blanking (6 controls)

±6 dB in steps of 0.1 dB ±6 dB in steps of 0.1 dB ±8 pixels in 2 pixel steps (SD)

(HD/3G)

±16 pixels in 2 pixel steps

75% Color Bars, Black Pattern Select

19 characters available

IQBRK30

3G/HD/SD-SDI Re-embedder for 4 AES/EBU Audio Streams

Technical Specification cont...

	Con	

Embedder Assignment

Group 1 to 4 Enable On/Off Pair 1 to 8 Source L / Non-PCM

Dis-embed 1_1 to 8_2, AES 1 to 8, Tone, Silence
Pair 1 to 8 Source R Dis-embed 1_1 to 8_2, AES 1 to 8, Tone, Silence

Pair 1 to 8 Stereo Link channel pairs

Pair 1 to 8 Polarity L/R On/Off

Pair 1 to 8 Gain L/R +12 dB to -72 dB in 0.1 dB steps

Pair 1 to 8 Non-PCM On/Off

AES Assignment AES 1 to 4 Source L /

Non-PCM Dis-embed 1_1 to 8_2, Tone,

Silence

AES 1 to 4 Source R Dis-embed 1_1 to 8_2, Tone,

Silence

AES 1 to 4 Stereo Link channel pairs

AES 1 to 4 Polarity L/R On/Off

AES 1 to 4 Gain L/R +12 dB to -72 dB in 0.1 dB steps

AES 1 to 4 Non-PCM On/Off Processed Audio Delay Control

Course Manual Delay Up to 1.75s in 5ms steps Fine Manual Delay +/- 0.25s in 0.5ms steps

Dolby-E Dolby-E Auto

Alignment On/Off

Tone

Frequency L/R 100Hz to 10kHz in 100Hz steps

Channel Ident On/Off

HANC Data

Blank HANC (Removes all HANC data. Note audio removed when embedders disabled)

Audio Monitoring

Silence Detect 0 to -80dB in steps of 1dB Signal Overload Detect 0 to -80dB in steps of 1dB

Warning Timer 1 to 20 seconds in steps of 1 second

Other Controls

User Memories 16 x Save, Recall, Rename Memory Naming User configurable naming of

memories 1 – 16

RollTrack Sources Unused, Video Delay, Input Present, Input1

Select, Input2 Select, Input Loss, Output525, Output 625, Output 720p, Output 1080i, Output 1080p, Output Freeze, Output Unfreeze, Output Pattern on, Output pattern off, Output Caption on, Output Caption off, AES (Pairs 1-8) PCM, AES (Pairs 1-8) Data, AES (Pairs 1-8) DollbyE, AES (Pairs 1-8) V bit, AES (Pairs 1-8) Loss, Disemb

(Pairs 1-8) PCM, Disemb (Pairs 1-8) Data, Disemb (Pairs 1-8) DolbyE, Disemb (Pairs 1-8) V bit,

Disemb (Pairs 1-8) Loss

Information Window Video Input Status, Audio Input

Status

Factory Default Resets all module settings to

factory specified default values and clears

memories

Default Settings Resets all module settings to

factory specified defaults but does not clear memories Software restart of the module

Restart Software restart of the module Module Information "Reports following module

information: Software version, Serial number, Build number, KOS version, Firmware version,

PCB version

Specifications

Electrical 3Gbit/s SDI, SMPTE 424M

1.5Gbit/s HD-SDI, SMPTE 292M

270 Mbit/s SDI, SMPTE 259M-C /DVB-ASI

Connector / Format BNC/75ohm panel jack on standard IQ connector panel

Return loss >-15dB (270Mbit/s, 1.5Gbit/s)

>-10dB (3Gbit/s)

Output Jitter SD-SDI 0.2 UI (10Hz) / 0.2 UI (1KHz)

3G/HD-SDI 1.0 UI (10Hz) / 0.2 UI (100KHz)

Video Standards

1125(1080)/50p (A & B), 1125(1080)/59p (A & B)

750(720)/50p, 750(720)/59p, 1125(1080)/25i, 1125(1080)/29i 625(576)/25i, 525(480)/29i

Typical Video Delay SD: 70us

HD: 38us 3G-A: 19us 3G-B: 40us

Embedded audio

handling HD - 24-bit synchronous

48 kHz to SMPTE 299M

SD - 20-bit synchronous 48 kHz to SMPTE 272M-A

Embedded Audio Delay Minimum (PCM) 2 ms

Maximum (non-PCM)

SD: 67us HD: 28us 3G-A: 15us 3G-B: 25us

Digital Audio Input (Balanced)

Connector/Format 25 W D

Sample Frequency 25 – 96 kHz (48 kHz for

Reference)

Input Cable Length >150 m of AES3 cable

Impedance 110 Ohms

Standard AES3, SMPTE 272M-A-1994,

SMPTE 299M

Digital Audio Input (Unbalanced)

Connector/Format BNC

Sample Frequency 25 – 96 kHz (48 kHz for

Reference)

Input Cable Length >500 m of RG59 cable

Impedance 75 Ohms

Standard AES3id, SMPTE 272M-A-1994, SMPTE 299M

Output Sampling 48 kHz frame locked

Digital Audio Output (Balanced)
Connector/Format 25 W D

Level 3 V p-p typical into 110 Ohms Standard AES3, SMPTE 272M-A-1994,

SMPTE 299M

Digital Audio Output (Unbalanced)

Connector/Format BNC

Level 1 V p-p typical into 75 Ohms

Standard AES3id, SMPTE 272M-A-1994, SMPTE 299M

Power Consumption

Module Power

Consumption 8.5 W Max (A Frames)

8.5 PR (B Frames)

Blank Page

Distribution

Even within comparatively simple systems, a single video feed will often need to be supplied to a number of different functions. IQ Modular offers a comprehensive series of analog and digital video distribution amplifiers, offering a range of functions and up to 15 outputs from a single input signal.

Digital versions can now operate at 3Gbit/s rates for 1080p applications as well as 1.5 Gbit/s HDSDI, 270 Mbit/s SDI or MPEG-ASI. They can be specified with a reclocking capability to minimize jitter in the ongoing picture. They also feature input equalization to allow the use of long cable runs.

Separate audio signals, whether analog or digital, form a significant element of most facilities' systems. The IQ Modular range provides a choice of audio distribution amplifiers suitable for use with either the AES/EBU digital format or with analog signals.

For Related Modules see:
IQHIP10 in Intelligent Monitoring
IQFDA30 in Fiber
IQFDA31 in Fiber
IQOTX80-84 in Fiber
IQORX80 in Fiber
IQOTR40-45 in Fiber

IQMDA00

HD/SD-SDI Monitoring Down Converter & Distribution Amplifier

The IQMDA00 is an HD/SD-SDI distribution amplifier and HD-SDI monitoring downconverter. This module takes HD-SDI streams and produces four re-clocked HD-SDI outputs. It also converts the input signal to same frame-rate SD-SDI outputs for monitoring. Output options include 4 x HD-SDI and 3 x SD-SDI. One group of audio can also be carried through from the HD inputs to the SD outputs. This module can also be used to distribute SD-SDI signals to SMPTE 259M-C, providing 7 outputs from one input.

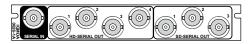
Features

- An HD-SDI monitoring downconverter to allow compact low-cost, low-power monitoring solutions for HD environments
- Standards supported:
 - HD-SDI to SMPTE292M
 - SD-SDI to SMPTE259M-C
- A distribution amplifier for HD-SDI signals with SD-SDI monitoring capability
- A distribution amplifier for SD-SDI signals with 7 x SD-SDI outputs
- Audio capability means that a complete Audio/Video monitoring solution is possible
- Supports one output group of embedded audio channels with input audio group selection
- Monitoring output aspect ratio may be set to letterbox, anamorphic or center cut out picture modes
- Signal loss detection
- Maintains the input frame-rate for the output signal
- · RollCall remote control and monitoring compatible

Why should you choose this module?

- Extremely compact solution for downconversion of HD picture sources for monitoring on SD equipment with embedded audio
- Allows low cost SD video monitors with SDI inputs to be used to monitor HD signals
- Allows HD sources to be recorded on SD recording equipment for monitoring or viewing at a future time
- Combined audio and video support means that SD monitoring systems can be used for HD feeds including their audio content
- SD/HD input flexibility allows distribution of SDSDI signals or distribution and downconversion of HD-SDI signals without the need for separate hardware
- Will pass SD signals to allow monitoring of either HD or SD signals fed via a single connector

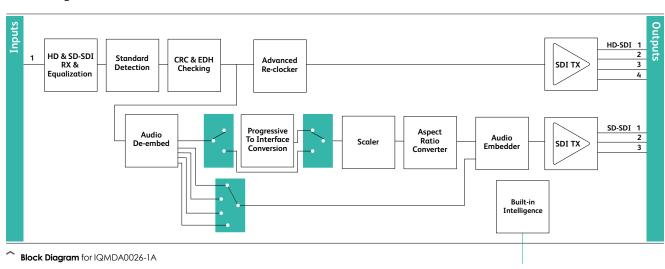
Order codes



IQMDA0026-1A

HD/SD-SDI DA and HD-SDI Monitoring Downconverter. 4 HD-SDI and 3 SD-SDI outputs.

For more details on enclosure types please refer to Frames and Hardware section.



IQMDA00

HD/SD-SDI Monitoring Down Converter & Distribution Amplifier

Technical Specification

Inputs and Outputs Signal Inputs

Electrical 1.5 Gbit/s HD-SDI, SMPTE 292M

270 Mbit/s SDI, SMPTE 259M-C

Connector / format BNC/75 Ohm panel jack on standard SAM

connector panel

Input cable length Up to 140 m Belden 1694A @

1.5 Gbit/s

Up to 350 m Belden 1694A @ 270 Mbit/s

Return loss >-15 dB

Distribution Outputs

Electrical 1.5 Gbit/s HD-SDI, SMPTE 292M 270 Mbit/s SDI, SMPTE 259M-C

Connector / format BNC/75 Ohm panel jack on standard SAM

connector panel

Outputs Return loss >-15 dB

Downconverter Outputs

270 Mb/s SD-SDI SMPTE 259M-C including one Electrical

group of embedded audio

Connector / format BNC/75ohm panel jack on standard SAM

connector panel

Outputs Output return loss >-15 dB

Card Edge and RollCall Controls

Indicators

Power CPU OK

OK (Green), Warning (Yellow), Error (Red) Status

Available Conversions

Input Output

1125(1080)/29.97i or sF 525(483)/29.97i 1125(1080)/25i or sF 625(576)/25i 750(720)/59.94P 525(483)/29.97i 750(720)/50P 625(576)/25i 625(576)/25i 625(576)/25i 525(483)/29.97i 525(483)/29.97i RollCall Control

Control SD Output standard (including auto)

Aspect ratio for

monitoring outputs Letterbox, anamorphic, center cut out

User memories 16 x Save / Recall / Rename Input audio group

selection Groups 1 to 4

Reporting Input format(including unknown), input loss,

CRC error

Input Status Logging

Input Standard Convert CRC/EDH CRC/EDH total

RollTrack controls On/Off, Index, Source, Address, Command,

Status, Sending

RollTrack outputs Unused SD Output Video Delay

Input Present Input Loss

Specifications

Y/C delay

Input processing 10 bit Under / over shoot <10% Linearity ±1 LSB >65 dB S/N

Transmission matrix conversion from SMPTE274 Color space

to ITUR-601 <10 ns

1 output Frame SD output delay

625(576)/25i = 40 ms 525(483)/29.97i = 33 ms No conversion = 0 ms With SD inputs = 1.2 µs

Horizontal response

(anamorphic) ± 0.2 dB to 5.4 MHz, > 45 dB stop band

attenuation

Vertical response >40 dB stop band attenuation

Power Consumption

Module power

consumption 8.5 W Max (A Frames)

8 PR (B Frames)

Dual Channel 3G/HD/SD-SDI Reclocking Distribution Amplifier with selectable outputs

The IQSDA35 provides dual channel distribution for HD-SDI 3 Gbit/s, 1.5 Gbit/s or 270 Mbit/s SD-SDI signals with flexible routing of inputs to outputs. Input signal loss detection enables switching from a main to back-up feed automatically, providing emergency changeover functionality. Flexible output selection enables the IQSDA35 to be used either as a single channel DA with 12 outputs, or in dual channel mode with 6 outputs per input. An HD/SD-SDI version is available for HD/SD only applications, with an option to upgrade firmware for 3Gbps operation when required.

Features

- Single or dual channel 3Gbps SDI, HD-SDI and SD-SDI re-clocking distribution amplifier
- Flexible selection of inputs allows single or dual channel operation
- Input signal monitoring allows auto-changeover functionality to provide emergency switching
- Equalizes up to 70m at 3 Gbit/s, 140m at 1.5 Gbit/s and 350m at 270 Mbit/s when using Belden 1694A cable
- Standards supported:
 - 3G-HD to SMPTE424M
 - HD-SDI to SMPTE292M
 - SD-SDI to SMPTE259M-C
- Emergency input bypass option enables the SDI input signal to be passed through to SDI output 1 in the event of frame power failure or module removal
- · RollCall monitoring allows all signal paths to be managed

Why should you choose this module?

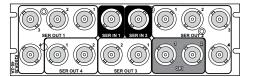
- Outputs can be grouped for selection from either input allowing flexibility for expansion or changes in distribution requirements
- Input loss detection enables automatic switching between inputs to provide emergency back-up changeover functionality
- Can be used for current HD/SD systems that will later upgrade to 1080p50/60 workflows
- Emergency input to output bypass option allows added protection for critical signal paths or 24/7 operations

Order codes



IQSDA3547-1A3, IQSDA3547-1B3

Dual Channel 3G/HD/SD-SDI Distribution Amplifier with selectable outputs. 2 inputs, 6 outputs selectable per input.



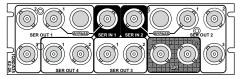
IQSDA3548-2A3, IQSDA3548-2B3

Dual Channel 3G/HD/SD-SDI Distribution Amplifier with selectable outputs. 2 inputs, 12 outputs selectable per input.



IQSDA3571-1A3, IQSDA3571-1B3

Dual Channel 3G/HD/SD-SDI Distribution Amplifier with selectable outputs and relay bypass. 2 inputs, 4 outputs selectable per input.

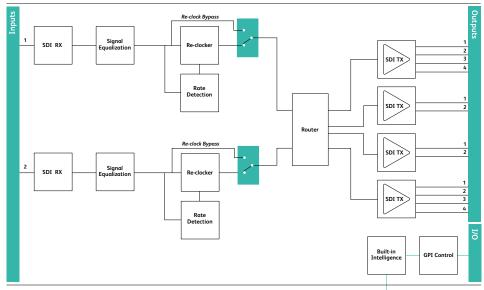


IQSDA3562-2A3, IQSDA3562-2B3

Dual Channel 3G/HD/SD-SDI Distribution Amplifier with selectable outputs and relay bypass. 2 inputs, 10 outputs selectable per input.

For more details on enclosure types please refer to Frames and Hardware section.

Dual Channel 3G/HD/SD-SDI Reclocking Distribution Amplifier with selectable outputs



Block Diagram for IQSDA3548-2A3

Technical Specification

Inputs and Outputs Signal Input

SDI input

Input cable length

Up to 70m Belden 1694A

@ 3 Gbit/s

Up to 140m Belden 1694A

@ 1.5 Gbit/s

Up to 350m Belden 1694A

@ 270 Mbit/s

Note: When using mixed HD and SD inputs it is

recommended that cable lengths do not exceed the

HD specification of 140m.

Signal Outputs

SDI outputs

x 12 Group selectable per input

ASI Compatible Outputs

IQSDA3547-1A/B - Serial Out 1/1, Serial out 2/1,

IQSDA3548-2A/B - Serial out 1/1, 1/4, Serial out 2/1, 2/2, Serial out 3/1, Serial out 4/2

IQSDA3557-1A/B - Serial out 2/1

IQSDA3562-2A/B - Serial out 1/4, Serial out 2/2,

Serial out 3/1, Serial out 4/2

Control Interface

GPI Up to 2 x GPI (I/O configurable) TTL compatible, active low driven Electrical Connector / format BNC/75 ohm panel jack on standard SAM

connector panel

Controls

Indicators

Power OK (Green) CPU OK (Green flashing)

Input 1 OK (Green), Bypass (Orange),

Loss (Red)

Input 2 OK (Green), Bypass (Orange),

Loss (Red)

RollCall Functions

Input 1 (2) rate select 3G, HD, SD, other On/Off Reclock bypass Output 1 select Input 1, 2

Output 2 select Input 1, 2 Output 3 select Input 1, 2 Output 4 select Input 1, 2

Present, Loss, Unknown, Input status

Data Rate

Logging Input 1 (2) Type

Network Intelligence, Control & Monitoring

Input 1 (2) Data Rate Input 1 (2) Present Input 1 (2) Error Input 1 (2) Loss

On/Off, Index, Source, Address, Command, RollTrack controls

Status, Sending

RollTrack outputs Unused

Input 1 (2) Present Input 1 (2) Rate Unknown Input 1 (2) Error

Input 1 (2) Loss Input 1 (2) 3G Input 1 (2) HD Input 1 (2) SD

Other Controls

GPI input Activates on contact closure: - select config 1 or

Produces an output for: Config 1 selected, **GPI** output Config 2 selected, Input 1 error, Input 2 error User memories Name, save and recall 16 user memories

Specifications

Electrical 3Gbit/s SDI, SMPTE 424M

1.5Gbit/s HD-SDI, SMPTE 292M

270 Mbit/s SDI, SMPTE 259M-C / DVB-ASI BNC/75ohm panel jack on standard SAM

connector panel

Return loss >-15dB (270Mbit/s, 1.5Gbit/s)

>-10dB (3Gbit/s)

Output jitter SD-SDI 0.2 UI (10Hz) / 0.2 UI (1KHz)

3G/HD-SDI 1.0 UI (10Hz) / 0.2 UI (100KHz)

Power Consumption

Connector / format

Module power consumption

4 W max (A Frames) 4 PR (B Frames) with relay rear 5W (PR) max

Dual Channel 3G/HD/SD-SDI Re-clocking Distribution Amplifier with RollCall

The IQSDA30 provides dual inputs with 3 outputs per input for distribution of HD-SDI 3 Gbit/s, 1.5 Gbit/s or 270 Mbit/s SD-SDI signals in a single width package. Its 80m 3G, 180m HD input equalization performance and non re-clocking distribution of wide-band signals make it ideal for all distribution applications. For HD/SD only applications a HD/SD-SDI version is available, with an option to upgrade firmware for 3Gbps operation when required.

Features

- Dual channel Intelligent 3Gbps SDI, HD-SDI and SD-SDI re-clocking distribution amplifier
- Will distribute DVB-ASI and other wide-band signals
- Equalizes up to 80m at 3 Gbit/s, 180m at 1.5 Gbit/s and more than 350m at 270 Mbit/s when using Belden 1694A cable
- Standards supported:
 - 3G-HD to SMPTE424M
 - HD-SDI to SMPTF292M
 - SD-SDI to SMPTE259M-C
 - DVB-ASI
- RollCall monitoring allows all signal paths to be managed
- Extremely compact up to 32 channels in 3RU for use where space is at a premium

Why should you choose this module?

- The IQSDA30 is extremely space efficient providing an incredible density of HD/SD-SDI outputs and distribution channels at 32 per rack unit and 10.6 per rack unit respectively
- Useful for critical installation thanks to outstanding input equalization capability
- Can be used for current HD/SD systems that will later upgrade to 1080p50/60 workflows

Order codes



IQSDA3047-1A3, IQSDA3047-1B3

Dual Channel 3G/HD/SD-SDI Re-clocking Distribution Amplifier. 2 inputs, 3 outputs per input.

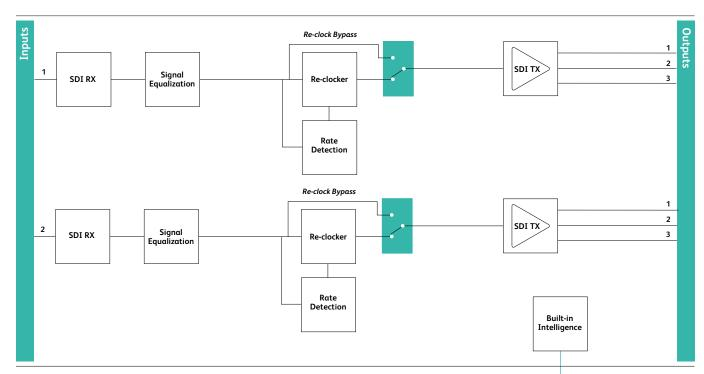


IQSDA3061-1A3, IQSDA3061-1B3

Dual Channel 3G/HD/SD-SDI Re-clocking Distribution Amplifier with relay input bypass.

2 inputs, 2 outputs per input.

For more details on enclosure types please refer to Frames and Hardware section.



Dual Channel 3G/HD/SD-SDI Re-clocking Distribution Amplifier with RollCall

Technical Specification

Inputs and Outputs

Signal Input SDI inputs 2 x

Input cable length Up to 80m Belden 1694A @ 3 Gbit/s

Up to 180m Belden 1694A @ 1.5 Gbit/s >350m Belden 1694A @ 270 Mbit/s

Signal Outputs

SDI outputs x 3 per input

Controls

Indicators

Power OK (Green)
CPU OK (Green flashing)

Input 1 OK (Green), Bypass (Orange), Loss (Red)
Input 2 OK (Green), Bypass (Orange), Loss (Red)

RollCall Functions

Input 1 (2) select Auto, 3G, HD, SD, DVB-ASI, Bypass (reclocking

of

Input status Present, Loss/Unknown, Data Rate

Logging Input 1 (2) Type

Input 1 (2) Data Rate Input 1 (2) Present Input 1 (2) Error Input 1 (2) Loss

RollTrack controls On/Off, Index, Source, Address, Command,

Status, Sending

RollTrack outputs Unused

Input 1 (2) Present Input 1 (2) Rate Unknown

Input 1 (2) Loss Input 1(2) 3G Input 1(2) HD Input 1(2) SD

Other Controls

User memories Name, save and recall 16 user memories

Specifications

Return loss

Electrical 3Gbit/s SDI, SMPTE 424M

1.5Gbit/s HD-SDI, SMPTE 292M

270 Mbit/s SDI, SMPTE 259M-C / DVB-ASI BNC/ 750hm panel jack on standard SAM

Connector / format BNC/75ohm panel jack of connector panel

>-15dB (270Mbit/s, 1.5Gbit/s)

>-10dB (3Gbit/s)

Output jitter SD-SDI 0.2 UI (10Hz) / 0.2 UI (1KHz)

3G/HD-SDI 1.0 UI (10Hz) / 0.2 UI (100KHz)

Power Consumption Module power

consumption

3 W Max (A frames)

4 W Max with relay rear (A frames)

3 PR Max (B Frames)

3 PR Max with relay rear (B frames)

3G/HD/SD-SDI Re-clocking Distribution Amplifier with RollCall

The IQSDA32 is a distribution amplifier for HD-SDI 3 Gbit/s, 1.5 Gbit/s or 270 Mbit/s SD-SDI signals providing 7 equalized and re-clocked outputs of the input in a single width package. Its 80m 3G, 180m HD input equalization performance and non re-clocking distribution of wide-band signals make it ideal for all distribution applications. For HD/SD only applications a HD/SD-SDI version is available, with an option to upgrade firmware for 3Gbps operation when required.

Features

- Intelligent 3Gbps SDI, HD-SDI and SD-SDI re-clocking distribution amplifier
- Will distribute DVB-ASI and other wide-band signals
- Equalizes up to 80m at 3 Gbit/s, 180m at 1.5 Gbit/s and more than 350m at 270 Mbit/s when using Belden 1694A cable
- Standards supported:
 - 3G-HD to SMPTE424M
 - HD-SDI to SMPTE292M
 - SD-SDI to SMPTE259M-C
 - DVB-ASI
- Emergency input bypass option enables the SDI input signal to be passed through to SDI output 2 in the event of frame power failure or module removal
- RollCall monitoring allows all signal paths to be managed

Why should you choose this module?

- Space efficient design with 7 outputs of the input in single width, allowing 16 modules in 3RU or 4 in 1RU
- Useful for critical installation thanks to outstanding input equalization capability
- Operation at SMPTE 424M data rates allows future proof system design
- Emergency input to output bypass option allows added protection for critical signal paths or 24/7 operations

Order codes



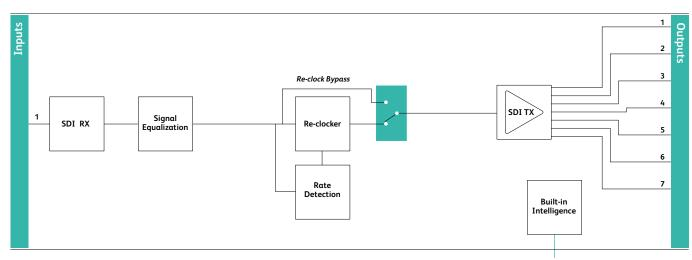
IQSDA3247-1A3, IQSDA3247-1B3 3G/HD/SD-SDI Re-clocking Distribution Amplifier. 1 input, 7 outputs.



IQSDA3261-1A3, IQSDA3261-1B3

3G/HD/SD-SDI Re-clocking Distribution Amplifier with Relay Bypass. 1 input, 6 outputs.

For more details on enclosure types please refer to Frames and Hardware section.



Network Intelligence, Control & Monitoring

3G/HD/SD-SDI Re-clocking Distribution Amplifier with RollCall

Technical Specification

Inputs and Outputs

Signal Input

SDI input

Input cable length Up to 80m Belden 1694A @ 3 Gbit/s

Up to 180m Belden 1694A @ 1.5 Gbit/s

>350m Belden 1694A @ 270 Mbit/s

Signal Outputs

SDI outputs x 7 (1, 3, 5, 7 DVB-ASI compatible)

Controls

Indicators

Power OK (Green) OK (Green flashing) CPU

OK (Green), Bypass (Orange), **tuanl**

Loss (Red)

RollCall Functions

Input select Auto, 3G, HD, SD, DVB-ASI,

Bypass (reclocking off)

Input status Present, Loss/Unknown,

Data Rate Input Type Logging

Input Data Rate Input Present Input Error

Input Loss

RollTrack controls On/Off, Index, Source, Address, Command, Status, Sending

RollTrack outputs Unused

Input Present Input Rate Unknown

Input Loss Input 3G Input HD Input SD

Other Controls

User memories Name, save and recall 16 user memories **Specifications**

Electrical 3Gbit/s SDI, SMPTE 424M

1.5Gbit/s HD-SDI, SMPTE 292M

270 Mbit/s SDI, SMPTE 259M-C / DVB-ASI BNC/750hm panel jack on standard SAM

Connector / format connector panel

Return loss >-15dB (270Mbit/s, 1.5Gbit/s)

>-10dB (3Gbit/s)

SD-SDI 0.2 UI (10Hz) / 0.2 UI (1KHz), 3G/HD-SDI 1.0 Output jitter

UI (10Hz) / 0.2 UI (100KHz)

Power Consumption

Module power

consumption 3 W max (A Frames) 3 PR (B Frames) With Relay Rear 3.5W max

Dual Channel 3G/HD/SD-SDI Equalizing Distribution Amplifier

The IQSDA31 provides dual inputs with 3 outputs per input for distribution of HD-SDI 3 Gbit/s and 1.5 Gbit/s or 270 Mbit/s SD-SDI signals in a single width package.

Features

- Dual channel 3G-HD, HD-SDI, SD-SDI and wide-band distribution amplifier
- Equalizes SDI signals from 270 Mbit/s up to 3 Gbit/s
- Extremely compact up to 32 channels in 3RU for use where space is at a premium

Why should you choose this module?

- The IQSDA31 is extremely space efficient providing an incredible density of HD/SD-SDI outputs and distribution channels at 32 per rack unit and 10.6 per rack unit respectively
- Suitable for local fan out distribution applications

Order codes




IQSDA3147-1A3, IQSDA3147-1B3

Dual Channel 3G/HD/SD-SDI Equalizing Distribution Amplifier. 2 inputs, 3 outputs per input.



IQSDA3161-1A3, IQSDA3161-1B3

Dual Channel 3G/HD/SD-SDI Equalizing Distribution Amplifier with relay input bypass. 2 inputs, 2 outputs per input.



Block Diagram for IQSDA3147-1A3

Technical Specification

Inputs and Outputs

Signal Input

SDI inputs

Up to 250m Belden 1694A Input cable length

@ 270 Mbit/s

Up to 100m Belden 1694A

@ 1.5 Gbit/s

Recommended for local fan out distribution

only at 3 Gbit/s

Signal Outputs

SDI outputs x3 per input

Controls

Indicators

Power OK (Green)

Card Edge Controls

SD/HD Slew rate switch

RollCall Functions

N/A

Specifications

Electrical 1.5Gbit/s HD-SDI, SMPTE 292M 270 Mbit/s SDI, SMPTE 259M-C

BNC/75ohm panel jack on standard SAM Connector / format

connector panel Return loss

>-15dB (270Mbit/s, 1.5Gbit/s)

>-10dB (3Gbit/s)

Power Consumption Module power consumption

3 W Max (A frames)

4 W Max with relay rear (A frames)

3 PR Max (B Frames)

3 PR Max with relay rear (B frames)

3G/HD/SD-SDI Fan-out Distribution Amplifier

The IQSDA33 is a fan-out distribution amplifier for HD-SDI 3 Gbit/s, 1.5 Gbit/s or 270 Mbit/s SD-SDI signals providing 7 equalized outputs of the input in a single width package.

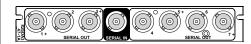
Features

- 3G-HD, HD-SDI, SD-SDI and wide-band distribution amplifier
- Equalizes SDI signals from 270 Mbit/s up to 3 Gbit/s

Why should you choose this module?

- Space efficient design with 7 outputs of the input in single width, allowing 16 modules in 3RU or 4 in 1RU
- Suitable for local fan out distribution applications

Order codes



IQSDA3347-1A3, IQSDA3347-1B3

HD/SD-SDI Fan-out Distribution Amplifier. 1 input, 7 outputs.

For more details on enclosure types please refer to Frames and Hardware section.



Block Diagram for IQSDA3347-1A3

Technical Specification

Inputs and Outputs

Signal Input

HD/SD-SDI input

Input cable length Up to 250m Belden 1694A @ 270 Mbit/s Up to 100m Belden 1694A @ 1.5 Gbit/s

Recommended for local fan out distribution

only at 3 Gbit/s

Signal Outputs

HD / SD-SDI outputs x 7

Controls

Indicators

Power OK (Green)

Card Edge Controls

SD/HD Slew rate switch

RollCall Functions

N/A

Specifications

1.5Gbit/s HD-SDI, SMPTE 292M Electrical 270 Mbit/s SDI, SMPTE 259M-C

Connector / format BNC/75ohm panel jack on standard SAM

connector panel

>-15dB (270Mbit/s, 1.5Gbit/s) Return loss

>-10dB (3Gbit/s)

Power Consumption

Module power consumption

3 W Max (A Frames)

3 PR (B Frames)

Triple Channel 3G/HD/SD-SDI Reclocking Distribution Amplifier with RollCall

The IQSDA34 provides three inputs with 4 outputs per input for distribution of 1080p 3 Gbit/s SDI, HD-SDI 1.5 Gbit/s or 270 Mbit/s SD-SDI signals in a double width package. Its 70m 3G, 140m HD-SDI input equalization performance and non reclocking distribution of wide-band signals makes it ideal for all current distribution applications.

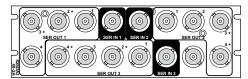
Features

- Triple channel Intelligent 3G-SDI, HD-SDI and SD-SDI re-clocking distribution amplifier
- Equalizes up to 70m at 3 Gbit/s, 140m at 1.5 Gbit/s and 350m at 270 Mbit/s when using Belden 1694A cable
- Standards supported:
 - 1080p SDI to SMPTE424M
 - HD-SDI to SMPTE292M
 - SD-SDI to SMPTE259M-C
- Switchable option to connect channels together producing 1 input to 12 outputs, or 2 inputs with 8 and 4 outputs respectively
- RollCall monitoring allows all signal paths to be managed

Why should you choose this module?

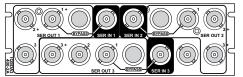
- The IQSDA34 is extremely space efficient providing 4 outputs per input and a density of 24 channels in 3U
- Operation at SMPTE 424M data rates allows future proof system design
- Flexible output switching allows the module to adapt should distribution requirements change

Order codes



IQSDA3448-2A3, IQSDA3448-2B3

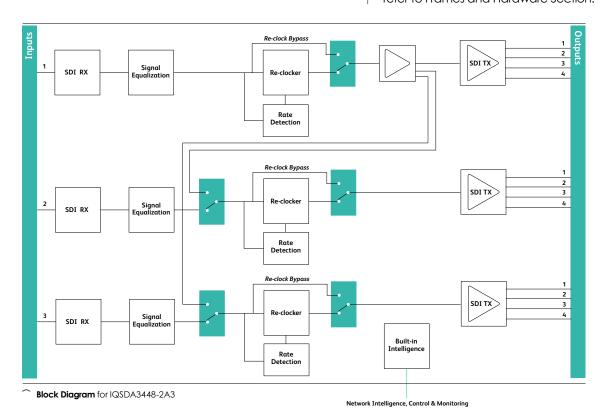
Triple Channel 3G/HD/SD-SDI Reclocking Distribution Amplifier. 3 inputs, 4 outputs per input.



IQSDA3400-2A3, IQSDA3400-2B3

Triple Channel 3G/HD/SD-SDI Reclocking Distribution Amplifier with relay input bypass. 3 inputs, 3 outputs per input.

For more details on enclosure types please refer to Frames and Hardware Section.



Triple Channel 3G/HD/SD-SDI Reclocking Distribution Amplifier with RollCall

Technical Specification

Inputs and Outputs

Signal Input

SDI input

Input cable length Up to 70m Belden 1694A

@ 3 Gbit/s

Up to 140m Belden 1694A

@ 1.5 Gbit/s

Up to 350m Belden 1694A

@ 270 Mbit/s

Note: When using mixed HD and SD inputs it is recommended that cable lengths do not exceed the HD specification of 140m.

Signal Outputs

SDI outputs x 4 per input

ASI Compatible Outputs

IQSDA3448-2A/B - Serial out 1/2, 1/3, Serial out

2/3, 2/4, Serial out 3/2, 3/4

IQSDA3400-2A/B - Serial out 1/1, 1/2, Serial out

2/2, 2/3, Serial out 3/3

Controls

Indicators

OK (Green) Power CPU OK (Green flashing)

Input 1 OK (Green), Bypass (Orange),

Loss (Red)

OK (Green), Bypass (Orange), Input 2 Loss (Red)

Input 3 OK (Green), Bypass (Orange),

Loss (Red)

RollCall Functions

Auto, 3G, HD, SD, DVB-ASI, Bypass (reclocking Input 1 (2) select

Input status Present, Loss/Unknown,

Data Rate

Input 1 (2, 3) Type Logging

Input 1 (2, 3) Data Rate Input 1 (2, 3) Present Input 1 (2, 3) Error Input 1 (2, 3) Loss

RollTrack controls On/Off, Index, Source, Address, Command,

Status, Sending

RollTrack outputs Unused

Input 1 (2, 3) Present Input 1 (2, 3) Rate Unknown

Input 1 (2, 3) Loss Input 1 (2, 3) 3G Input 1 (2, 3) HD Input 1 (2, 3) SD

Other Controls

User memories Name, save and recall 16 user memories

Specifications

Electrical 3Gbit/s SDI, SMPTE 424M

1.5Gbit/s HD-SDI, SMPTE 292M

270 Mbit/s SDI, SMPTE 259M-C / DVB-ASI Connector / format BNC/75ohm panel jack on standard SAM

connector panel

>-15dB (270Mbit/s, 1.5Gbit/s) Return loss

>-10dB (3Gbit/s)

Output jitter SD-SDI 0.2 UI (10Hz) / 0.2 UI (1KHz)

3G/HD-SDI 1.0 UI (10Hz) / 0.2 UI (100KHz)

Power Consumption

Module power consumption:

IQSDA3448-2A3 5W Max (A frames) IQSDA3448-2B3 5 PR Max (B Frames) IQSDA3400-2A3 6W Max (A frames) IQSDA3400-2B3 5 PR Max (B Frames)

IQSDA10/11

Reclocking SD-SDI Distribution Amplifier

The IQSDA10/11 provides up to fifteen re-clocked equalized outputs operating with 270 Mbit/s SDI signals, or seven non-inverting outputs suitable for 270 Mbit/s DVB-ASI signals. Dual channel version available with three outputs per input.

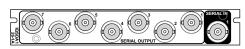
Features

- Performs equalization and re-clocking of serial 4:2:2 and DVB-ASI signals
- Provides up to 15 buffered outputs for SDI signals and 7 for DVB-ASI signals
- Input equalizer and re-clocking allows for use as a line receiver/ distribution amplifier
- Input signal loss indicator
- Single and dual channel versions available
- · RollCall remote control and monitoring

Why should you choose this module?

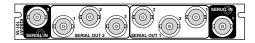
- Re-clocking distribution amplifier ensures there are no jitter problems in the system
- Dual channel version ideal for monitoring or space constrained applications
- Input equalization ensure maximum cable lengths can be used
- Can be used in either serial 4:2:2 or DVB-ASI systems
- Fan-out can be either 7 or 15, depending on the chosen module version
- · RollCall remote control and monitoring

Order codes



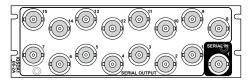
IQSDA1001-1A

Reclocking SDI/DVB-ASI DA with RollCall control and monitoring. 1 SDI/DVB-ASI input, 7 SDI/DVB-ASI outputs.



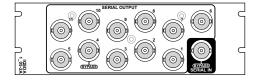
IQSDA1101-1A

Reclocking SDI DA with RollCall control and monitoring. 2 SDI/DVB-ASI inputs, 3 SDI/DVB-ASI outputs per input.



IQSDA1006-2A

Reclocking SDI DA with RollCall control and monitoring. 1 SDI input, 15 SDI outputs (outputs 1-7 DVB-ASI compatible).



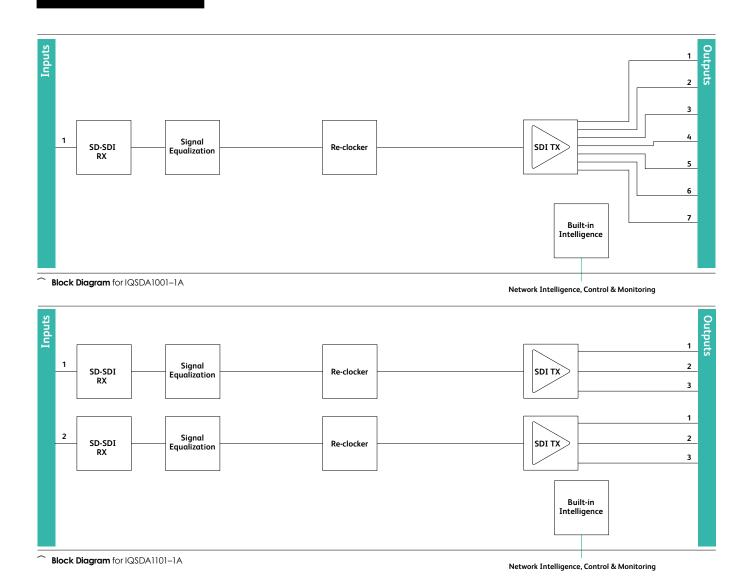
IQSDA1005-2A

Reclocking SDI DA with RollCall control and monitoring. 1 SDI input, 10 SDI outputs, relay bypass for input to output 4.

For more details on enclosure types please refer to Frames and Hardware Section.

IQSDA10/11

Reclocking SD-SDI Distribution Amplifier



IQSDA10/11

Reclocking SD-SDI Distribution Amplifier

Technical Specification

Inputs and Outputs

Signal Inputs

Standards SMPTE 259M-C-1997, DVB-ASI

Connector / format BNC/75ohm panel jack on standard SAM

connector panel

Signal Outputs

Serial digital IQSDA1001-1A: 7 SDI/DVB-ASI, IQSDA1006-2A: 15

SDI (1-7 DVB-ASI compatible), IQSDA1005-2A: 11 SDI (1-5 DVB-ASI compatible), relay bypass on output 4, IQSDA1000-1: 5 SDI/DVB-ASI, IQSDA1002-2: 11 SDI (1-5 DVB-ASI compatible),

IQSDA1101-1A: 3 SDI/DVB-ASI per input

SMPTE 259M-C-1997, DVB-ASI Standards Connector / format

BNC/75ohm panel jack on standard SAM

connector panel

Note: Do not cascade more than 5 modules when

using relay bypass rear panel version.

Card Edge and RollCall Controls

Functions Available via RollCall Only Input status Present, Loss Input status Logging

RollTrack controls On/Off, Index, Source, Address, Command,

Status, Sending RollTrack outputs (1-16) Unused

Input OK

Input Lost

Indicators

Status OK (Green), Warning (Yellow), Error (Red)

Specifications

Input return loss Better than 15 dB to 270 MHz

Maximum input cable

length 220 m (up to 150m combined input and output

cable length, relay bypass version)

Output return loss Better than 15 dB to 270 MHz

Insertion delay 20 ns nominal SDI output level 800 mV nominal

Power Consumption

Module power

IQSDA10 - 3.5 W (A Frames) consumption

3 PR (B Frames) IQSDA10 relay bypass - 4.25 W (PR)

IQSDA11 - 4 W (A Frames)

IQSDA11 -4 PR (B Frames)

IQVDA00/01

Analog Video Distribution Amplifier with RollCall Control

The IQVDA00 provides up to 14 equalized analog video outputs. Features include; adjustable gain and equalization, and full remote control and status reporting.

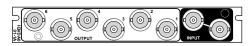
Features

- Up to 14 high quality outputs
- Balanced loop-through input
- Terminating input option on single width rear panel allows extra output
- 35 MHz bandwidth
- Adjustable gain and equalization
- Equalization for RG59U/Belden 8263 or PSF1/2/Belden 8281 (link selectable)
- Full RollCall remote control and signal identification
- Sync and burst level warnings
- Automatic gain control (AGC) with respect to sync height
- · Automatic equalization (ACC) with respect to burst height

Why should you choose this module?

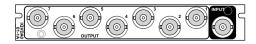
- Ideal distribution amplifier where input cable configuration is likely to change, such as OB trucks
- Remote control of gain and equalization
- Equalization for 3 different cable types, up to 300 meters for Belden 1694A
- Automatic gain and equalization control mode available
- Sync and burst level warnings provided for low level signals
- 35 MHz bandwidth allows it to be used with HDTV component signals
- Differential input for excellent common mode rejection

Order codes



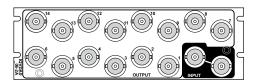
IQVDA0001-1A

Analog Video DA with RollCall. Loop-through input, 6 outputs.



IQVDA0101-1A

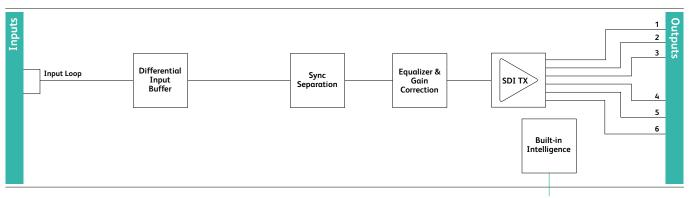
Analog Video DA with RollCall. Terminating input, 7 outputs.



IQVDA0006-2A

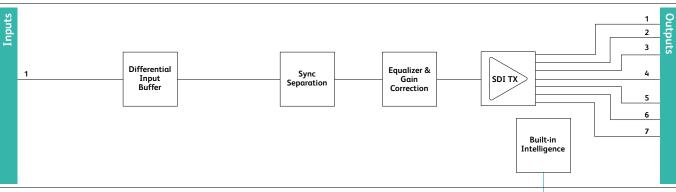
Analog Video DA with RollCall. Loop-through input, 14 outputs.

For more details on enclosure types please refer to Frames and Hardware section.



Block Diagram for IQVDA0001-1A

Network Intelligence, Control & Monitoring



Block Diagram for IQVDA0101-1A

Network Intelligence, Control & Monitoring

IQVDA00/01

Analog Video Distribution Amplifier with RollCall Control

Technical Specification

Inputs and Outputs

Signal Input

Video 1 Balanced loop-through (terminating input

option for single width rear panel)

Signal Outputs

Video Up to 14 Unbalanced Outputs

Controls

Controls via RollCall

Gain ±4 dB in steps of 0.05 dB

Typical Equalizer Performance

Belden 1694A

0-300 m +0.1 dB to 10 MHz 0-300 m +0.2 dB to 30 MHz

Belden 8281 (PSF1/2)

0-300 m +0.1 dB to 10 MHz 0-300 m +0.1 dB; -0.4 dB to 30 MHz

Belden 1855A

0-200 m +0.1 dB to 10 MHz 200-300 m +0.1 dB; -1.5 dB to 10 MHz

RG59B/U

0-100 m +0.1 dB to 15 MHz 100-300 m +0.1 dB; -1.5 dB to 15 MHz

NK 0.6/2.8

0-150 m +0.1 dB to 15 MHz 0-150 m +0.1 dB; -0.5 dB to 30 MHz

AGC [On/Off] - All recognized SD Sources
ACC [On/Off] - Composite Sources Only
Signal identification Line standard - PAL, NTSC, 625 MONO, 525
MONO, 1080p24, 1080i50, 1080i60, 720p50,

720p60, 720p25, 720p30, UNKNOWN Off, On (Back Porch) and Sync tip

Signal level Sync and Burst amplitude ±10%

Logging Signal Level Warning, Line Standard, Burst level

warning

Indicators

Selectable clamp

Power OK CPU OK

Status OK (Green), Warning (Yellow), Error (Red)

Specifications

Frequency Response

(Without equalization) 10 kHz - 10 MHz ± 0.1 dB

10 MHz - 30 MHz ± 0.2 dB

35 MHz <-1 dB

Differential gain Unity Gain - Better than 0.2% Differential phase Unity Gain - Better than 0.2°

Signal/noise ratio 10 kHz – 7 MHz - Better than -66 dB (Unweighted)

Linearity Better than 0.1% 50 Hz tilt K50Hz Better than 0.1%

Output D.C. <90 mV

Output return loss Better than 40 dB to 5.5 MHz, 35 dB to 30 MHz

Maximum output level 2.4 V pk to pk @ 30 MHz into 75 ohms

Insertion delay 20 n

Y C gain/ delay inequality <1%, <1 ns K2T, KPB Better than 0.1%

Max. input level +6 dB

CMRR Better than 60 dB at 50 Hz, 40 dB 50 Hz to 8 MHz

Input return loss

(powered) Better than 40 dB to 5.5 MHz, 35 dB to 30 MHz

Input return loss

(un powered)

Input impedance

Headroom

Output impedance

Better than 33 dB to 30 MHz

>22 k ohms

+6 dB

75 ohms ±1%

Gain Unity ±1% as supplied Clamp rejection 8 dB typical at 50 Hz

Power Consumption Module power

consumption 3W Max (A Frames)

2 PR (B Frames)

Mechanical

Complies with Restriction of Hazardous Substances in Electrical and Electronic Equipment (RoHS) Directive

(2002/95/EC).

EMC Performance Information

Environment Commercial and light industrial E2

Peak mains inrush current following a 5 second

mains interruption No mains input

Performance nformation Immunity to conducted common-mode

RF interference (EN 55103 2 immunity

phenomenon I6): Interference is just visible on critical picture material when a video input or output is subjected to modulated RF at a level

of 3 V

IQVDA02/03

Analog Video Distribution Amplifier

The IQVDA02/03 provide up to 14 equalized analog video outputs.

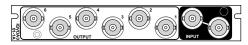
Features

- Up to 14 high quality outputs
- Balanced loop-through input
- Terminating input option allows extra output
- 35 MHz bandwidth
- Equalizer, better than ±0.1 dB to 15 MHz with 100 m RG59 cable

Why should you choose this module?

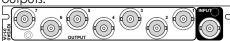
- Ideal budget distribution amplifier for analog video applications
- Maintenance of video quality ensured by the 35 MHz frequency response
- Equalizer ensures the flat response (±0.1 dB) to 15 MHz necessary for quality distribution

Order codes



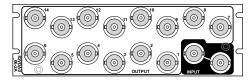
IQVDA0201-1A

Analog Video DA. Loop-through input, 6 outputs.



IQVDA0301-1A

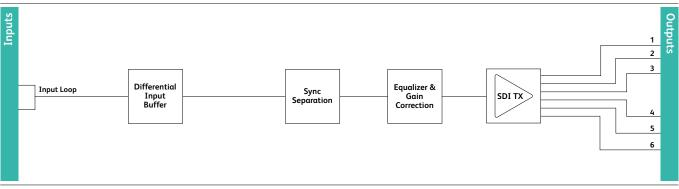
Analog Video DA. Terminating input, 7 outputs.



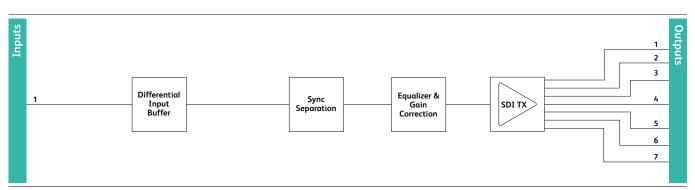
IQVDA0206-2A

Analog Video DA. Loop-through input, 14 outputs.

For more details on enclosure types please refer to Frames and Hardware section.



Block Diagram for IQVDA0201-1A



Block Diagram for IQVDA0301-1A

IQVDA02/03

Analog Video Distribution Amplifier

Technical Specification

Inputs and Outputs

Signal Input

Video 1 Balanced loop-through (terminating input

option)

Signal Outputs

Video Up to 14 Unbalanced Outputs

Card Edge and RollCall controls

Control Ranges

Gain +6 dB to -4 dB typical

Equalization Equalizes up to 100 m of RG59 to 15 MHz ±0.1 dB

Indicators

Power OK Sync detect OK (Green)

Specifications

Frequency response 0-100 m RG59U (or equivalent)

15 MHz ±0.1 dB typ. -0.33 dB at 20 MHz typ. -3 dB at 36 MHz Better than 0.1%

Differential gain
Differential phase
Better than 0.1%
Better than 0.1%

Signal/noise ratio

Better than 75 dB rms. (unified weighting filter)

50 Hz tilt K50 Hz Better than 0.5%

Output D.C ±45 mV max. ±10 mV typical

Insertion delay 17 ns Max. input level +6 dB

CMRR Better than 55 dB at 50 Hz
Better than 45 dB at 250 Hz
Input return loss Better than 50 dB at LF

Better than 40 dB at 5 MHz Better than 36 dB at 10 MHz

Headroom +6 dB
Output impedance 75 ohms

Output impedance 75 ohms ±1%

Output isolation

Better than 38 dB to 5 MHz
Better than 36 dB to 10 MHz
Output return loss

Better than 36 dB to 5 MHz
Better than 36 dB to 5 MHz
Better than 33 dB at 10 MHz

Unity ±1% as supplied

Power Consumption

Module power

Gain

consumption 3 W Max (A Frames)

2 PR (B Frames)

IQAES00

Single/Dual Stream AES/EBU Distribution Amplifier

The IQAES00 digital audio distribution amplifier can receive digital audio from up to 500 m of RG59B cable for unbalanced inputs, or up to 150 m of AES approved cable for balanced inputs. The unit can be configured to provide up to 10 re-clocked outputs for a single input or up to 5 outputs per input for 2 inputs. Digital audio sample rates of 32, 44.1, 48 and 96 kHz can be automatically detected, however any input sample rates between 32 and 96 kHz may be applied.

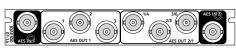
Features

- Can receive digital audio from up to 150 m of AES cable (balanced inputs) or 500 m of RG59B or equivalent cable (unbalanced inputs)
- Automatic detection of 32, 44.1, 48 and 96 kHz sample rates
- Configurable for 1 input to 10 re-clocked outputs, or 2 inputs to 5 reclocked outputs per input (dependent on rear panel type)
- Balanced and unbalanced I/O available simultaneously
- · Channel status monitoring
- RollCall reporting of input lock, Non-PCM audio and PCM audio, sampling frequency (32, 44.1, 48, 96 kHz and unknown), consumer mode, channel mode, channel status – CRC error and byte 1

Why should you choose this module?

- High quality distribution amplifiers for AES/EBU digital audio
- Operates with all normal professional sampling rates, 32, 44.1, 48 and 96 kHz
- Simultaneous balanced and unbalanced output configuration enables use as an AES format conversion module
- Status monitoring and input lock reporting through RollCall remote control, provides error checking

Order codes



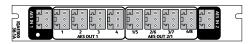
IQAES0001-1A

Single/Dual stream AES DA. Unbalanced AES. Configurable for 1 input to 6 outputs or 2 inputs to 3 outputs per input.



IQAES0010-1A

Single/Dual stream AES DA. Balanced D-type AES audio connections. Configurable for 1 input to 10 outputs or 2 inputs to 5 outputs per input.



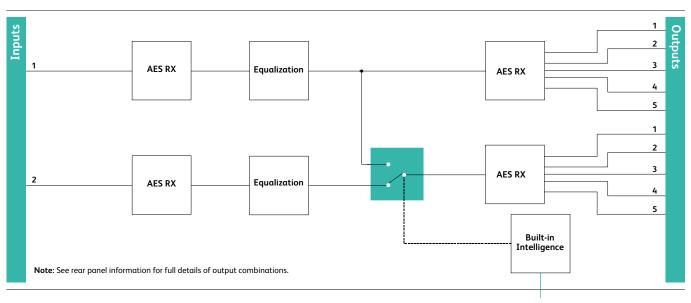
IQAES0036-1A

Single/Dual stream AES DA. Balanced screwterminal AES audio connections. Configurable for 1 input to 8 outputs or 2 inputs to 4 outputs per input.

For more details on enclosure types please refer to Frames and Hardware section.

IQAES00

Single/Dual Stream AES/EBU Distribution Amplifier



Block Diagram for IQAES0010-1A

Network Intelligence, Control & Monitoring

*Display's Channel Status information (Byte 1

CRC error (broken framing) - Pro mode only

CRC error (broken framing) - Pro mode only

[unknown; 2-channel; 1-channel; primary/ secondary; stereo] – Pro mode only

*Unknown, 32, 44.1, 48, 96 kHz detection

*Unknown, 32, 44.1, 48, 96 kHz detection

Technical Specification

Inputs and Outputs

Signal Inputs

Digital audio input 1/2 x AES/EBU Standards (balanced) AES3-1992

Standards (unbalanced) AES3-1992, SPDIF, SMPTE 276M

Signal Outputs

Digital audio AES/EBU, up to 10

Note: See rear panel details for output options

Standards (balanced) AFS3-1992

Standards (unbalanced) AES3-1992, SPDIF, SMPTE 276M

Card Edge and RollCall Controls

Card Edge Controls (also available via RollCall)

Indicators

Power up or CPU fault Good = Off/Fault = Red

CPU running but input 1 not detected (both inputs or input 1 when in single

Input detected = Off/Not Detected = Yellow channel mode)

CPU running but input 2 not detected (both inputs or input 1 when in single

channel model Input detected = Off/Not detected = Yellow

Normal operation with input detected (either input or input 1 when in

Input not detected = Off/Input detected = single channel mode)

Green

Functions available via RollCall only

Input mode Single/Dual PCM/non-PCM PCM/non-PCM decision masks

Restart unit

Reporting (* also Logged)

Input 1 lock detect *No input present *No input present Input 2 lock detect

Input 1 channel status

monitor

*Display's Channel Status information (Byte 1

bits 0-3)

Input 2 channel status monitor

Input 1 channel status

warning Input 2 channel status

warning

Channel mode

Input 1 sample rate Input 2 sample rate Input 1 type

Input 2 type

RollTrack outputs (0-15)

RollTrack controls

*PCM, *Non-PCM On/Off, Index, Source, Address, Command,

*PCM, *Non-PCM

Status, Sending

Unused Input 1 missing

Input 1 OK

Input 1 CS Mode

Input 1 PCM Input 1 non-PCM

Input 1 SR Unknown Input 1 32k, 44.1k, 48k, 96k

Input 2 missing Input 2 OK Input 2 CS Mode Input 2 PCM Input 2 non-PCM Input 2 SR Unknown

Input 2 32k, 44.1k, 48k, 96k

IQAES00

Single/Dual Stream AES/EBU Distribution Amplifier

Technical Specification cont...

Specifications

Input impedance Balanced 110 ohm Unbalanced 75 ohm

Sampling frequency

range

32 – 96 kHz

Cable length

Balanced, >150 m of AES3 Cable

Unbalanced, up to 500 m of RG59 or Equivalent

Output impedance

Balanced 110 ohm Unbalanced 75 ohm

Output signal level

Balanced 3 V pk to pk min Unbalanced 1 V ±0.1 V pk to pk

Performance

@ 48 kHz TBD Group delay Jitter rejection 0.006 UI Re-clocking Yes

Power Consumption

Module power

consumption

3W Max (A Frames) 2.5 PR (B frames)

Single/Dual Channel Analog Audio Distribution Amplifier

The IQADA00 provides dual analog inputs with up to five outputs per input, or a single analog input with up to ten outputs.

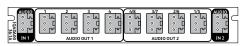
Features

- Configurable for 1 input to 10 outputs, or 2 inputs to 5 outputs per input (dependant on rear panel type)
- Very low THD+N
- Output gain remotely adjustable from +24 dB to -24 dB with fine control
- +24 dBu headroom

Why should you choose this module?

- Ideal stereo distribution amplifier for large analog audio applications
- Maintenance of audio quality ensured by very low THD+N and 24 dBu input headroom
- Up to 10 balanced transformerless outputs

Order codes



IQADA0036-1A

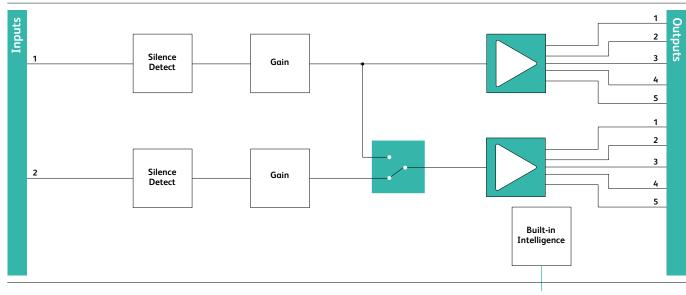
Single/Dual Channel Analog DA. Balanced Screw-terminal Audio Connections. Configurable for 1 input to 8 outputs or 2 inputs to 4 outputs per input.



IQADA0010-1A

Single/Dual Channel Analog DA. Balanced D-type Audio Connections. Configurable for 1 input to 10 outputs or 2 inputs to 5 outputs per input.

For more details on enclosure types please refer to Frames and Hardware section.



Block Diagram for IQADA0010-1A

Network Intelligence, Control & Monitoring

Single/Dual Channel Analog Audio Distribution Amplifier

Technical Specification

Inputs and Outputs

Signal Inputs

Analog 2 channels balanced via screw-terminal or

D-type connector

Signal Outputs

Analog

4 (5) per input channel balanced via screw-

terminal (or D-type connector)

Good = Off/Fault = Red

Note: Configurable for 1 input to 8 (10) output

operation

Card Edge and RollCall Controls

Indicators

Power up or CPU fault CPU running but input 1

not detected (both inputs or primary input

when in single channel

mode)

Input detected = Off/Not Detected = Yellow

CPU running but input 2 not detected (both inputs or primary input when in single channel

mode)

Input detected = Off/Not detected = Yellow

Normal operation with input detected (either input or primary input when in single channel

mode)

Input not detected = Off/Input detected =

Green

Controls

Mode Single, Dual channel

Fine gain adjustment ± 0.5 dB additional to the coarse gain level,

separately adjustable for each input

Functions Available via RollCall

Gain (separate L and R) +24 dB to -24 dB in 0.5 dB steps

Silence detect Level adjustable, - 15 to -25 dBu in 1 dB steps

Warning timer 1 to 60s (for silence detection)

Reporting (* also Logged)

Silence detected *Silence Detected (L and R)

RollTrack controls On/Off, Index, Source, Address, Command,

Status, Sending

RollTrack Unused

Input 1 Present Input 1 Silent Input 2 Present Input 2 Silent Input 2 Silent **Specifications**

Analog input / output

level Headroom set to: +24 dBu (17.5 V pk to pk) Gain

at Unity

Analog input impedance 10 k Ohms (600 Ohm Option)

Analog output

impedance Balanced < 50 ohms

Total harmonic distortion + noise <-86 dBu (0.005%) at 700 Hz, 24 dBu input and 0

<±0.2 dB @ 0 dB

dB gain

Noise floor <-90 dBu 0 dB gain (20 Hz to 20 kHz)

Gain accuracy Gain error (channel 1 to channel 2) Common mode

<±0.2 dB @ 0 dB

rejection <-60 dB (20 Hz to 20 kHz)

Frequency response +0.1 dBu to -0.3 dBu (20 Hz to 20 kHz with

reference to 1 kHz)

Channel 1 to 2 cross talk <-90 dB Headroom (in and out) 24 dBu

Power Consumption

Module power

consumption 6.5 W (A Frames)

3.5 Pr (B Frames)

Analog Audio Distribution Amplifier - 2 x 7 Outputs

The IQADA01 provides dual analog inputs with up to seven outputs per input, or a single analog input with up to 14 outputs.

Features

- Configurable for 1 input to 14 outputs, or 2 inputs to 7 outputs per input
- Very low THD+N
- Output gain remotely adjustable from +24 dB to -24 dB with fine control
- +24 dBu headroom

Why should you choose this module?

- Ideal stereo distribution amplifier for large analog audio applications
- Maintenance of audio quality ensured by very low THD+N and 24 dBu input headroom
- Up to 14 balanced transformerless outputs

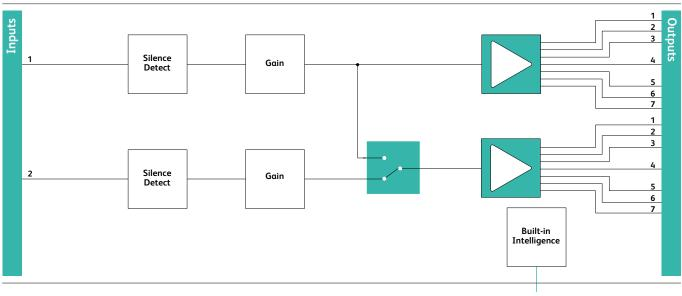
Order codes



IQADA0110-1A

Single/Dual Channel Analog DA. Balanced D-type Audio Connections. Configurable for 1 input to 14 outputs or 2 inputs to 7 outputs per input.

For more details on enclosure types please refer to Frames and Hardware section.



Block Diagram for IQADA0110-1A

Network Intelligence, Control & Monitoring

Analog Audio Distribution Amplifier - 2 x 7 Outputs

Technical Specification

Inputs and Outputs

Signal Inputs

Analog 2 channels balanced via 25 way Dtype

connector

Signal Outputs

Analog 7 per input channel balanced via 25 way

D-type connector

Note: Configurable for 1 input to 14 output

operation

Card Edge and RollCall Controls

Indicators

Power up or CPU fault Good = Off/Fault = Red

CPU running but input 1 not detected (both inputs or primary input when in

single channel mode) Input detected = Off/Not Detected = Yellow

CPU running but input 2 not detected (both inputs or primary input when in

single channel mode) Input detected = Off/Not detected = Yellow

Normal operation with input detected (either input or primary input when in single channel

mode) Input not detected = Off/Input detected =

Green

Controls

Mode Single, Dual channel

Fine gain adjustment ±0.5 dB additional to the coarse gain level,

separately adjustable for each input

Functions Available via RollCall

Gain (separate L and R) +24 dB to -24 dB in 0.5 dB steps

Silence detect Level adjustable, - 15 to -25 dBu in 1 dB steps

Warning timer 1 to 60s (for silence detection)

Reporting (* also Logged)

Silence detected *Silence Detected (L and R)

RollTrack controls On/Off, Index, Source, Address, Command,

Status, Sending

RollTrack Unused

Input 1 Present Input 1 Silent Input 2 Present Input 2 Silent **Specifications**

Analog input/output

level Headroom set to: +24 dBu (17.5 V pk to pk) Gain

t Unity

Analog input Impedance 10 k Ohms (600 Ohm Option)

analog output Impedance

Balanced <50 ohms

Total harmonic distortion + noise <-94 dBu (0.002%) at 700 Hz, 24 dBu input and 0

dB gain

Gain accuracy <±0.2 dB @ 0 dB

gain error (channel 1 to channel 2) <±0.2 c

to channel 2) $<\pm 0.2$ dB @ 0 dB Common mode

rejection <-70 dB (20 Hz to 20 kHz)

Frequency response ±0.1 dB(20 Hz to 20 kHz with reference to 1 kHz)

Channel 1 to 2 cross talk <-110 dB at 1 kHz

Headroom (in and out) 24 dBu (Note: a maximum of 3 outputs can

be driven at 24 dBu when using 600 Ohm

terminations)

Power Consumption

Module power

consumption 6.5 W Max (A Frames)

4.5 PR (B Frames)

IQADBBG

Multi-standard Analog Black Burst Generator with Genlock

The IQADBBG generates up to 8 precision black burst outputs in multiple standards.

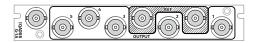
Features

- Multi-Standard Black Burst Generator
- PAL/NTSC/PAL-M,/PAL-N,/SECAM
- Up to 8 composite outputs
- Full genlock with 0° ScH Output
- Genlock phase controls with 0.1° resolution
- Up to 2 line genlock offset
- 10-bit oversampled DAC
- · Pattern generator
- · VITS insertion
- SECAM Dr, Db locking to PAL switch

Why should you choose this module?

- 8 x composite reference outputs
- Full genlock with 0° ScH Output
- Up to 2 line genlock offset
- 10-bit oversampled DAC

Order codes

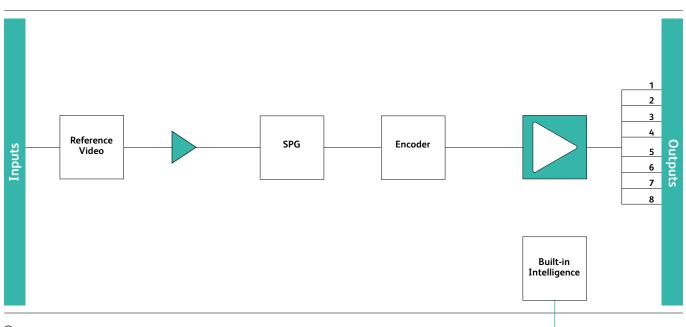


IQADBBG-1A

Genlockable Black Burst Generator PAL/NTSC.

5 outputs.

For more details on enclosure types please refer to Frames and Hardware section.



IQADBBG

Multi-standard Analog Black Burst Generator with Genlock

Technical Specification

Inputs and Outputs Signal Inputs

Reference input Composite or black burst

Signal Outputs

Analog composite Up to 8 encoded

Card Edge and RollCall Controls

Card Edge Controls (also available via RollCall)

Standard PAL/ NTSC/PAL-M PAL-N/SECAM
Test pattern select Black, Color bars, various test lines

VITS insert On/Off
Genlock mode Internal lock/Subcarrier lock

Genlock H-Phase offset ±1.9 lines NTSC pedestal On/Off

SECAM color ident

signal (bottles) On/Off SECAM chroma carrier On/Off Level adjust ±0.5 dB

Preset unit Returns all controls to preset condition

Indicators ...

Power supplies Or

No reference

ScH error Reference ScH error >~20°

Specifications

Signal Inputs
Reference input

Standard PAL/ NTSC/PAL-M PAL-N/SECAM

Composite or black burst

reference level Standard level ±3 dB

Signal Outputs

Output level error <1% as supplied

Output return loss Better than -35 dB to 5.8 MHz

ScH phase 0°±2°

SECAM FOR, FOB Standard ±0.7 kHz
DB DR deviations Standard ±2 kHz
Free run stability ±10 ppm typical

Power Consumption

Module power

consumption 5.5 W Max (A Frames)

5 PR (A Frames)

Blank Page

Video Processing

Keyers & logo inserters

In order to enable images or logos to be added prior to transmission the range also includes both HD and SD-SDI linear keyers and logo inserters. The keyers feature both linear and luma keying and automatic fade up/down capability. As well as operating with the RollCall control and monitoring system the keyers can interface with external systems using RS-422 control. When combined with SAM's Kahuna switcher this allows seamless integration via the Kahuna control GUI enabling direct keying control and reporting.

The logo inserters can add customer configured logos at any point in the active picture region of the SDI stream. Logo operation can be controlled via RollCall template, GPI or RollTrack triggers, and logos can be efficiently downloaded over the RollCall network via a PC application and stored in non-volatile memory.

For Related Modules see: SD-HD Conversion Section IQSYN33 in Synchronizers

IQDLY30

3G/HD/SD-SDI Video Delay Module

The IQDLY30 module provides extended video delay in 3G/HD/SD-SDI systems for applications such as adding profanity delay or matching delays in virtual studios. IQDLY30 provides up to 6.5s of 3G-SDI delay, 13s of HD-SDI delay and 37s of SD-SDI delay and transparently passes all associated ancillary data including embedded audio and metadata.

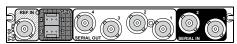
Features

- Delay 3G/HD/SD-SDI video signals by up to:
 - 6.5s for 3G-SDI
 - 13s for HD-SDI
 - 37s for SD-SDI
- Delay control in frames, lines and pixels, with optional frame synchronizer
- Passes entire video stream including embedded audio and ancillary data
- Embedded audio, and ancillary data is delayed to match the video
- Input loss detection default output of black or freeze
- 4 GPIOs, each configurable as a general purpose input or output
- 16 x user memories, save/recall/rename
- · RollCall control and monitoring compatible

Why should you choose this module?

- Provides flexible delay adjustment for multi-format SDI signals
- May be used to match long system delays elsewhere such as: Profanity delays, Virtual studio graphics, MPEG encoders/decoders, Audio processing, Multi-channel audio compression, Signal re-entry on master control inputs, HD radio links
- Full RollCall and SNMP compatibility allows easy integration with SAM, or third party, network management systems providing an all-inclusive monitoring and control solution

Order codes



IQDLY3000-1A3

3G/HD/SD-SDI Video Delay Module, 2 SDI inputs, 4 SDI outputs, 4 GPIs, Ref input (with Synchronizer option).

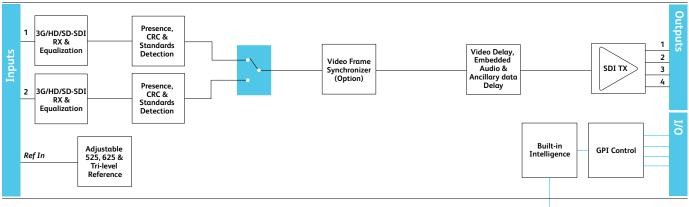
IQDLY3000-1B3

3G/HD/SD-SDI Video Delay Module, 2 SDI inputs, 4 SDI outputs, 4 GPIs, External & Frame reference inputs (with Synchronizer option).

Software Options IQOPTK-SYN

Frame synchronizer option for IQDLY30

For more details on enclosure types please refer to Frames and Hardware section.



Block Diagram for IQDLY30

Network Intelligence, Control & Monitoring

IQDLY30

3G/HD/SD-SDI Video Delay Module

Technical Specification

Inputs and Outputs

Signal Inputs

SDI Inputs 23

Input Cable Length Up to 100m Belden 1694A @

3 Gbit/s

Up to 190m Belden 1694A @

1.5 Gbit/s

>350m Belden 1694A @

270 Mbit/s

Analog Reference 1 x Analog Reference input

Black (HD tri-level and SD bi-level) and Black Burst

(SD bi-level)

SD bi-level – RS170A HD Tri-level – SMPTE 240M,

274M and 296M

Signal Outputs

SDI Outputs x 4

Control Interface

GPI 4 x Closing contact I/O interface (ST)

Controls

Indicators

Power OK (Green)
CPU OK (Green flashing)

Status OK (Green), Warning (Yellow), Error

(Red)

Input 1-2 3G-OK (Blue), HD-OK (Green), SD-OK (Yellow),

Loss (Red)

Reference OK (Green – tri-level), OK (Yellow – bi-level),

Loss (Red)

Genlock & Video Delay

Genlock Mode Free-run, Lock to Reference, Lock to input
Genlock H-Phase ± 1H in pixel clock steps

Genlock V-Phase ± 1F in 1 line steps
Video H-Delay 0 – 1 Line in pixel clock steps
Video V-Delay 0 – 1 Frame in 1 line steps

Video Bulk Delay

1125(1080)/50P (level A) 0 - 342 Frames, 6.84 sec 1125(1080)/59P (level A) 0 - 400 Frames, 6.67 sec 0 - 343 Frames, 13.72 sec 1125(1080)/25i 1125(1080)/29i 0-401 Frames, 13.38 sec 750(720)/50P 0 - 680 Frames, 13.60 sec 750(720)/59P 0-838 Frames, 13.98 sec 525(480)/29i 0 - 1112 Frames, 37.10 sec 0 - 933 Frames, 37.32 sec 625(576)/25i

Video Standards 1125(1080)/50P (level A),

1125(1080)/59P (level A),

1125(1080)/25i, 1125(1080)/29i, 750(720)/50P, 750(720)/59P, 525(480)/29i, 625(576)/25i **Default Video Output**

Type Freeze, Black

Default Video Output

Standard Last Known Good, 1125(1080)/50P (level A),

1125(1080)/59P (level A), 1125(1080)/25i, 1125(1080)/29i, 750(720)/50P, 750(720)/59P,

525(480)/29i, 625(576)/25i

Other Controls

User Memories 16 x Save, Recall, Rename

Memory Naming User configurable naming of memories 1 – 16 Information Window Video Input Status, Reference (Genlock) Info,

Reference Input Status

Factory Default Resets all module settings to factory specified

default values and clears memories.

Default Settings Resets all module settings to factory specified

defaults but does not clear memories.
Software restart of the module

Module Information Reports following module information:

Software version, Serial number, Build number, KOS version, Firmware versions, PCB versions

Specifications

Restart

Electrical 3Gbit/s SDI, SMPTE 424M

1.5Gbit/s HD-SDI, SMPTE 292M

270 Mbit/s SDI, SMPTE 259M-C / DVB-ASI

Connector / Format BNC/ 75ohm panel jack on standard IQ connector panel

Return loss >-15dB (270Mbit/s, 1.5Gbit/s)

>-10dB (3Gbit/s)

Output Jitter SD-SDI 0.2 UI (10Hz) / 0.2 UI (1KHz)

HD-SDI 1.0 UI (10Hz) / 0.2 UI (100KHz) 3G-SDI 2.0 UI (10Hz) / 0.2 UI (100KHz)

Reference Source External – HD Tri-Level / SD bi-level / Input Video

syncs

Electrical Black (HD tri-level and SD bi-level) and Black Burst

(SD bi-level)

SD bi-level – RS170A

HD Tr-level – SMPTE 240M, 274M and 296M

Connector / Format BNC/75 ohm panel jack on

standard IQ connector panel

Analog Reference Return Loss

SD bi-level > 40 dB to 5.5 MHz

HD tri-level > 30 dB to 30 MHz

Synchronizer

Minimum delay 2us (to 7us, dependent upon hysteresis state)

Synchroniser hysteresis window

200

Embedded Audio Delay

Same delay as for the video data

Ancillary Data Delay Same delay as for the video data

Power Consumption

Module Power Consumption

17.5 W Max (A Frames) 17.5 PR (B Frames)

IQLOG00

HD/SD-SDI Logo Inserter

The IQLOG00 provides logo insertion for HD-SDI 1.5 Gbit/s or SD-SDI 270 Mbit/s signals. The unit is capable of adding up to 2×10^{-5} KD or 4×10^{-5} SD static 10^{-5} bit color logos into the SDI stream at any point within 4:2:2 boundaries of the active picture. Up to 2.6 M pixels of logo storage is available. Logo control is via RollCall template, GPI or RollTrack triggers, and logos can be efficiently downloaded over the RollCall network via a PC application and stored in non-volatile memory.

Features

- Serial digital logo insertion for HD/SD-SDI signals
- Ability to insert 2 logos into an HD-SDI signal or 4 logos into an SD-SDI signal
- Control of horizontal and vertical logo positioning at any point within 4:2:2 boundaries of the active picture
- Logo storage capacity of 2.6M pixels
- User defined logos can be loaded over a PC network with direct support for TGA, TIFF or BMP based files
- Video and alpha-channel processing at 10 bits to 4:2:2:4 resolution
- Totally transparent to ancillary data
- Smooth fade with dedicated manual or automatic (GPI) fade control
- Standards/formats supported:
 - -720/50p, 1080/50i, 576/50i
 - -720/59p, 1080/59i, 480/59i
- In-built test pattern generator
- User defined input failure logo
- Input loss detection input pass through, black, pattern or logo
- Input SDI, EDH and ANC data checking, reporting and insertion
- 4 active HD/SD-SDI outputs
- 2 x GPIs for control of logo on/off
- 32 x user memories
- 60 x logo memories
- GPI recall of user and logo memories
- RollCall control and monitoring compatible

Why should you choose this module?

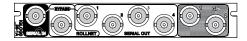
- Adds multiple static HD or SD sized, full 10-bit, color logos at any point in the active picture region of the SDI stream (within 4:2:2 boundaries)
- Control of logo position, fade/cut, available from RollCall control templates to enable maximum operational flexibility
- Logo memory store/recall available for rapid changes between program logos
- Logo importer application available from the SAM web site to enable customer logos to be downloaded from a PC to the module via the RollCall network

Order codes



IQLOG0026-1A

HD-SDI and SD-SDI Logo Inserter. 4 outputs, 2 GPIs.



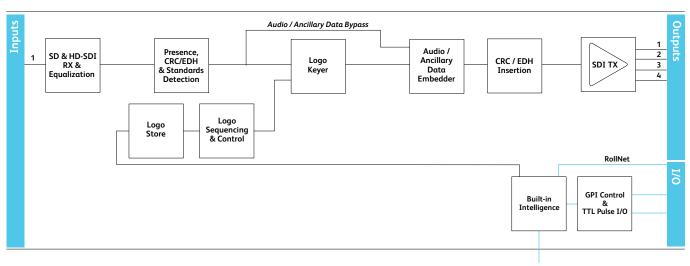
IQLOG0038-1A

HD-SDI and SD-SDI Logo Inserter with relay input bypass. 4 outputs, 2 GPIs

For more details on enclosure types please refer to Frames and Hardware section.

IQLOG00

HD/SD-SDI Logo Inserter



Block Diagram for IQLOG0026-1A

Network Intelligence, Control & Monitoring

Technical Specification

Inputs and Outputs

Signal Inputs

Inputs 1 x HD/SD Serial Digital

Electrical 1.5 Gbit/s HD-SDI, SMPTE 292M/296M

270 Mbit/s SDI, SMPTE 259M-C

Connector / format BNC/75 ohm panel jack on standard SAM

connector panel

Input cable length $$\operatorname{Up}$ to 140m Belden 1694A @ 1.5 Gbit/s (40m $^{\circ}$

input cable length and 35cm output cable length, relay bypass version. Belden 1694A @ 1.5 $\,$

Gbit/s)

Up to 350m Belden 1694A @ 270 Mbit/s $\,$

Note: Specified cable lengths are a guide only. Exact cable length performance will depend on the quality of the cable used, the SDI video rate and the system setup. It is advisable not to cascade modules using the relay rear version although it may be possible if the interconnecting cable lengths are kept to an absolute minimum.

Return loss >15 dB 100 KHz - 1.5 GHz

Relay bypass versions;

Input return loss >-8dB (when not in BYPASS mode)
Output return loss >-8dB (when not in BYPASS mode)

Signal Outputs

Outputs 4 x HD/SD Serial Digital

Electrical 1.5 Gbit/s HD-SDI, SMPTE 292M/296M

270 Mbit/s SDI, SMPTE 259M-C

Connector / format BNC/75 ohm panel jack on standard SAM

connector panel

Return loss >15 dB 100K to 1.5 GHz

Control Interface

GPI 2 x GPI

Format: TTL compatible

Connector: BNC/75 ohm panel jack on standard SAM connector panel

RollCall 1 x RollNet Interface Format: 2.5 Mbit/s

Connector: BNC/75 ohm panel jack on standard SAM connector panel

Important Information

Please note that in order to support the IQLOG00 module and provide the ability to download Logos it is essential to have an ethernet connection to the system. This can be achieved through a RollPCI or RollUSB RollNet adapter in a PC, or with an Ethernet style RollCall Gateway card installed in any IQH3A or IQH1A frame connected on the same RollNet network as the IQLOGxx card. This is now fitted as standard into all new IQH3A-S frames, but customers adding IQLOG00 modules to existing frames must check both the type of 3U frame and version of gateway card installed. Compatible frames will have one of the following part numbers: IQH3A-E-P, IQH3A-S-0 and IQH3A-S-P.

Compatible gateway card part numbers are: RCIF3U2Y (software version 3.5 or later) or RCIF3U2B/2C (software version 5.2 or later).

Card Edge and RollCall Controls

Indicators

Power OK (Green)
CPU running OK (Green flashing)
FPGA running OK (Yellow flashing)

Status OK (Green), Warning (Yellow), Error (Red)

Input Active (Green)
SDI error Error (Red)

IQLOG00

HD/SD-SDI Logo Inserter

Technical Specification cont...

Controls
Video Controls

No Input or Invalid Standard Input loss detect

Input standards list 1125(1080)/29i

1125(1080)/25i 750(720)/59p 750(720)/50p 525(480)/29i 625(576)/25i

CRC/EDH checking

Output standard Manual Select / Follows Input Pattern/ Black / Input / Logo Default video output

Pattern Enable / H-Scroll

Pattern type 100% Color Bars, 75% Color Bars SMPTE Bars,

Tartan Bars, Pluge Ramp, H Sweep, Pulse and

Bar, Burst

Logo Controls (*for each Logo)

Fade In/ Fade Out (unit fades in/out to/from *Fade

maximum transparency value in user defined

fade times)

*Cut Cut In/ Cut Out (unit cuts in/out to/from

maximum transparency value instantly) Note:

Overrides fade in/out function

*Logo fade in time 0.00 seconds to 60.00 seconds in 0.01 s steps *Logo fade out time 0.00 seconds to 60.00 seconds in 0.01 s steps 0% (maximum visibility) to 100% (not visible) in *Logo transparency

1% steps

Pauses the fade action

*Fade state indicator 0 to 100%

Logo selection filters All Logos / HD Logos / SD Logos / HD 720 / HD

1080 / SD PAL / SD NTSC

*Logo H position -100.000% to +200.000% in 0.01 Steps. Also

adjustable by direct numerical entry in pixels -100.000% to +200.000% in 0.01 Steps. Also

adjustable by direct numerical entry in lines

Recall / Save / Rename 60 locations Logo memory

Other Controls

*Logo V position

GPI configuration Unused / Input / Output

GPI trigger Edge

Pattern, Black, Display Logo 1 to 4, Logo and **GPI** input

User Channel Memories

GPI output Input OK / Pattern / Black / Logo1-4 Displayed /

Logo 1-4 CRC Error / Any Logo CRC Error

32 x Save / Recall / Rename User memories

Factory defaults Returns all settings to factory defaults **RollCall Features**

Input Type, Status, Std., Errors, Error Secs, ANC Video input logging

Errors, ANC Error Secs Audio state logging Input Embedded 1-8 State Audio type logging Input Embedded 1-8 Type Output logging State, Type, Standard

Logo 1-4 State, Logo 1-4 Name, Logo 1-4 CRC Logo logging

Errors, Logo CRC Errors

Misc logging Serial No., OS Version, Build No., Hardware

version, Firmware Version, Up Time

Disable / Name / Any Log server

RollTrack controls Source, Address, Command, Status, Sending RollTrack sources

(Internal or detected device states that trigger the sending of RollTracks) Unused, Input Present, Input Loss, De-embed 1-8 Present, De-embed

1-8 Lost, GPI 1-2 High, GPI 1-2 Low, GPI 1-2

InActive, Logo 1-4 Displayed

Setup Product, Software version, Build No, KOS

Version, Serial No., Firmware No., PCB No., Factory Default, Restart, Unit Name, Logo

Memory Management

Diagnostics Select Test, Diagnostic Errors, Stop Tests, Test Id:,

Last Error

Logo download Note: The logo download software supports the

following files: TGA (with embedded key), BMP, RGB (SGI), TIFF, JPEG, PNG (with embedded

key), GIF, PPM, PBM, PGM and PCX

User Status Monitoring

Information window Selects the information to be displayed in the

Unit Status Window: Video Status/Standard Wide Screen Signalling

Status/Type

Embedded Audio Status/Type

Unit status window Provides real-time updated information for

the parameters selected by the Information

Window

Specifications

Video standards 1125(1080)/29i

1125(1080)/25i 750(720)/59p 750(720)/50p 525(480)/29i 625(576)/25i

Video delay

Logo limits Maximum Logo file storage capacity of 2.6 M

Channel status

Handled and checked information

Power Consumption

Module power consumption

8.5 W Max (A Frames)

7 PR (B Frames)

8.9 W Max - relay bypass version

HD/SD-SDI Linear Keyer

The IQDSK00 provides a simple and straightforward linear or luma keying capability for HD/SD-SDI video streams. The unit provides a dedicated program output along with selectable preview/program outputs which include a clean feed option. Being transparent to ancillary data allows the IQDSK00 to pass any embedded audio or metadata and this combined with a short signal delay makes the module suitable for all operational environments. As well as operating with the RollCall control and monitoring system the IQDSK00 can interface with external systems using RS-422 control. When combined with SAM Kahuna switcher this allows seamless integration via the Kahuna control GUI enabling direct keying control and reporting.

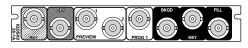
Features

- Background, Fill, and Key Inputs
- Linear and Luma Key Modes
- Dedicated Program output, and two independently selectable preview or program outputs
- 2 independently selectable preview outputs showing preview, program, program pre-fade, Background (clean feed), Fill, Key, Matte, pattern and Processed Key signals
- Fade to black on Program Output with adjustable duration
- · Self-key capability using fill input to provide key signal
- · Matte generation and capture
- Dissolve/Cut Mix mode
- Key opacity control (0-50%)
- Maintains valid output with background input fail, with option of switching to Fill input or Matte source
- Internal Processing to at least 12-bit accuracy
- Ancillary data can be passed from the Background input, Fill input or blanked
- Relay input bypass option background to program output 1
- 2 GPIs and 1 GPI/O which can operate as a Tally output
- Remote trigger of Fade Up/Down action using GPI control
- External keyer control via RS422 interface on double width versions
- SMPTE 424M compatible hardware for future proof upgrade path
- RollCall remote control and monitoring

Why should you choose this module?

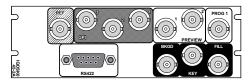
- Linear and luma key modes provides keying for a variety of sources
- External control via RS422 interface enables direct keyer control from production switchers like SAM Kahuna
- Key layer cut or fade operation for the program output enables flexibility for instant or timed transitions
- Selectable clean feed (Background) output for editing and archive purposes
- Emergency input to output bypass option allows added protection for critical signal paths or 24/7 operations

Order codes



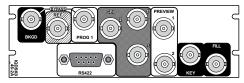
IQDSK0026-1A

HD/SD-SDI Linear Keyer. 1 program, 2 selectable preview SDI outputs.



IQDSK0045-2A

HD/SD-SDI Linear Keyer. 1 program, 2 selectable preview SDI outputs, external control interface via RS-422.

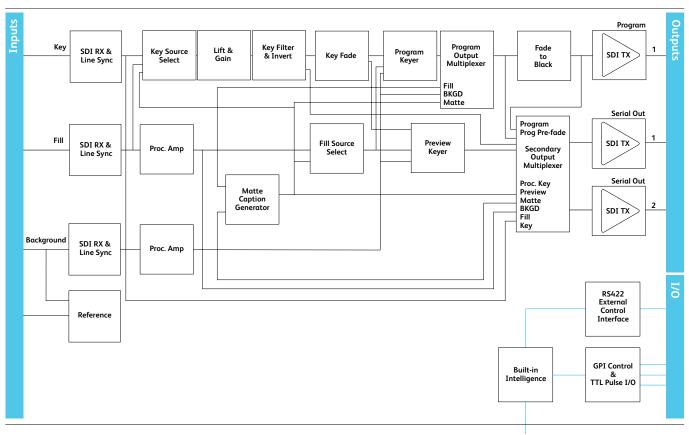


IQDSK0046-2A

HD/SD-SDI Linear Keyer. 1 program, 2 selectable preview SDI outputs, external control interface via RS-422, relay bypass for background input to program output.

For more details on enclosure types please refer to Frames and Hardware section.

HD/SD-SDI Linear Keyer



Block Diagram for IQDSK0045-2A

Network Intelligence, Control & Monitoring

±6 dB in 0.1 dB steps

±6 dB in 0.1 dB steps

±100 mV in 0.8 mV steps

Technical Specification

Inputs and Outputs

Signal Inputs Serial digital

Background (bkgd) Serial digital key (key)

Serial digital fill (fill) Standards

Analog reference (ref) Standards

Signal Outputs

Serial digital (prog 1) Serial digital (preview 1, 2) Standards

1 x SDI Program

2 x SDI Preview (independently selectable) 1.5 Gbit/s HD-SDI, SMPTE 292M/296M 270 Mbit/s SDI, SMPTE 259M-C

HD Tri-sync / SD Bi-sync, SMPTE 274M, RS170A

1 x BNC Terminated in 75 Ohms

1.5 Gbit/s HD-SDI, SMPTE 292M/296M 270 Mbit/s SDI, SMPTE 259M-C

Control

GPI RS422 remote control 2 closing contact style inputs+1 I/O via BNC 9 pin D type connector

Controls

Controls Bkgd / fill luma gain

adjust

Bkgd / fill chroma gain

adjust

Bkgd / fill black level

adjust

Fill picture position

Key picture position Key gain

0 - 13.686 (0x0000 - 0xFFFF) Key lift On / Off (selecting 'on' fades to black, off returns to program setting)

Program fade to black

Program fade to black time

Default program output Preview output 1 and 2

select

0 - 2047 Frames (0x0000 - 0x0800) in steps of 1 field (preset to 100)

-10% - +110% (0x800 - 0x7ff) in 0.1% steps

Approx. +600ns in 148ns (SD) or 27ns (HD) steps

Approx. +600ns in 74ns (SD) or 13.5ns (HD) steps

Fill, Matte, Color Bars, Black

Independent selection for each output of: Preview, Program, Program prefade, Bkgd I/P, Fill I/P, Key I/P, Processed Key, Matte, Black,

Color Bars

Analog Reference / Background Input (Note: Genlock mode Fill and Key inputs can be up to 1 line earlier, but not later than the background input in this

mode)

HD/SD-SDI Linear Keyer

Technical Specification cont...

Reference default On Ref. loss use background input. If

background input not valid use fill input,

otherwise free-run

Genlock H phase ± 1 H, adjustable in 13.5 ns steps for HD, or ± 0.5 H,

in 37ns steps for SD

Ancillary data select Background Input / Fill Input

Ancillary data blanking Blank for HANC and/or VANC (Program output,

Preview selection: Program, Program pre-fade,

Background only)

Pattern generator On/Off – EBU Color Bars (Preview Out Only)

Keyer Controls

Keyer control RollCall/RS422 Keyer mode Linear, Luma

Key source Key Input / Matte / Fill Input (Self-Key)

Fill source Fill Input / Matte

Key invert Off / On

Keyer enable
Off / On (cut or fade on/off the keyer)
Fade enable
Off / On (fade function enabled when ON)
Keyer fade time
0 – 2047 Frames (0x0000 - 0x0800) 1 field (preset

to 100)

Mix enable Off / On (dissolve or cut to the set mix level)

Note: Keyer/Mix enable priority.

Cannot both be selected at the same time. Selecting one of these functions will de-select

the other if already enabled

Mix level 0 - 100% in 1% steps (100% = Full Key) (Preset to

50%)

Key opacity Key fade level 50% to 100% (100% = Key full-on)

Memory 16 x Store / Name / Recall

GPI/O function* GPI – Programmable to recall any memory

(and toggle between 2 selectable memories)

GPO (output closed

when true) Key Tally On, Key Fade Up, Key Fade Down, Full

Key (100% mix) enabled, Bkgd Lost, Fill Lost and

Key Lost

* Note: GPI's functional whether Keyer control selected to RollCall or RS422.

Preset unit Returns all settings to factory defaults

Matte Controls

Matte select Single Color (default)/ Frame Store

Frame store capture

source Background Input (default)/ Fill Input
Frame capture Activates capture from selected input
Frame store status Captured = frame stored, Empty = not stored

 Matte hue
 0 - 360° (preset - 0°)

 Matte saturation
 0 - 100% (preset 0%)

 Matte luminance
 0 - 100% (preset 0%)

Indicators

Power OK (Green)
CPU running OK (Green flashing)

FPGA running OK (Green flashing)

OK (Green flashing)

Status OK (Green), Warning (Yellow), Error (Red)

Background input
Key input
OK (Green)
Fill input
OK (Green)
OK (Green)

Additional Controls via RollCall Remote Control

System

Logging Input Status*

Input Standard*
Reference Status
ANC Error (Bkgd, Fill)
EDH Error*, Error-Time*,
EDH Error-Seconds*
CRC Error*, Error-Time*,
CRC Error-Seconds*
* Background, Key and Fill

HD/SD-SDI Linear Keyer

Technical Specification cont...

Specifications

Input cable length Up to 140 m Belden 1694A @ 1.5 Gbit/s

(40m input cable length and 35m output cable length, relay bypass version. Belden 1694A @ 1.5 $\,$

Gbit/s)

Up to 350 m Belden 1694A @ 270 Mbit/s

Note: Specified cable lengths are a guide only. Exact cable length performance will depend on the quality of the cable used, the SDI video rate and the system setup. It is advisable not to cascade modules using the relay rear version although it may be possible if the interconnecting cable lengths are kept to an absolute minimum.

 $\begin{array}{ll} \mbox{Serial output level} & 800 \ \mbox{mV} \pm 10\% \\ \mbox{Output overshoot} & < 70 \ \mbox{mV} \end{array}$

Output return loss Better than -15 dB
Output jitter HD LF< 1 UI, HF< 0.2 UI

 $\label{eq:sdef} \text{SD} < 0.2 \, \text{UI}$ Minimum delay

(when locked to

background input) HD - 3ls SD - 5ls

Input return loss Better than -15 dB

Relay bypass versions

Input return loss >-8dB (When not in BYPASS mode)
Output return loss >-8dB (When not in BYPASS mode)

Reference Input

Electrical Black (HD tri-level and SD bi-level) and Black

Burst (SD bi-level) SD bi-level – RS170A

HD tri-level – SMPTE 240M, 274M and 296M
Connector / format BNC/75 ohm panel jack on standard SAM

connector panel

Analog reference

return loss SD bi-level <-40 dB to 5.5 MHz

HD tri-level <-35 dB to 30 MHz

Video Standards

1125(1080)/29i, 1125(1080)/25i 750(720)/59p, 750(720)/50p, 525(480)/29i, 625(576)/25i 1125(1080)/30i, 1125(1080)/30p 1125(1080)/29p, 1125(1080)/25p 1125(1080)/24p, 1125(1080)/23p

750(720)/60p,

Note: All inputs must be the same standard.

EMC Performance Information

Environment Commercial and light industrial E2

Peak mains inrush current following a 5 second mains

interruption No Mains Input

Performance

information No performance degradations or cable length

limitations

Power Consumption

Module power

consumption 8.5 W Max (A Frames)

8 PR (B Fames)

9 W max (PR) – Relay Bypass Version

Audio Processing

The increasing use of digital technology has created new ways of processing audio signals - ways that were not needed or not possible in the analog domain.

IQ Modular audio processing modules provide a wide range of functions to meet the diverse requirements of the digital facility.

The IQ audio processing modules provide a broad range of functions including synchronization, routing, embedded audio processing, and sample rate conversion.

All modules can be controlled by the SAM RollCall or RollMap control and monitoring systems and, where appropriate, support RollTrack to ensure accurate synchronization of audio to its associated video signal.

Since RollTrack operates through the internal RollCall remote control network, this powerful function has no need for further external connections.

For Related Modules see: Embedded Audio Section IQUDC34 in SD-HD Conversion

HD/SD-SDI 16 Channel AES/EBU Re-embedder with Dolby E/D Decoder

The IQDBD00 provides an integrated Dolby E/D decoding and re-embedding solution for HD-SDI 1.5 Gbit/s or SD-SDI 270 Mbit/s signals. As well as providing embedding or de-embedding for up to 16 PCM audio channels, eight AES/ EBU streams, it can de-embed and decode Dolby E data to output as AES or re-embed into the video stream. Dolby E features include automatic Dolby E/D alignment with the video signal, and metadata decoding and output to RS485. PCM audio processing features include tracking audio delay, gain, phase invert, mixing, Dolby E/D pair routing and separate channel level routing. Video features include proc. amp controls and up to 12 frames of delay.

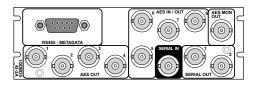
Features

- Embed unbalanced or balanced AES audio onto HD/SD-SDI video streams with channel level control
- De-embed existing audio channels and output them to unbalanced or balanced AES
- Decode Dolby E or D compressed audio and either output to AES or re-embed into the HD/SD-SDI stream
- Associated Dolby E metadata is output in RS485 format
- Standards supported:
 - HD-SDI to SMPTE292M/274M/296M
 - SD-SDI to SMPTE259M-C
- Channel-level control allows up to 16 individual embedded audio channels to be swapped-over or swapped out
- 4 off 4 channel assignable audio mixers
- Audio proc. amp and delay
- Audio delay channels include selectable fixed delay and tracking delays selectable for any pair
- Tracking audio delay which seamlessly tracks the video delay or external RollTrack inputs
- Dolby E support pair routing and automatic realignment and synchronization to the video frame boundary
- Any group of embedded audio may be passed unchanged if not selected for processing
- Video delay feature, up to 12 frames
- · Video controls including video gain and offset
- 16 x user memories
- Independent horizontal and vertical ancillary data blanking
- Input SDI, CRC, EDH and ANC data checking and reporting
- In-built test pattern generator
- Input loss detection input pass through or black/pattern/freeze
- Naming of audio output channels for easy identification

Why should you choose this module?

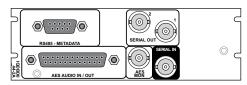
- Powerful audio processing module to decode Dolby E audio signals for content and level monitoring
- Metadata output allows downstream Dolby Encoders to repurpose the audio signals correctly
- Adjustable video delay to match Dolby E decoder delay
- Advanced Dolby E alignment functions enable accurate timing to be maintained throughout the signal path
- Suitable for synchronous or asynchronous embedding and de-embedding applications using AES audio
- Suitable for multi-lingual audio applications thanks to channel-level control and up to sixteen channel operation

Order codes



IQDBD0043-2A

HD/SD-SDI 16 Channel de-embedder with Dolby E decoder. 2 HD/SD-SDI outputs, 4 AES/EBU unbalanced outputs, 4 AES/EBU unbalanced configurable input/outputs, 1 AES/EBU unbalanced monitor output, Dolby E Metadata output.

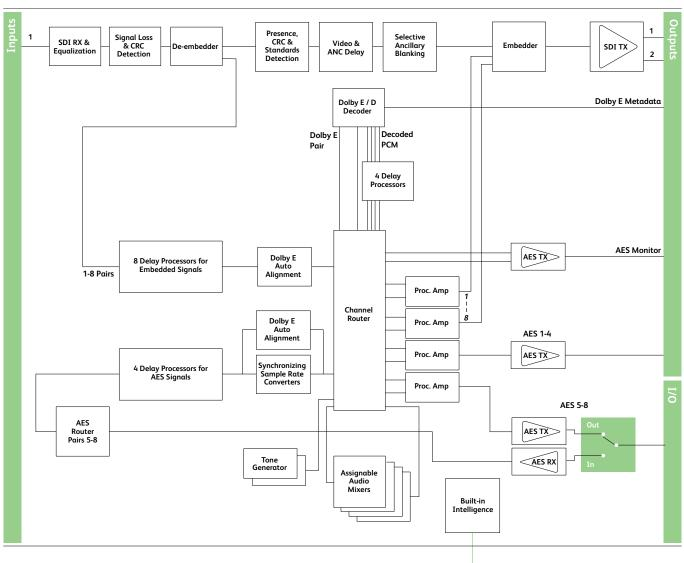


IQDBD0144-2A

HD/SD-SDI 16 Channel de-embedder with Dolby E decoder. 2 HD/SD-SDI outputs, 4 AES/EBU balanced outputs, 4 AES/EBU balanced configurable input/outputs, 1 AES/ EBU unbalanced monitor output, Dolby E Metadata output.

For more details on enclosure types please refer to Frames and Hardware section.

HD/SD-SDI 16 Channel AES/EBU Re-embedder with Dolby E/D Decoder



Block Diagram for IQDBD0043-2A

Natwork Intelligence Control & Manitorina

Technical Specification

Inputs and Outputs

Video Signal Inputs

Digital video 1 x Serial Digital Input

Electrical 1.5 Gbit/s HD-SDI, SMPTE 292M, SMPTE 299M

270 Mbit/s SDI, SMPTE 259M-C

Connector / format BNC/75 ohm panel jack on standard SAM

connector panel

Up to 350 m Belden 1694A @ 270 Mbit/s

Return loss >-15 dB

Video Signal Outputs

Digital video 2 x Serial Digital Outputs
Electrical 1.5 Gbit/s HD-SDI, SMPTE 292M
270 Mbit/s SDI, SMPTE 259M-C

Connector / format BNC/75 ohm panel jack on standard SAM

connector panel

Audio Signal Inputs/Outputs

Unbalanced AES/EBU

AES audio I/O

(software selectable) 4 Unbalanced AES audio outputs 4 Unbalanced AES audio monitor

output Connector / format

onnector / format BNC/75 ohm panel jack

Balanced AES/EBU

AES audio I/O

output

(software selectable) 4 Balanced AES audio outputs 4 Balanced

Connector / format AES audio monitor

1 Unbalanced

25 Way D-Type / 110 ohm panel mounted

1 Unbalanced

Connector / format BNC/75 ohm panel jack

HD/SD-SDI 16 Channel AES/EBU Re-embedder with Dolby E/D **Decoder**

Technical Specification cont...

RS422 Metadata

9 Way D-Type panel mounted Connector

Controls

Indicators

Power OK (Green) CPU OK (Green flashing) **FPGA** OK (Orange flashing)

Status OK (Green), Warning (Orange), Error (Red)

OK (Green) Lock Error (Red) SDI error

RollCall Features

Audio Controls

Embedded audio types PCM (to AES3)/Data (SMPTE 337M inc. Dolby E)/

Mixed (Passes any channel status information

present)

Channel routing Output channels routed from Dolby E decoder,

AES inputs 5 to 8, SDI 16 embedded channels

from any group, test tone and silence Normal distribution/Audio Prioritized

Pass/Blank/Embed Embedded group

Channel Status Handling and Checking

Dolby E auto line

Embedder priority

selection Define Dolby Eembed line for each video

standard

Dolby E decoder routing Channels routed from AES inputs 5 to 8, SDI 16

embedded channels from any group

Output side control proc.

Independent Gain, Mute, and Polarity control - gain and polarity

over embedded output channels. +12 dB to -66

dB in 0.1 dB steps

Channel 1 Delay sources Coarse manual delay

Up to +2 s in 0.25 ms steps, common to any 1 and 2

selected pairs.

Fine manual delay

1 and 2 Up to ±0.25 ms in 5 µs steps, common to any

selected pairs

Dolby E delay

(alignment) Auto/Manual

Variable audio delay

control source Up to 0.5 s from RollTrack + Video Delay

Channel 2 Delay sources Coarse manual delay

1 and 2 Up to +2 s in 0.25 ms steps, common to any

selected pairs

Fine manual delay

1 and 2 Up to +0.25 ms in 5 µs steps, common to any

selected pairs

Dolby E delay (alianment)

Auto/Manual

Variable audio delay

control source Up to 0.5 s from RollTrack + Video Delay Tone Setup

1 kHz, 2 kHz, 4 kHz, mute @ -20 dBFS or -18 dBFS Frequency

Video Controls

Output standard Select, Follow Input

Standards list Select video standards for automatic follow

Black level ±200 mV in steps of 1 mV ±6 dB in steps of 0.1 dB. Master video gain Y gain ±6 dB in steps of 0.1 dB. Cb/Cr gain ±6 dB in steps of 0.1 dB.

Pattern select Black, 100% Color Bars, 75% Color Bars, SMPTE

Bars, Tartan Bars, Pluge Ramp, H Sweep, Pulse &

Bar, Burst

Blank ancillary data Blank All, Blank HANC, Pass All, Pass when

Output Standard equals Input Standard VBI line blank Individual lines for each video standard

Manual freeze On/Off Freeze Field/Frame Video channel control Y On/Off, C On/Off

Default video output Pattern / freeze/ black / run through

Metadata Controls

TBA

Other Controls

16 x Save / Recall / Rename User memories

User configurable naming of the input and Input / output names

output AES/EBU, embedded audio and mixer

channels

RollCall Features

Video Status Logging

Embedded Audio Status O/P Audio Status O/P Audio Level Status O/P Dolby E Status **AES Input Status AES Output Status**

Embedded audio output status, level and type

Embedded Dolby E output timing status (pairs

RollTrack controls Source, Address, Command, Status, Sending Unused, Video Delay, Input Present, Input Loss, RollTrack sources

Output Freeze, Output Unfreeze, Embedded Audio (Pairs 1-8) AES Audio (Pairs 5-8)

HD/SD-SDI 16 Channel AES/EBU Re-embedder with Dolby E/D Decoder

Technical Specification cont...

Specifications

Video Standards

750(720)/59p, 750(720)/50p, 1125(1080)/29i, 1125(1080)/25i 525(480)/29i, 625(576)/25i

Horizontal Timing
Delay adjustment
Vertical timing

0 to 1 output line in steps of 1 pixel
Horizontal and Vertical timing
0 to 1 output frame in steps of 1 line

Minimum delay HD – 15 µs SD – 42 µs

Video delay HD - 1120 pixels to 11 Frames + 820 pixels SD - 570

32 channels @ 24-bit

pixels to 11 Frames + 420 pixels

Internal audio processing

Audio resolution

Embedded audio

handling HD - 24-bit synchronous 48 kHz to SMPTE 299M

SD - 20-bit synchronous 48 kHz to SMPTE 272M-A Inputs: 32 kHz/ 44.1 kHz/48 kHz synchronous or

asynchronous to video stream. Outputs: 48kHz synchronous to the video stream. Up to 24-bit, (20 MSBs embedded in SD-SDI stream)

Audio delay Minimum: 0.75 ms for data signals and embedded input pairs; 3 ms for AES pairs

Maximum 2.5 s

Power Consumption

Module power

consumption 18.5 W Max (A frames)

17 PR (B Frames)

IQDBE00-03

HD/SD-SDI 16 Channel AES/EBU Re-embedder with Dolby E/D Encoder

The IQDBE00 provides an integrated Dolby E/D encoding and re-embedding solution for HD-SDI 1.5 Gbit/s or SD-SDI 270 Mbit/s signals. As well as providing embedding or de-embedding for up to 16 PCM audio channels, eight AES/EBU streams, it can de-embed multi-channel PCM audio and encode as Dolby E/D data to output as AES or re-embed into the video stream. Additional Dolby features include automatic Dolby E alignment with the video signal, and metadata input from RS485 to steer the encoder. Other audio processing features include PCM tracking audio delay, gain, phase invert, mixing, channel level routing and Dolby E pair routing. Video features include proc. amp controls and up to 12 frames of delay.

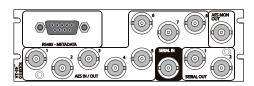
Features

- Encode multi-channel audio to Dolby E/D compressed audio and either output to AES or re-embed into the HD/SD-SDI stream
- Associated Dolby metadata can be accommodated via RS485 input
- Embed unbalanced or balanced AES audio onto HD/SD-SDI video streams with channel-level control
- De-embed existing audio channels and output them to unbalanced or balanced AES
- Standards supported:
 - HD-SDI to SMPTE292M/274M/296M
 - SD-SDI to SMPTE259M-C
- Channel-level control allows up to 16 individual embedded audio channels to be swapped-over or swapped out
- 4 off 4 channel assignable audio mixers
- · Audio proc. amp and delay
- Audio delay channels include selectable fixed delay and tracking delays selectable for any pair
- Tracking audio delay which seamlessly tracks the video delay or external RollTrack inputs
- Dolby E support pair routing and automatic re-alignment and synchronization to the video frame boundary
- Any group of embedded audio may be passed unchanged if not selected for processing
- Video delay feature, up to 12 frames
- · Video controls including video gain and offset
- 16 x user memories
- Independent horizontal and vertical ancillary data blanking
- Input SDI, CRC, EDH and ANC data checking and reporting
- In-built test pattern generator
- Input loss detection input pass through or black/pattern/freeze
- Naming of audio output channels for easy identification

Why should you choose this module?

- Powerful audio processing module to encode multi-channel audio into Dolby E/D for distribution throughout the broadcast facility or final transmission
- Metadata input allows the encoder to repurpose any previously coded audio signals correctly
- Adjustable video delay to match Dolby E/D encoder delay
- Advanced Dolby E alignment functions enable accurate timing to be maintained throughout the signal path
- Suitable for synchronous or asynchronous embedding and de-embedding applications using AES audio
- Suitable for multi-lingual audio applications thanks to channel-level control and up to sixteen channel operation

Order codes

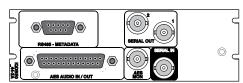


IQDBE0043-2A

HD/SD-SDI 16 Channel de-embedder with Dolby E encoder. 2 HD/SD-SDI outputs, 8 AES/ EBU unbalanced configurable input/outputs, 1 AES/EBU unbalanced monitor output, Dolby E Metadata input.

IQDBE0243-2A

HD/SD-SDI 16 Channel de-embedder with Dolby D encoder. 2 HD/SD-SDI outputs, 8 AES/ EBU unbalanced configurable input/outputs, 1 AES/EBU unbalanced monitor output, Dolby E Metadata input.



IQDBE0144-2A

HD/SD-SDI 16 Channel de-embedder with Dolby E encoder. 2 HD/SD-SDI outputs, 8 AES/ EBU balanced configurable input/outputs, 1 AES/EBU unbalanced monitor output, Dolby E Metadata input.

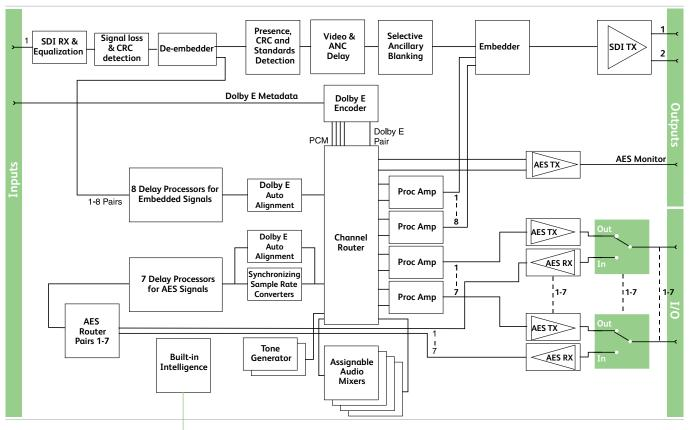
IQDBE0344-2A

HD/SD-SDI 16 Channel de-embedder with Dolby D encoder. 2 HD/SD-SDI outputs, 8 AES/ EBU balanced configurable input/outputs, 1 AES/EBU unbalanced monitor output, Dolby E Metadata input.

For more details on enclosure types please refer to Frames and Hardware Section.

IQDBE00-03

HD/SD-SDI 16 Channel AES/EBU Re-embedder with **Dolby E/D Encoder**



Network intelligence, control and monitoring

Block Diagram for IQDBE0043-2A

Technical Specification

In	puts	8.	Out	puts
	P010	-		. 0

Video Signal Inputs

Digital Video 1 x Serial Digital Input

1.5 Gbit/s HD-SDI, SMPTE 292M, SMPTE 299M Flectrical

> 270 Mbit/s SDI. SMPTE 259M-C

Connector / Format BNC/75 ohm panel jack on standard S&W

connector panel

Input Cable Length Up to 140 m Belden 1694A @ 1.5 Gbit/s Up to 350 m Belden 1694A @ 270 Mbit/s

 $> -15 \, dB$ Return loss

Video Signal Outputs

Digital Video 2 x Serial Digital Outputs Electrical 1.5 Gbit/s HD-SDI, SMPTE 292M

270 Mbit/s SDI, SMPTE

259M-C

Connector / Format BNC/75 ohm panel jack on standard S&W

connector panel

Audio Signal Inputs/Outputs

Unbalanced AES/EBU

AES Audio I/O (software selectable)

4 Unbalanced 4 Unbalanced

AES Audio Monitor

AES Audio Outputs

Output 1 Unbalanced Connector / Format BNC/75 ohm paneljack

Balanced AES/EBU

AES Audio I/O (software selectable)

4 Balanced 4 Balanced

Connector / Format

AES Audio Outputs 25 Way D-Type / 110 ohm panel mounted

AES Audio Monitor

1 Unbalanced Connector / Format BNC/75 ohm panel jack RS422 Metadata

9 Way D-Type panel mounted Connector

Controls Indicators

OK (Green) Power CPU OK (Green flashing) **FPGA** OK (Orange flashing) Status OK (Green)

Warning (Orange) Error (Red)

Lock OK (Green) SDI Error Error (Red)

RollCall Features **Audio Controls**

Embedded Audio Types PCM (to AES3)/

Data (SMPTE 337M inc.

Dolby E)/

Mixed (Passes any channel status information

present)

Output channels routed from Dolby E encoder, Channel routing

AES inputs 1 to 7, SDI 16 embedded channels

from any group, test tone and silence Normal distribution/Audio Prioritized

Embedder Priority Embedded Group Pass/Blank/Embed

IQDBE00-03

HD/SD-SDI 16 Channel AES/EBU Re-embedder with **Dolby E/D Encoder**

Technical Specification cont...

Channel Status handling and checking

Dolby E Auto Line selection

Define Dolby embed line for each video standard

Dolby Encoder routing

channels routed from AES inputs 1 to 7, SDI 16

embedded channels from any group

Output side control proc. - gain and polarity

Independent Gain, Mute, & Polarity control over embedded output channels. +12 dB to 66

dB in 0.1 dB steps

Channel 1 Delay sources Coarse Manual delay 1 & 2

Up to +2 s in 0.25 ms steps, common to any

selected pairs

Fine Manual delay 1 & 2 Up to ±0.25 ms in 5 µs steps, common to any

selected pairs.

Dolby delay (alignment) Auto/Manual Variable audio delay control source

Up to 0.5 s from RollTrack + Video Delay

Channel 2 Delay sources

Coarse Manual delay 1 & 2

Up to +2 s in 0.25 ms steps, common to any

selected pairs.

Fine Manual delay 1 & 2 Up to +0.25 ms in $5 \square$ s steps, common to any

selected pairs.

Dolby Edelay (alianment) Auto/Manual Variable audio delay control source

Up to 0.5 s from RollTrack + Video Delay

Tone Setup:

Frequency 1 kHz, 2 kHz, 4 kHz, mute @ -20 dBFS or -18 dBFS

Video Controls Select. Follow Input **Output Standard**

Standards List Select video standards for automatic follow

±200 mV in steps of 1 mV Black Level Master Video Gain ±6 dB in steps of 0.1 dB. ±6 dB in steps of 0.1 dB. Y Gain Cb/Cr Gain ±6 dB in steps of 0.1 dB.

Pattern Select Black, 100% Color Bars, 75% Color Bars, SMPTE Bars, Tartan Bars, Pluge Ramp, H Sweep, Pulse &

Bar, Burst

Blank Ancillary Data Blank All, Blank HANC, Pass All, Pass when

Output Standard equals Input Standard Individual lines for each video standard

Manual Freeze On/OffField/Frame Freeze Video Channel Control Y On/Off, C On/Off

Default Video Output Pattern / freeze/ black / run through

Metadata Controls

VBI Line Blank

Internal/External Metadata Source Last used (Valid)/Internal Reversion Mode

Metadata Program

Select Dialog Norm -31 dB to -1 dB User Presets Definable 1-4

Program Configuration Selectable standard presets

Stereo Downmix mode LtRt, LoRo

Extended Metadata

BSI1 & BSI2 settinas

Program Description User definable 2 x 19 Character

Other Controls

User Memories 16 x Save / Recall / Rename

Input/Output Names User configurable naming of the input and output AES/EBU, embedded audio and mixer

channels

RollCall Features

Video Status Logging

Embedded Audio Status O/P Audio Status O/P Audio Level Status O/P Dolby E Status **AES Input Status AES Output Status**

Embedded audio output status, level & type

(pairs 1-8)

Embedded Dolby E output timing status (pairs

1-8)

Dolby Encoder Status

RollTrack Controls Source, Address, Command, Status, Sending. RollTrack Sources

Unused, Video Delay,

Input Present, Input Loss, Output Freeze, Output

Unfreeze, Embedded Audio (Pairs 1-8)

AES Audio (Pairs 1-7)

Specifications

Video Standards

750(720)/59p, 750(720)/50p, 1125(1080)/29i, 1125(1080)/25i 525(480)/29i, 625(576)/25i

Horizontal Timina 0 to 1 output line in steps of 1 pixel. Delay Adjustment Horizontal and Vertical timing Vertical Timing 0 to 1 output frame in steps of 1 line.

Minimum Delay $HD - 15 \mu s$ SD - 42 us

HD - 1120 pixels to 11 Frames + 820 pixels Video Delay

SD - 570 pixels to 11 Frames + 420 pixels

Internal audio processing

32 channels @ 24-bit

Embedded audio

handling

HD - 24-bit synchronous 48 kHz to SMPTE 299M SD - 20-bit synchronous 48 kHz to SMPTE 272M-A Audio Resolution Inputs: 32 kHz/44.1 kHz/48 kHz synchronous or

asynchronous to video stream. Outputs: 48kHz synchronous to the video stream. Up to 24 bit, (20 MSBs embedded in SD-SDI stream).

Minimum: 0.75 ms for data signals and embedded input pairs; 3 ms for AES pairs

Maximum 2.5 s

Power Consumption Module Power

Audio Delay

Consumption 18.5 W Max(A Frames)

17 PR (B Frames)

IQEAS00

3G/HD/SD-SDI Embedded Audio Shuffler and Processor

The IQEAS00 provides embedded audio channel shuffling or HD-SDI at 3Gbit/s or 1.5 Gbit/s, or SD-SDI 270 Mbit/s with 16-channel embedded audio processing. Including 2 SDI inputs with input format detection the IQEAS00 also has a video proc. amp providing complete control over the video levels, and audio processing features including Dolby E autoalignment, audio delay, gain, and invert.

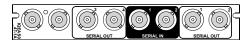
Features

- 3G/HD/SD-SDI multi-format working with processing for 16 channels of embedded audio present on the incoming SDI stream
- Standards supported:
 - 3G-SDI to SMPTE 424M/425M level A & B compatible
 - HD-SDI to SMPTE292M/274M/296M
 - SD-SDI to SMPTE259M-C
- · Audio proc-amp features including channel level (Sub-frame) routing, adjustable delay, independent gain, invert and mute control
- · Any group of embedded audio may be passed unchanged, processed or blanked
- Embedded Dolby E support pair routing, delay and Dolby E header alignment
- Able to pass all ancillary data with independent HANC and VANC blanking control
- Input loss detection default output of black/pattern/freeze
- Can be used as a video delay, up to 9 frames
- Video proc. amp controls including video gain, offset and hue
- In-built test pattern generator and audio tone generator
- 16 x user memories, save/recall/rename
- RollCall control and monitoring compatible

Why should you choose this module?

- Cost effective module for shuffling incoming audio feeds to align with in-house channel mapping and provide everyday processing **functions**
- · Full RollCall and SNMP compatibility allows easy integration with SAM, or third party, network management systems providing an allinclusive monitoring and control solution

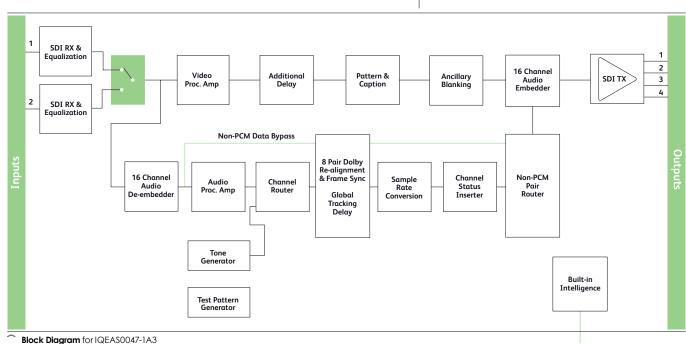
Order codes



IQEAS0047-1A3, IQEAS0047-1B3

3G/HD/SD-SDI Embedded Audio shuffler and Processor. 2 inputs, 4 outputs

For more details on enclosure types please refer to Frames and Hardware section.



IQEAS00

3G/HD/SD-SDI Embedded Audio Shuffler and Processor

Technical Specification

Inputs & Outputs

Signal Inputs

SDI Inputs

Up to 70m Belden 1694A @ 3 Gbit/s Input 1 Cable Length

Up to 160m Belden 1694A @ 1.5 Gbit/s >350m Belden 1694A @ 270 Mbit/s

Input 2 Cable Length Up to 60m Belden 1694A @ 3 Gbit/s

Up to 100m Belden 1694A @ 1.5 Gbit/s

Up to 100m Belden 1694A @ 270 Mbit/s

Signal Outputs

SDI Outputs

Controls

Indicators

Power OK (Green) **CPU** running OK (Green flashing) FPGA running OK (Green flashing) OK (Green) Status

Warning (Yellow) Error (Red)

Input 1 OK (Green) OK (Green) Input 2

Controls

Video Delay

Video H-Delay 0 – 1 Line in pixel clock steps Video V-Delay 0-1 Frame in 1 line steps

Video Delay Frames 0-9F

Video Controls

Input Standard 1125(1080)/50P (A & B), 1125(1080)/59P (A & B),

1125(1080)/29i, 1125(1080)/25i, 750(720)/59P, 750(720)/50P, 525(480)/29i,625(576)/25i

Pattern, Freeze, Black

Default Video Output

Type

Default Video Output

Standard

Last Known Good, 1125(1080)/50P (A & B), 1125(1080)/59P (A & B), 1125(1080)/29i, 1125(1080)/25i, 750(720)/59P, 750(720)/50P, 525(480)/29i, 625(576)/25i

Video Select Input 1, Input 2

Audio Select Video Input 1, Video Input 2, Follow Video Manual Freeze On/Off

Freeze Field/Frame **VANC** Data Blank VANC

SD VANC Data Line blanking (23/336 in 625,

21.22, 283, 284 in 525)

HANC Data Blank HANC (Removes all HANC data. Note

audio removed when embedders disabled)

ProcAmp Enable On/Off

Black Level ±100 mV in steps of 0.8 mV ±180° in steps of 1° Hue Adjust ±6 dB in steps of 0.1 dB Master Video Gain Y-Gain ±6 dB in steps of 0.1 dB Cb/Cr Gain ±6 dB in steps of 0.1 dB Y/C Timing ±8 pixels in 2 pixel steps (SD) ±16 pixels in 2 pixel steps (HD/3G)

Picture Position ±8 pixels in 2 pixel steps (SD) ±16 pixels in 2 pixel steps (HD/3G)

Pattern On On/Off

Pattern Select 75% Color Bars, Black

Caption On On/Off

Edit Caption 19 characters available **Audio Controls**

Embedder Assignment Group 1 to 4 Enable On/Off

Pair 1 to 8 Source L /

Non-PCM De-embed 1-16, Tone, Silence Pair 1 to 8 Source R De-Embed 1-16, Tone, Silence

Pair 1 to 8 Stereo Link channel pairs

Pair 1 to 8 Polarity L/R On/Off

+12 dB to -72 dB in 0.1 dB steps Pair 1 to 8 Gain L/R

Pair 1 to 8 Non-PCM On/Off

Processed Audio Delay Control

Up to 1.75s in 5ms steps Course Manual Delay +/- 0.25s in 0.5ms steps Fine Manual Delay

Variable Audio Delay

Control Source Internal, Manual

Dolby-E Dolby-E Auto

Alignment On/Off

Tone

Frequency L/R 100Hz to 10kHz in 100Hz steps

On/Off Channel Ident

HANC Data Blank HANC (Removes all HANC data. Note

audio removed when embedders disabled)

Audio Monitorina

0 to -80dB in steps of 1dB Silence Detect Signal Overload Detect 0 to -80dB in steps of 1dB Warning Timer

1 to 20 seconds in steps of 1

second

Other Controls

User Memories 16 x Save, Recall, Rename User configurable naming of Memory Naming

memories 1 – 16

Unused, Video Delay (1&2), Audio Delay RollTrack Sources

(1&2) , Input Present (1&2) , Input Loss (1&2) , Input Select (1&2), Output Rate/Std, Output Freeze, Output Unfreeze, Output Pattern On, Output Pattern Off, Output Black On, Output Black Off, Output Caption On, Output Caption Off, Inpl Embedded Audio (Pairs 1-8) PCM, Inpl Embedded Audio (Pairs 1-8) Non-PCM, Inpl Embedded Audio (Pairs 1-8) Loss, Inpl Embedded Audio (Pairs 1-8) V Bit, Inp2 Embedded Audio (Pairs 1-8) PCM, Inp2 Embedded Audio (Pairs 1-8) Non-PCM, Inp2 Embedded Audio (Pairs 1-8) Loss, Inp2

Embedded Audio (Pairs 1-8) V Bit. Video Input Status, Audio Input Status

Information Window Factory Default Resets all module settings to

factory specified default values and clears

memories

Default Settings Resets all module settings to

factory specified defaults but does not clear

memories

Restart Software restart of the module

IQEAS00

3G/HD/SD-SDI Embedded Audio Shuffler and Processor

Technical Specification cont...

Module Information Reports following module information:

Software version, Serial number, Build number, KOS version, Firmware version, PCB version

Specifications

Electrical 3Gbit/s SDI, SMPTE 424M

1.5Gbit/s HD-SDI, SMPTE 292M

270 Mbit/s SDI, SMPTE 259M-C / DVB-ASI

Connector / Format BNC/75ohm panel jack on

standard IQ connector panel

Return loss >-15dB (270Mbit/s, 1.5Gbit/s)

>-10dB (3Gbit/s)

Output Jitter SD-SDI 0.2 UI (10Hz) / 0.2 UI

(1KHz)

3G/HD-SDI 1.0 UI (10Hz) / 0.2 UI (100KHz)

Video Standards

1125(1080)/50p (A & B), 1125(1080)/59p (A & B)

750(720)/50p, 750(720)/59p, 1125(1080)/25i, 1125(1080)/29i 625(576)/25i, 525(480)/29i

Typical delay (Input lock)

SD: 70us HD: 38us 3G-A: 19us 3G-B: 40us

Embedded audio

handling HD - 24-bit synchronous

48 kHz to SMPTE 299M SD - 20-bit synchronous 48 kHz to SMPTE 272M-A

Embedded Audio

Delay Minimum (PCM) 2 ms

Maximum (non-PCM)

SD: 67us HD: 28us 3G-A: 15us 3G-B: 25us

Power Consumption

Module Power

Consumption 8.5W Max (A Frames)

8.5 PR (B Frames)

IQDLY20/21

AES and Analog Audio Delay and Shuffler Module

The IQDLY20/21 provides two channels of analog audio and four channels of AES audio with up to 3 seconds of preset delay, and 0.5 seconds of tracking audio delay. The availability of both analog and AES inputs and outputs also enables it to be used as a two-channel audio ADC and DAC.

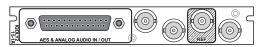
Features

- 4 x balanced or unbalanced AES paths
- Synchronizes AES inputs
- Proc. amp control of audio channels
- Flexible preset and tracking delay
- · Channel-level shuffling
- 4 off assignable 4 input mixers
- References to video or AES signals
- Professional standard 48kHz operation, sample rate converts non-48kHz signals
- Firewall for processed PCM audio to provide a continuous output regardless of input
- Passes non-PCM AES signals including Dolby E
- · Pair-level Dolby E routing

Why should you choose this module?

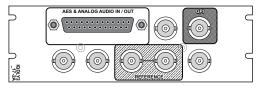
- A complete AES solution in one module for all common 48kHz audio signal tasks
- Firewall function makes this an ideal first unit in a signal chain
- Channel-level manipulation and mixing allows detailed control of audio material
- Tracking capability allows the audio to follow a video synchronizer

Order codes



IQDLY2115-1A

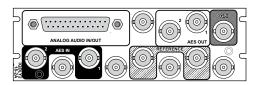
AES and Analog Audio Delay. Balanced Audio connection via 25 way D type. 2 Analog inputs, 2 AES inputs, 2 Analog outputs, 2 AES outputs.



IQDLY2117-2A

AES and Analog Audio Delay. Balanced Audio connection via 25 way D type. 2 Analog inputs,

2 AES inputs, 2 Analog outputs, 2 AES outputs and 1 x GPI.



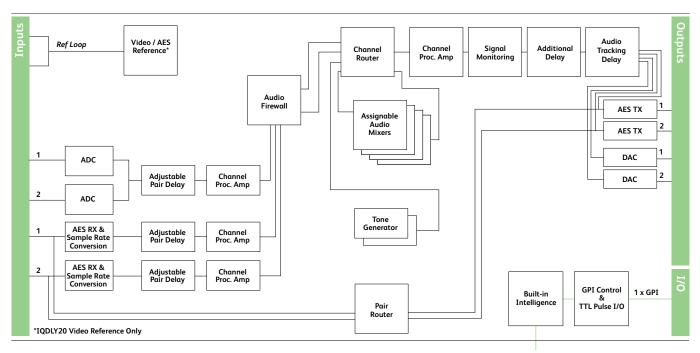
IQDLY2018-2A

AES and Analog Audio Delay. Balanced Audio connection via 25 way D type, Unbalanced AES connection via BNC. 2 Analog inputs, 2 AES inputs, 2 Analog outputs, 2 AES outputs and 1 x GPI.

For more details on enclosure types please refer to Frames and Hardware section.

IQDLY20/21

AES and Analog Audio Delay and Shuffler Module



○ Block Diagram for IQDLY2117-2A

Network Intelligence, Control & Monitoring

Technical Specification

Inputs and Outputs	Input	s and	Out	puts
--------------------	-------	-------	-----	------

Signal InputsUnbalanced digital

Unbalancea algifal

audio 2 x AES/EBU, AC3, Dolby E (BNC)
Balanced digital audio 2 x AES/EBU, AC3, Dolby E (25 Way D-Type)

Analog 2 Channels (1 Stereo Pair)

Reference IQDLY21: Composite video / AES/EBU (BNC)

IQDLY20: Composite video (BNC)

Signal Outputs

Unbalanced digital

audio 2 x AES/EBU, AC3, Dolby E (BNC)

Balanced digital audio 2 x AES/EBU, AC3, Dolby E (25 Way D-Type)

Analog 2 Channels (1 Stereo Pair)

Control Interface

GPI 1 x Closing contact I/O interface (BNC)

Card Edge and RollCall Controls

Card Edge Controls

NONE

Card Edge Indicators

AES input present 1 x LED per pair Reference Present CPU running / power One green LED, flashing = OK

RollCall Functions

Audio Controls

Set line up level +20 to -20 dBu in 1 dB steps

Set headroom 4 to 24 dB in 1 dB steps

Set audio detector

thresholds High and low levels, time delay Input audio delay Up to 1.5s additional delay in 1 ms steps

Input side control proc. -

audio gain and polarity Independent Gain, Mute, Polarity control input channels. +18 dB to -18 dB in 0.1 dB steps

Channel routing

Output channels routed from Analog inputs 1-2,

AES pairs 1 to 4, test tone and silence

Output side control proc.

gain and polarity Independent Gain, Mute, and Polarity control

over output channels. +18 dB to -18 dB in 0.1 dB

teps

Global delay offset Up to +1.5s in 1 ms steps, common to all

processed audio

Variable audio delay control source Tone frequency, amplitude and ident

Up to 0.5s from RollTrack + GPI $\,$

t 2 channel tone generator. 100 Hz to 15 kHz in

100 Hz steps

IQDLY20/21

AES and Analog Audio Delay and Shuffler Module

Technical Specification

Tone Setup

Frequency 100 Hz to 15 kHz in 100 Hz steps Channel ident 0.5s interruption every 2s

Other Controls

User memories Name, clear, save and read 8 user memories

Default audio output Silence

GPI/O set-up May be attached to any memory function/

polarity

Reporting (* also Logged)

Audio silence, high level,

low level, overflow For processed audio channels only

Audio Delay Setup

Delay Audio delay - Fixed, RollTrack + fixed, GPI + Fixed

RollTrack Output

Delay Current audio delay
Reference state Present, Error, Loss
External audio state AES 1-2 Loss, Present
GPI Low, High, Inactive

Specifications

Noise floor Better than -100 dBFs (20 Hz to 20 kHz)

Channel amplitude

matching Better than ±0.15 dBu
Output level accuracy Better than ±0.2 dBu

Flatness Better than +0.1 dBu to -0.3 dBu (20 Hz to 20 kHz

with reference to 1 kHz)

Digital Audio Input (Balanced)

Connector / format 25 W D

Sample frequency 25 – 96 kHz (48 kHz for Reference)

Input cable length >150 m of AES3 cable

Impedance 110 Ohms

Digital Audio Input (Unbalanced)Connector / format BNC

Sample frequency 25 – 96 kHz (48 kHz for Reference)

Input cable length >500 m of RG59 cable

Impedance 75 Ohms

Output sampling 48 kHz frame locked to 48 kHz AES/EBU

Reference in AES lock mode

Digital Audio Output (Balanced)

Connector / format 25 W D

Level 3 V p-p typical into 110 Ohms

Digital Audio Output (Unbalanced)

Connector / format BNC

Analog to Digital Audio

Analog input impedance 10 k Ohms

Frequency response 20 Hz to 20 kHz (+/- 0.1 dB)
Distortion (THD+N) Better than -90 dB, 1kHz@ - 1 dBFS

Dynamic range >106 dB

Audio delay Equal to video delay + adjustable offset

Digital to Analog Audio

Analog output

impedance 50 Ohms

Frequency response 20 Hz to 20 kHz (+/- 0.1 dB)

Distortion (THD+N) Better than -92 dB at 23 dBu, 1kHz@ -1 dBFS

Dynamic range >106 dB

Power Consumption

Module power consumption

onsumption 9 W Max (A Frames)

8 PR (B Frames)

Analog/Digital Conversion

IQ Modular offers a comprehensive range of both video and audio conversion modules to provide the optimum balance of price to performance for all system requirements. Analog formats include both SD and HD component, and composite PAL, NTSC and YC.

For Related Modules see:
IQUDC34 in SD-HD Conversion
IQDLY20/21 in Audio Processing
IQDNC01 in SD-HD Conversion
IQDNC34 in SD-HD Conversion
IQUPC01 in SD-HD Conversion

IQDEC02

Golden Gate Decoder, Synchronizer, Audio Embedder with Noise Reduction and Auxiliary SDI Input – 12 bit

The IQDEC02 provides a complete analog front-end with 12-bit composite decoding, synchronization and analog audio ingest in one compact module. Powerful advanced 3-D decoding algorithms employing updated patented Golden Gate technology extract more original information from the analog picture source than other decoders. This makes the IQDEC02 an ideal choice for the transition from analog to digital or, when paired with an upconverter, from analog to HD. The IQDEC02 handles most composite analog signal formats including PAL, NTSC and SECAM. The full frame synchronizer with horizontal and vertical phasing controls allows the output to be timed to your house or studio reference. In addition to its excellent video performance, the IQDEC02 can digitize up to 4 channels of analog audio for both embedding into the SDI stream and outputting as two AES streams. What is more, an auxiliary SDI input is included so that the IQDEC02 can be easily integrated into mixed analog/digital environments. Proc. amp controls and a powerful built-in noise reducer complete the specification. Noise reduction is targeted at preserving the original content while eliminating the objectionable artifacts of analog working, and the algorithms are tuned to ensure optimum quality and lowest bit-rates if the signal is subsequently compressed.

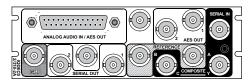
Features

- 12-bit multi-standard decoder with frame synchronizer and analog audio embedder
- Adaptive Golden Gate spatio-temporal frame comb decoding
- Input standards PAL*, NTSC*, NTSC-J, N4.43, PAL60, PALN*, PALM* or SECAM*
- *Auto detection of input standards
- Minimal delay through the unit <7 lines (lock to input, decoder and noise reducer in minimum delay mode)
- Firewall for video and processed PCM audio to provide a continuous valid output
- Motion adaptive recursive noise reducer with automatic noise floor measurement
- Horizontal and vertical enhancer
- VHS mode: Rugged sync and clock recovery ensures reliable operation for VHS playback and other noisy or unstable inputs
- Y/C input (Not 15-1A), composite and SDI inputs available
- SECAM adaptive notch and chroma median filters
- Selectable default output on loss of input Frame freeze, pattern or input pass
- Selectable VBI pass through (pass flat or blank for each VITS line)
- Adjustment of video gain, black level, chroma gain, NTSC hue, horizontal Y/C timing and picture position
- A total of 4 channels of embedded audio can be processed, 2 pairs selectable from any of the four groups
- 4 x assignable 8 channel audio mixers
- Flexible audio delay features including tracking delay to keep audio and video in perfect sync
- Full audio proc. amp including gain, mute, polarity invert, and channel routing

Why should you choose this module?

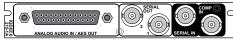
- A complete analog ingest solution for both video and audio in a compact module making system integration easy
- Proc. amp and noise reduction provides complete signal conditioning solution in one package for connecting operational areas
- Analog and SDI inputs allow mixed working or a future-proof upgrade without changing modules
- 12-bit Golden Gate decoding technology and powerful compressionfriendly noise reduction means maximum picture quality and minimum MPEG bit usage

Order codes



IQDEC0218-2A

12 bit golden gate decoder with synchronizer, analog audio embedder and noise reduction. 2 composite, 1 Y/C and 1 SDI inputs, 2 SDI outputs, 4 analog audio inputs, 2 AES outputs (balanced, on 25D, and unbalanced on 25D and BNC).

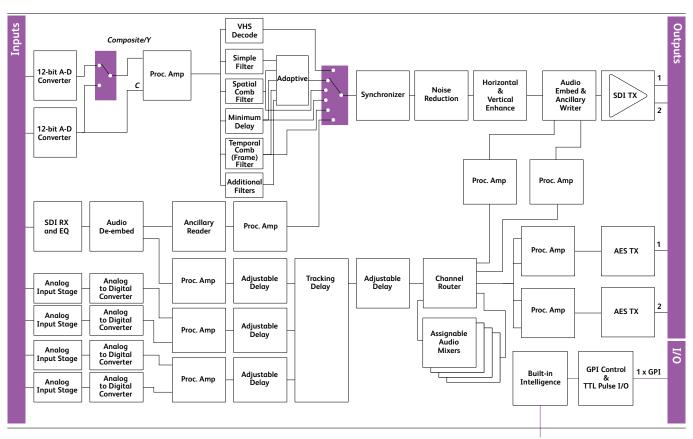


IQDEC0215-2A

12 bit golden gate decoder, analog audio embedder with noise reduction. Single composite and SDI inputs, 2 SDI outputs, 4 analog audio inputs, 2 AES outputs (balanced and unbalanced on 25D).

For more details on enclosure types please refer to Frames and Hardware Section.

Golden Gate Decoder, Synchronizer, Audio Embedder with Noise Reduction and Auxiliary SDI Input – 12 bit



Block Diagram for IQDEC02

Network Intelligence, Control & Monitoring

Technical Specification

Inputs and Outputs

Signal Inputs

2 via BNC connectors, isolated Composite video 1 via BNC connectors Serial digital 1 via BNC connectors

4 Channels (2 Stereo Pairs) via 25D connector Analog audio Standards PAL/NTSC/NTSC-J/PAL-M/PAL-N/SECAM/N4.43 Reference 1 analog loop through via BNC connectors

Signal Outputs

Serial digital 2 x SDI via BNC connectors

2 pairs (4 channels) balanced and unbalanced AES audio

via 25D and unbalanced via BNC connectors (note; compatible with PCM embedded audio

sources only)

Standards SMPTE 259M-C-1997, SMPTE 272M-A-1994, AES3-

1992

Card Edge and RollCall Controls

Control Interface

Closing contact input/output via BNC GPI/O

connector

Card Edge Indicators CPU running/power

Flashing = OK Analog video present Lost = Off, Good = On (Green) SDI present Lost = Off, Good = On (Green) Analog video error Good = Off, Error = On (Yellow) SDI error Good = Off, Error = On (Yellow)

Lost = Off, Good = On (Green) Reference present Reference error Good = Off, Error = On (Yellow)

Functions Available via RollCall Only

Audio Controls

-24 dBu to +10 dBu in 0.5 dB steps Line up tone level Headroom +4 to +24 dB in 0.5 dB steps

(subject to a max input level of +24 dBu)

Golden Gate Decoder, Synchronizer, Audio Embedder with Noise Reduction and Auxiliary SDI Input – 12 bit

Technical Specification cont...

channels

±18 dB

Set audio monitor

thresholds

External input audio

delay

Input side control proc

Digital input gain Analog input gain

Channel routing

Channel mixing

Output side control proc

Digital output gain

Global delay offset

Variable audio delay control source

Audio level slew rate Validity bit

Tone frequency, amplitude and ident Tone frequency

Tone channel ident

Video Controls

Input select Composite input

standard

SDI input standard Freeze ±6 dB Luma gain ±6 dB

Chroma gain Black level NTSC hue ±45°

Y/C timing +592 ns in 148 ns steps Picture position Blanking

Noise reducer mode and

noise measurement

Normal / Minimum delay Noise threshold Auto Bias [±7] / Manual [0 to 15] Luma [0 to 31], Chroma

Noise reducer strength

[0 to 31]

Off / [On – low, medium, high] H enhance 2.25 MHz or 3.375 MHz H enhance frequency V enhance Off / [On-low, medium, high] Simple, Studio, VHS/Unstable Decoder mode SECAM notch Adaptive/Controllable SECAM luma bandwidth Wide/Medium/Narrow

Auto/On/Off SECAM bottles

Color killer standards: Chroma off = chroma mute + Y

Genlock H phase ± ½ line in 1 pixel steps Genlock V phase

Genlock mode Free-run / Lock to reference / Lock to input

H delay 1 line in 1 pixel steps V delay 524/624 lines in 1 line steps NTSC lines 11 to 20

NTSC line 22, 283

and 285

PAL line 23 Horizontal ancillary

channels ±18 dB

Up to +2.5 s in 1ms steps, common to all processed audio

analog pair 2, test tone and SDI

High and low levels, time delay

Up to 1.5 s additional delay in 1ms steps

Independent Gain, Mute, Polarity and Mono

control over deembedded and analog input

±34 dB (subject to Line up and Headroom levels)

Output channels routed from analog pair 1,

Mixer channels routed from analog pair 1,

control over embedded and AES output

analog pair 2, test tone, SDI and audio mixers

Independent Gain, Mute, Polarity and Mono

Up to 1 s from RollTrack + GPI + video synchronizer

Instant, fast, medium, slow

Clear or set

2-channel tone generator 100 Hz to 15 kHz in 100 Hz steps 0.5 s interruption every 2 s

Composite A / B, YC, SDI

Auto [PAL, NTSC, PALM, PALN, SECAM] / Manual

[PAL, NTSC, NTSC-J, PALM, PALN, SECAM, N4.43] Auto / Manual [525 / 625]

Off / On ±120 mV

±592 ns in 148 ns steps Left, right, top, bottom, color

Auto / Manual noise measurement

Chroma ON / Chroma OFF / Auto [QAM

notch SECAM: Chroma off = chroma mute only]

±262/312 lines in 1 line steps

(minimum delay)

Additional video delay 0, 1 or 2 frames of delay

and 274 to 282 Blank, pass as VBI, decode VBI

Blank, pass as data, pass as picture NTSC line 21 and 284 Blank, pass as data, pass as picture, pass as

closed captions PAL lines 7 to 22 & 320

Blank, pass as VBI, decode VBI Blank, pass as WSS, pass as picture

Off / On blank

Other Controls Pattern enable

Pattern select Black / EBU Color Bars / 100%

Color Bars / Ramp / Multi-Burst / Pulse and Bar /

Animated Bar

Caption enable Off / On

Programmable up to 19 characters Caption generator

GPI action Memories 1 to 8 / Pattern / Freeze / Audio delay

GPI polarity High / Low GPO action Input loss / Standard / Video delay

GPO polarity High / Low

User memories Name, clear, save and recall 8 user memories Default video output Pass Video / Freeze / Pattern / Pattern and

Caption

Default audio output Silence

Returns all settings to default Preset unit

Reporting * also Logged

Analog audio input

monitor

Input error

Input status *Input present, *Input line standard, *Composite

color standard

One or more inputs have unselected line

standard

*Ref present, *Ref standard Reference status Reference error Standard different to selected input *Presence / *Error-Minute / *Error-Hour **EDH** Input ancillary error Bad checksums, invalid formatting of HANC

*Input audio pair present, *Input audio pair Embedded audio status non-PCM

Audio bus monitor *Silence, *High Level, *Low Level, *Overflow for

processed audio channels

*Silence, *High Level, *Low Level, *Overflow for

analog audio input channels

Golden Gate Decoder, Synchronizer, Audio Embedder with Noise Reduction and Auxiliary SDI Input – 12 bit

Technical Specification cont...

RollTrack Input

Audio delay – Fixed, RollTrack + Fixed, Internal Delay

Sync ± Fixed

RollTrack Output

Current video / audio delay Delay Input state Present / line standard

Reference state Present / error

Embedded audio status Input audio pair present

Specifications

Video Specifications Video internal

processing 4:2:2 with 10 bit data paths

Frequency response (studio mode) 5.75 MHz ±0.1dB PbPr 1.5 MHz -3dB Frequency response (VHS mode)

5 MHz +0.2 dB, -0.5 dB 1.5MHz-3dB typ

Composite input return

loss Composite level /

Better than 35 dB to 5 MHz

impedance 1 V pk-pk typ. Into 75 Ohm Serial input return loss Better than 15 dB from 100 kHz to 270 MHz

Maximum serial input

>200 m (PSF1/2 or equiv. cable) cable length

Serial output level 800 mV ±5% Output overshoot <70 mV

Better than 15 dB to 270 MHz Output return loss

Output jitter <0.2 UI (with 10 Hz High pass filter selected on

601 monitor)

Reference return loss Better than 35 dB to 5.8 MHz

Reference input level 1 Vp-p ± 3 dB

Sync level 0.3 V ± 6 dB into 10k Ohms

Delay Through the Unit

Decoder delay <2 lines (Line Comb) <1 frame + 1 line (Frame

Synchronizer delay 16 µs (Lock to Input) 1 frame + 16 µs (Lock to

Reference)

Additional processing

delay <100 µs

Noise reducer delay <1 frame (Normal) <3 lines (Minimum Delay)

Total minimum delay <7 lines

Total maximum delay >5 frames (including optional video delay) **Audio Specifications**

>30 K Ohms, balanced, line to line Input impedance

>15 K Ohms line to earth (600 Ohm link

selectable)

Max input level +24 dBu, balanced

Frequency response +0.1/-0.25 dB, 20 Hz - 20 kHz wrt 1 kHz THD+N <-94 dB typical at -1 dBFS, 1 kHz,

22 Hz - 20 kHz, 'A' weighted, unity gain

Sampling 24 bits @ 48 kHz,

Dynamic range >100 dB wrt -1 dBFS, 20 Hz to 20 kHz, 'A'

weighted

CMMR >50 dB typical at 60 Hz

Cross talk <-100 dB, 20-20 kHz, +24 dBu, channel to

channel Channel gain mismatch <±0.2 dB Max output level 0 dBFS 48 kHz Output sampling

Power Consumption

Module power

13 W Max (A frames) consumption

11 PR (B Frames)

Golden Gate Decoder, Synchronizer with Noise Reduction – 12 bit

The IQDEC04 provides 12 bit composite decoding, synchronization and noise reduction in one compact module. Advanced 3-D decoding algorithms are what make the IQDEC04 so powerful for these applications. Employing updated patented Golden Gate technology they will extract more original information from the analog picture source than other decoders. This makes the IQDEC04 an ideal choice for the transition from analog to digital or, when paired with an upconverter, from analog to HD. The IQDEC04 handles most composite analog signal formats including PAL, NTSC and SECAM. The full frame synchronizer with horizontal and vertical phasing controls allows the output to be timed to your house or studio reference. Proc. amp controls and a powerful built-in noise reducer complete the specification. Noise reduction is targeted at preserving the original content while eliminating the objectionable artifacts of analog working, and the algorithms are tuned to ensure optimum quality and lowest bit rates if the signal is subsequently compressed.

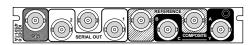
Features

- 12-bit multi-standard decoder with frame synchronizer
- Adaptive Golden Gate spatio-temporal frame comb decoding
- Input standards PAL*, NTSC*, NTSC-J, N4.43, PAL60, PALN*, PALM* or SECAM*
- *Auto detection of input standards
- Minimal delay through the unit <7 lines (lock to input, decoder and noise reducer in minimum delay mode)
- Firewall for video to provide a continuous valid output
- Motion adaptive recursive noise reducer with automatic noise floor measurement
- Horizontal and vertical enhancer
- VHS mode: Rugged sync and clock recovery ensures reliable operation for VHS playback and other noisy or unstable inputs
- Y/C and composite inputs available
- SECAM adaptive notch and chroma median filters
- Selectable default output on loss of input Frame freeze, pattern or input pass
- Selectable VBI pass through (pass flat or blank for each VITS line)
- Adjustment of video gain, black level, chroma gain, NTSC hue, horizontal Y/C timing and picture position

Why should you choose this module?

 12-bit Golden Gate decoding technology means maximum picture quality and minimum MPEG bit usage

Order codes

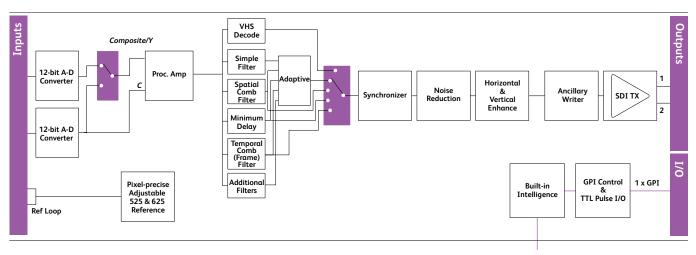


IQDEC0401-1A

12 bit Golden Gate decoder with synchronizer and noise reduction. 2 composite, 1 Y/C inputs, 2 SDI outputs.

For more details on enclosure types please refer to Frames and Hardware Section.

Golden Gate Decoder, Synchronizer with Noise Reduction - 12 bit



Block Diagram for IQDEC04

Network Intelligence, Control & Monitoring

Technical Specification

Inputs and Outputs

Signal Inputs

Composite video 2 via BNC connectors, isolated

1 via BNC connectors Y-C

PAL/NTSC/NTSC-J/PAL-M/PAL-N/SECAM/N4.43 Standards Reference 1 analog loop through via BNC connectors

Signal Outputs

2 x SDI via BNC connectors Serial digital

SMPTE 259M-C-1997, SMPTE 272M-A-1994 Standards

Card Edge and RollCall Controls

Control Interface

GPI/O Closing contact input/output via BNC

connector

Card Edge Controls

NONE

Card Edge Indicators

CPU running/power Flashing = OK

Lost = Off, Good = On (Green) Analog video present Analog video error Good = Off, Error = On (Yellow) Lost = Off, Good = On (Green) Reference present Reference error Good = Off, Error = On (Yellow)

Functions Available via RollCall Only

Video Controls

Composite A / B, YC Input select

Composite input

standard Auto [PAL, NTSC, PALM, PALN, SECAM] /

Manual [PAL, NTSC, NTSC-J, PALM, PALN, SECAM, N4.431

Freeze Off / On Luma gain ±6 dB ±6 dB

Chroma gain Black level ±120 mV NTSC hue ±45°

+592 ns in 148 ns steps Y/C timing Picture position ±592 ns in 148 ns steps Blanking Left, right, top, bottom, color

Noise reducer mode and

Auto / Manual noise measurement, Normal / noise measurement

Minimum delay

Noise threshold Auto Bias [±7] / Manual [0 to 15] Noise reducer strength Luma [0 to 31], Chroma

[0 to 31]

H enhance Off / [On - low, medium, high] H enhance frequency 2.25 MHz or 3.375 MHz Off / [On - low, medium, high] V enhance Decoder mode Simple, Studio, VHS/Unstable SECAM notch Adaptive/Controllable

SECAM luma bandwidth Wide/Medium/Narrow SECAM bottles Auto/On/Off

Chroma ON / Chroma OFF / Auto [QAM Color killer

standards: Chroma off = chroma mute + Y notch SECAM: Chroma off = chroma mute

only]

± ½ line in 1 pixel steps Genlock Hiphase ±262/312 lines in 1 line steps Genlock V phase

Genlock mode Free-run / Lock to reference / Lock to input

(minimum delay) H delay 1 line in 1 pixel steps V delay 524/624 lines in 1 line steps Additional video delay 0, 1 or 2 frames of delay

NTSC lines 11 to 20

and 274 to 282 Blank, pass as VBI, decode VBI

NTSC line 22, 283

and 285 Blank, pass as data, pass as picture

NTSC line 21 and 284 Blank, pass as data, pass as picture, pass as

closed captions

PAL lines 7 to 22 & 320

to 335 Blank, pass as VBI, decode VBI PAL line 23 Blank, pass as WSS, pass as picture

Other Controls

Pattern enable Pattern select

Black / EBU Color Bars / 100%

Color Bars / Ramp / Multi-Burst / Pulse and Bar

/ Animated Bar

Caption enable Off / On

Caption generator Programmable up to 19 characters GPI action Memories 1 to 8 / Pattern / Freeze

GPI polarity High / Low

GPO action Input loss / Standard / Video delay

GPO polarity High / Low

User memories Name, clear, save and recall 8 user memories Default video output

Pass Video / Freeze / Pattern / Pattern and

Preset unit Returns all settings to default

Golden Gate Decoder, Synchronizer with Noise Reduction - 12 bit

Technical Specification cont...

Reporting * also Logged

*Input present, *Input line standard, *Composite Input status

color standard

Input error One or more inputs have unselected line

Reference status *Ref present, *Ref standard

Standard different to selected input Reference error

RollTrack Output

Current video delay Delay Input state Present / line standard

Reference state Present / error **Specifications**

Video Specifications

Video internal

processing 4:2:2 with 10 bit data paths

Frequency response (studio mode) 5.75 MHz ±0.1dB PbPr 1.5 MHz -3dB Frequency response (VHS mode)

5 MHz +0.2 dB, -0.5 dB 1.5MHz-3dB typ

Composite input return

loss

Better than 35 dB to 5 MHz

Composite level /

impedance

1 V pk-pk typ. Into 75 Ohm 800 mV ±5%

Serial output level Output overshoot <70 mV

Output return loss Better than 15 dB to 270 MHz

Output jitter <0.2 UI (with 10 Hz High pass filter selected on

601 monitor)

Reference return loss Better than 35 dB to 5.8 MHz Reference input level $1 \text{ Vp-p} \pm 3 \text{ dB}$

0.3 V ± 6 dB into 10k Ohms Sync level

Delay Through the Unit

Decoder delay

<2 lines (Line Comb), <1 frame + 1 line (Frame

Comb)

16 µs (Lock to Input), 1 frame + 16 µs (Lock to Synchronizer delay

Reference)

Additional processing

delay

<1 frame (Normal), <3 lines (Minimum Delay)

Noise reducer delay <7 lines Total minimum delay

Total maximum delay >5 frames (including optional video delay)

Power Consumption

Module power

8 W Max (A frames) consumption

7 PR (B Frames)

IQDMSES

Multi-standard (PAL/PAL-N/ PAL-M/NTSC/SECAM) Encoder with Synchronizer - 12 bit

The IQDMSES provides full broadcast quality serial 4:2:2 to composite analog encoding. Full genlock and gamut limiter as standard. A 12-bit over-sampled DAC ensures highest quality reconstruction.

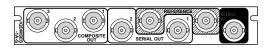
Features

- PAL/NTSC/NTSC-J/PAL-M/PAL-N/SECAM broadcast quality encoding
- 12-bit over-sampled, DAC with 601 quality reconstruction
- Full genlock and minimum delay operation
- Full Frame Synchronizer
- Gamut limiting using optimal hue and intensity modification
- Internal pattern and VITS generation
- Pass or blank vertical interval data
- NTSC pedestal control
- Tolerant of SMPTE RP168 serial switching
- Selectable SECAM Bottles
- SECAM Genlock to PAL switch or SECAM
- SECAM dynamic notch
- Up to 5 x composite outputs
- Up to 2 x serial 4:2:2 reclocked outputs
- EDH checking on SDI input
- RollCall compatible
- RollTrack link to tracking audio delays

Why should you choose this module?

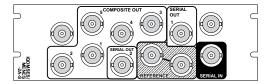
- Broadcast quality encoding for PAL/NTSC/NTSC-J/PAL-M/PAL/SECAM broadcast applications
- Full genlock and minimum delay functions ensure accurate timing of composite video
- Vertical interval data can be passed or blanked as required by the downstream system
- RollCall ensures the control capability required by any systems
- 12-bit oversampling DAC ensures optimum analog quality
- Gamut limiting using optimal hue and intensity modification

Order codes



IQDMSES-1A-S

12-bit PAL, PAL-N, PAL-M, NTSC, SECAM Encoder with synchronizer.
3 composite outputs and 2 SDI outputs.



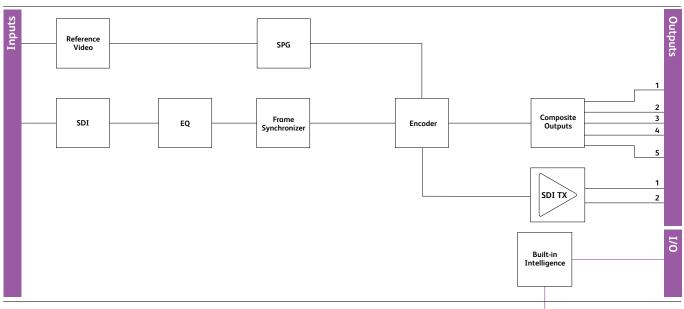
IQDMSES-2A-S

12-bit PAL, PAL-N, PAL-M, NTSC, SECAM Encoder with synchronizer. 5 composite outputs and 2 SDI outputs.

For more details on enclosure types please refer to Frames and Hardware section.

IQDMSES

Multi-standard (PAL/PAL-N/ PAL-M/NTSC/SECAM) Encoder with Synchronizer - 12 bit



Block Diagram for IQDMSES-1A-S

Network Intelligence, Control & Monitoring

Technical Specification

Inputs and Outputs

Signal Inputs

Serial digital 1 x Equalized SDI
Standards SMPTE 259M-C-1997
Reference input Composite or black burst

Signal Outputs

Serial digital Up to 2 x reclocked SDI Standards SMPTE 259M-C-1997 Composite Up to 5 x encoded outputs

Standards PAL/NTSC/J/PAL-M/PAL-N/SECAM

Card Edge and RollCall Controls

Card Edge Controls (also available via RollCall)

Standard PAL/NTSC//NTSC-J/PAL-M/PAL-N/SECAM
Test pattern select Black, Color bars, various test lines

VITS insert On/Off Vertical data Pass/Strip

Genlock mode Internal (Min Delay) lock/ Zero ScH Lock Genlock H-phase offset ±1.9 lines

Genlock SC phase offset 360°
SECAM notch On/Off
SECAM carrier On/Off
SECAM pre-filter ON/OFF
NTSC pedestal On/Off

Blanking width Normal/Legal minimum to CCIR 624

RGB limiter On/Off Gain ±0.5 dB Preset unit On

EDH Present : error second : error hour

Indicators

Power supplies OK, No Input, No Reference
ScH error Output or Reference ScH error
Synchronizer delay Flashes if >1 ms

EDH Present, Second Error, Hour Error

Functions Available via RollCall Only

Logging Input change/EDHScH Error EDH monitor Show/Reset Statistics

RollTrack compatible

SpecificationsReference input

standard 525/625 (same standard as D1 input)

Composite or black burst

reference level Standard level ±3 dB
Serial input return loss Better than -15 dB to 270 MHz

Serial output return

loss Better than -15 dB to 270 MHz

Composite encoding 12-bit

Y frequency response $5.5 \,\mathrm{MHz} \pm 0.05 \,\mathrm{dB}$

U/I and V/Q frequency response <-3 dB @ 1.3 MHz >20 dB at 4.0 MHz

Differential gain Better than 0.5% Better than 0.2°

ScH phase

Composite output

return loss Better than 35 dB to 5.8 MHz

0° ±2°

Delay (minimum delay

mode) $<4 \,\mu s$

Power Consumption

Module power

consumption 7.5 W Max (A frames) - 6.5 PR (B Frames)

EMC Performance Information

Environment Commercial and light industrial E2

Peak Mains Inrush Current following a 5 second mains interruption

No mains input

Performance

information No performance degradations or cable length

limitations

IQDAVM

Video and Audio Monitoring Encoder

The IQDAVM accepts a serial 4:2:2 input to provide up to four equalized and re-clocked outputs, three monitoring composite outputs and four embedded audio analog outputs. On-screen audio 'confidence' displays of four embedded audio channels are provided on the -M version.

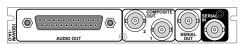
Features

- Up to four re-clocked serial 4:2:2 outputs
- Three monitoring composite PAL/NTSC/PAL-N outputs
- Four analog audio outputs or 2 stereo pairs
- Balanced audio output level adjustable +12 dBu to +24 dBu for 0 dB FS input (-D version)
- Unbalanced audio output level adjustable 1 Volt pk-pk to 4.5 Volts pkpk into >50 k ohm, for 0 dB FS input (-B version)
- · Audio selection from any embedded channel pair
- 20-bit digital-to-analog audio conversion, -95 dB THD+N typical (Full Scale)
- · Audio polarity invert
- Embedded audio presence indication
- On screen display of audio level and status (-M versions only)
- Non-audio ancillary data presence indication
- EDH error detection and reporting
- Test signal generator (Color Bars/Black and 20 dBFS Tone/Silence)
- Automatic 525/625 line detection and no valid signal indication
- Card edge and RollCall remote control

Why should you choose this module?

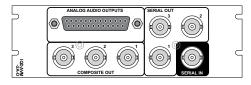
- The on-screen monitoring function of the four audio channels is via familiar bar-graph displays. By using a combination of color bands and text a large amount of information may be conveniently viewed via the composite video monitoring output
- Balanced audio output level adjustable +12 dBu to +24 dBu for 0 dB FS input (-D version)
- Unbalanced audio output level adjustable 1 Volt pk-pk to 5 Volts pkpk in to 1 k ohm, for 0 dB FS input (-B version)
- 20-bit digital-to-analog conversion, -95 dB THD+N typical (Full Scale)

Order codes



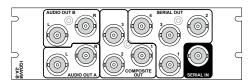
IQDAVM-1A-D-M

Audio and Video Monitoring Encoder with onscreen display. Balanced Audio.



IQDAVM-2A-D-M

Audio and Video Monitoring Encoder with on-screen display. Balanced Audio.



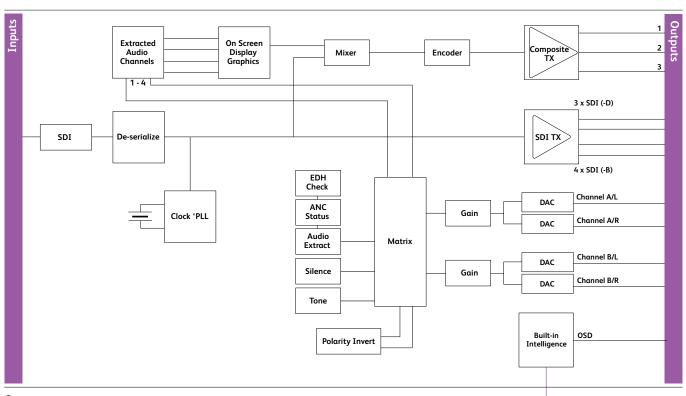
IQDAVM-2A-B

Audio and Video Monitoring Encoder. Unbalanced Audio.

For more details on enclosure types please refer to Frames and Hardware section..

IQDAVM

Video and Audio Monitoring Encoder



Block Diagram for IQDAVM-1A-D-M

Network Intelligence, Control & Monitoring

Technical Specification

Inputs and Outputs

Signal Inputs

Serial digital 1 x SDI via BNC connector Standards SMPTE 259M-C-1997

SMPTE 272M-A-1994

Signal Outputs

Standards

Serial digital 4 (-B version) 3 (-D version) x SDI via BNC connectors

SMPTE 259M-C-1997

SMPTE 272M-A-1994
Composite video 3 at standard level via BNC connectors

Standards PAL/NTSC/PAL-N

Analog audio 2 Stereo pairs Balanced via 25 way (-D version,

broadcast level) or unbalanced via BNC (-B

versions, low level)

IQDAVM

Video and Audio Monitoring Encoder

Technical Specification cont...

Card Edge and RollCall Controls

Card Edge Controls (also available via RollCall)

On/Off (-M versions only) OSD audio monitoring OSD text On/Off (-M versions only) Pattern Color Bars Pattern On, off Standard Line standard = 625: PAL/PAL-N

Line standard = 525: NTSC On/Off (NTSC Only) **Pedestal** Local Local/Remote Control Resets error flags **EDH** reset

Audio channel select Any Embedded Channel Pair

Indicators

Power O.K. Input Loss

On selected pairs Audio presence

Present; Error-Minute: Error-Hour

Functions Available via RollCall Only

Adjustable from +12 to +24 dB Headroom (-D) Level (-B) Adjustable from 1.0 V to 4.5 V pk-pk Analog output

gain A/B Adjustable ±6 dB in 0.2 dB steps

Display Information

Default pattern

Color Bars or black (Default used on input loss) selection Default audio selection Tone or silence (Default used on extraction fail

Invert polarity of extracted audio pair Polarity Input Loss; Input Line Standard; EDH error. Logging Presence of extracted audio, low-level audio

and silence

Standard detection Auto 525/625 line rate detection Audio gain control Independent for each output pair

Chroma bandwidth 1.6 MHz or 2 MHz On, off (NTSC only) **Pedestal** Non-audio HANC data Presence indication

Specifications

SDI input return loss Better than -15 dB at 270 MHz

Input cable length >200 m of PSF1/2

SDI output return loss Better than -15 dB at 270 MHz

Composite video output

1 V pk-pk into 75 ohm (EBU Bars) Internal processing 8-bit composite encoding with 9-bit

oversampled DAC's

Video Signal

Luminance frequency 0-4 MHz +0.1 dB, -0.5 dB response

Chrominance frequency

1.6 MHz or 2 MHz (selectable) - 6 dB response

Video signal/noise ratio

Better than - 68 dB (weighted - flat field) Better than -62 dB (weighted - ramp)

Level Adjustable +12 dBu to +24 dBu, ±5%

Differential phase Differential gain <1 % Processing delay Approx. 2 µs

Audio Signal

THD+N at 24 dBu Better than -80 dB (0 dBFS, 1 kHz)

Linear freq. response +0.1 dB, -0.3 dB (20 Hz to 20 kHz w.r.t. 1kHz) Conversion

Sampling 48 kHz Synchronous to D1 video stream

Dynamic range Better than 100 dB (Balanced) Dynamic range Better than 98 dB (Unbalanced)

Output level (balanced) Output level

(unbalanced) Adjustable 1 V pk-pk to 4.5 V pk-pk into >50 k

25 ohm Nominal

ohm, for 0 dB FS input, ±5%

Output impedance (balanced) Output impedance

(unbalanced) 75 ohm Nominal

Power Consumption

Module power

8.5 W max (A frames) (balanced versions) consumption 6.5 PR (B frames) (balanced versions)

8.5 W max (A Frames) (unbalanced versions) 6.5 PR (B Frames) (unbalanced versions

IQDSDES

Monitoring Encoder and Distribution Amplifier

The IQDSDES provides up to six re-clocked and equalized serial 4:2:2 outputs, and up to five outputs for monitoring of composite video.

Features

- Single channel SDI re-clocker and encoder
- Up to 6 re-clocked serial component outputs
- Up to 5 composite PAL/NTSC/NTSC-J/PAL-N/N4.43/PAL-M outputs
- EDH error detection and reporting
- Test signal generation (color bars)
- Black, Bars or Muted output in event of input loss
- Automatic 525/625 line detection and no valid signal indication
- Sends RollTrack commands for input loss or error
- Full RollCall remote control and card edge control

Why should you choose this module?

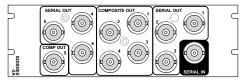
- Re-clocking DA ensures there are no jitter problems in the system
- Composite analog outputs to enable the digital video to be viewed on conventional monitors
- Full EDH capability enables diagnosis of failures
- Simple indication, black or no output, of problems with SDI data

Order codes



IQDSDES-1A

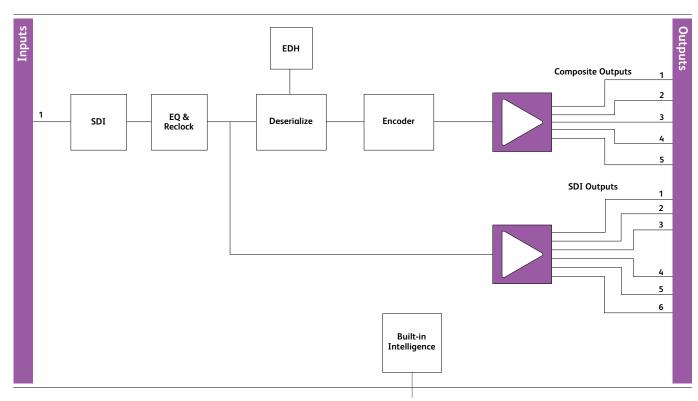
Monitoring Encoder PAL/NTSC. 3 x composite and 4 x SDI outputs.



IQDSDES-2A

Monitoring Encoder PAL/NTSC. 5 x composite and 6 x SDI outputs.

For more details on enclosure types please refer to Frames and Hardware Section.



IQDSDES

Monitoring Encoder and Distribution Amplifier

Technical Specification

Inputs and Outputs

Signal Inputs

Serial digital 1 x SDI Via BNC Connector

Standards SMPTE 259M-C-1997

Signal Outputs

Up to 6 x SDI via BNC Connectors Serial digital

SMPTE 259M-C-1997 Standards

Composite video Up to 5 composite encoded via BNC

Standards PAL/NTSC//NTSC-J/PAL-M/PAL-N/N4.43

Card Edge and RollCall Controls

Indicators

Power OK +ve and -ve supplies

Input Loss

EDH Present; Error-Minute: Error-Hour

Card Edge Controls (also available via RollCall)

Pattern enable Enables pattern on output

EDH reset Resets EDH Flags

Functions Available via RollCall™ Only

Input Loss; Input Line Standard; [EDH error] Logging

RollTrack Input Loss or Input error Default output Color bars, black or mute

Force standard PAL / NTSC / NTSC-J / PAL-M / PAL-N / N4.43

VBI pass Passes vertical interval lines Chroma bandwidth 1.6 MHz or 2 MHz (default = 1.6 MHz) **Specifications**

Better than 15dB to 270 MHz Input return loss Serial output return loss Better than 15dB to 270 MHz Y frequency response 0-4 MHz + 0.1dB, -0.4dB

U and V frequency

response 1.6 MHz or 2 MHz (selectable) – 6 dB

Differential gain Better than 1% Differential phase Better than 2°

Composite output

return loss Better than 36 dB to 5.5 MHz

Signal / noise ratio Better than - 68 dB (weighted - flat field) Better than -62 dB (weighted - ramp)

2T pulse-shape k-rating Better than 1% Processing delay ~2.25 µs Output D.C <50 mV

Power Consumption

Module power

consumption 8 W Max (A Frames)

6 PR (B Frames)

EMC Performance Information

Environment Commercial and light industrial E2

Peak mains inrush current following a 5 second

mains interruption No mains input

Performance

information Immunity to conducted common-mode

RF interference (EN 55103-2 immunity phenomenon I6): When the serial input is subjected to modulated RF interference at a level of 3 V, up to 20 mV pk-pk of interference may be present at the composite outputs

IQAAD00

4 Channel Audio Analog to Digital Converter

The IQAAD00 converts two analog stereo pairs, or four analog mono channels into two AES/EBU digital audio streams. Each analog input is sampled at 48 kHz with 24-bit resolution. Sampling can be free-running, locked to a reference video signal or 48KHz AES/EBU digital audio stream. Video standard is automatically determined. The IQAAD00 also provides proc. amp control, channel routing and mixing, up to 0.5s of tracking audio delay and additional fixed delay of up to 3s adjustable in 1 ms steps.

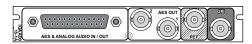
Features

- Converts four analog audio channels into two AES/EBU digital audio streams
- Firewall for processed PCM audio to provide a continuous output
- Channel-level (Sub-frame) routing
- 4 off 4 channel assignable audio mixers
- Flexible audio delay including per pair fixed delay, common fixed delay and tracking delay
- Variable audio delay of up to 0.5s which seamlessly tracks an external video delay via RollTrack / GPI inputs
- Audio proc. amp (gain, mute, polarity)
- RollCall control and monitoring compatible

Why should you choose this module?

- Converts four analog audio channels into two AES/EBU digital audio streams, useful in multi-lingual systems
- Will lock to video and AES/EBU digital audio references
- Balanced or unbalanced output configurations enables use in all environments
- A comprehensive audio conversion solution with firewall, proc. amp, audio shuffling and delay

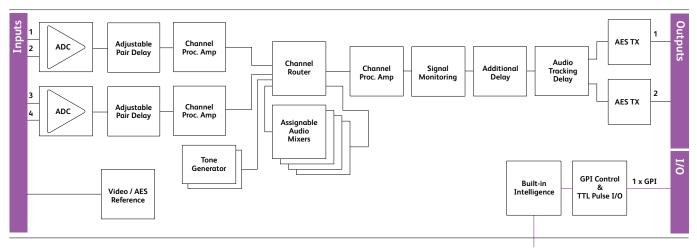
Order codes



IQAAD0015-1A

Analog Audio ADC. 4 balanced analog audio inputs, 2 balanced and unbalanced AES/EBU outputs, 1 GPI.

For more details on enclosure types please refer to Frames and Hardware section.



Network Intelligence, Control & Monitoring

IQAAD00

4 Channel Audio Analog to Digital Converter

Technical Specification

Inputs and Outputs

Signal Inputs

4 Channels (2 Stereo Pairs) Analog audio Video / AES reference Composite video / AES/EBU (BNC)

Signal Outputs

Unbalanced digital

audio

Balanced digital audio 2 x AES/EBU (25 Way D-Type)

Standards AES3 - 1992

Control Interface

GPI 1 x Closing contact I/O interface (BNC)

2 x AES/EBU (BNC)

Card Edge and RollCall Controls

Card Edge Controls

NONE

Card Edge Indicators

Reference Present

CPU running / Power One green LED, flashing = OK

RollCall Functions Audio Controls

Set line up level +20 to -20 dBu in 1 dB steps 4 to 24 dB in 1 dB steps Set headroom

Set audio detector

thresholds High/low levels, silence, overload, time delay Audio input delay Up to 1.5s additional delay in 1 ms steps

Input side control proc. -

audio gain and polarity Independent Gain, Mute, Polarity control over input channels. +18 dB to -18 dB in 0.1 dB steps

Channel routing Output channels routed from analog pairs 1

and 2, test tone and silence

Output side control proc.

gain and polarity

Independent Gain, Mute, and Polarity control over output channels. +18 dB to -18 dB in 0.1 dB

Global delay offset Up to +1.5 s in 1 ms steps, common to all

processed audio

Variable audio delay control source

Tone frequency,

amplitude and ident

Up to 0.5 s from RollTrack + GPI

2 channel tone generator. 100 Hz to 15 kHz in

100 Hz steps

Tone Setup

100 Hz to 15 kHz in 100 Hz steps Frequency Channel ident 0.5 s interruption every 2 s

Other Controls

Preset unit Returns settings to factory defaults

User memories Name, clear, save and read 8 user memories GPI/O set-up May be attached to any memory function/

Reference select Free Run, AES/EBU or Video PAL/NTSC

Reporting (* also Logged)

Audio silence, high level,

low level, overflow For processed audio channels only

No reference *No reference present

Reference error AES reference sample rate not 48 kHz

RollTrack Input

RollTrack + fixed Delay

RollTrack Output

Current audio delay Delay

Reference state Ref Lost, Ref Present, Ref error [error: AES

reference sample rate not 48 kHz]

GPI High, Low, Inactive

Specifications

Analog Audio Input (Balanced) Analog input impedance 10 k ohms

Frequency response 20 Hz to 20 kHz (±0.1 dB)

Distortion (THD+N) Better than -95 dB, 1kHz@ - 1 dBFS

>106 dB Dynamic range Max input level +24 dBu

Digital Audio Output (Balanced)

Connector / format 25 W D

3 V p-p typical into 110 Ohms Level

Digital Audio Output (Unbalanced)

Connector / format BNC

1 V p-p typical into 75 Ohms Level

Reference

Reference return loss Better than -35 dB to 5.8 MHz

Reference input level 1 V p-p ± 3 dB

Analog reference input

Standard 48 kHz AES/EBU, 625/525 line

Power Consumption

Module power

6.5 W max (A Frames) consumption

5 PR (B Frames)

IQDAA00

4 Channel Digital to Analog Audio Converter

The IQDAA00 converts two AES/EBU digital audio streams into two analog stereo pairs, or four analog mono channels. The AES streams are converted to analog with 24-bit resolution, and the IQDAA00 also provides proc. amp control, channel routing and mixing, up to 0.5s of tracking audio delay and additional fixed delay of up to 3s adjustable in 1 ms steps.

Features

- Converts two AES/EBU digital audio streams into four analog audio channels
- Channel-level (Sub-frame) routing
- 4 off 4 channel assignable audio mixers
- Flexible audio delay including per pair fixed delay, common fixed delay and tracking delay
- Variable audio delay of up to 0.5s which seamlessly tracks an external video delay via RollTrack / GPI input
- Audio proc. amp (gain, mute, polarity)
- · RollCall control and monitoring compatible

Why should you choose this module?

- Converts two AES/EBU digital audio streams into four analog audio channels, useful for monitoring multi-lingual systems
- Balanced or unbalanced input configurations enables use in all environments
- A comprehensive audio conversion solution with proc. amp, audio shuffling and delay

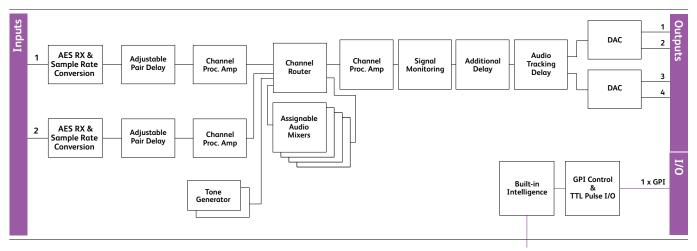
Order codes



IQDAA0015-1A

Analog Audio DAC. 2 unbalanced/balanced AES/EBU inputs, 4 balanced analog audio outputs, 1 GPI.

For more details on enclosure types please refer to Frames and Hardware section.



Network Intelligence, Control & Monitoring

IQDAA00

4 Channel Digital to Analog Audio Converter

Technical Specification

Inputs and Outputs

Signal Inputs

Unbalanced digital

audio

2 x AES/EBU (BNC) Balanced digital audio 2 x AES/EBU (25 Way D-Type)

Standards AES3 - 1992

Signal Outputs

Analog audio 4 Channels (2 Stereo Pairs) (25Way D-Type)

Control Interface

1 x Closing contact I/O interface

Card Edge and RollCall Controls

Card Edge Controls

NONE

Card Edge Indicators

Input present 1 x LED per pair

One green LED, flashing = OK CPU running / power

RollCall Functions

Audio Controls

Set line up level +20 to -20 dBu in 1 dB steps Set headroom 4 to 24 dB in 1 dB steps

Set audio detector

thresholds High/low levels, silence, overload, time delay Audio input delay Up to 1.5 s additional delay in 1 ms steps

Input side control proc. -

audio gain and polarity Independent Gain, Mute, Polarity control over input channels. +18 dB to -18 dB in 0.1 dB steps Output channels routed from AES pairs 1 and 2,

Channel routing test tone and silence

Output side control proc.

gain and polarity

Independent Gain, Mute, and Polarity control over output channels. +18 dB to -18 dB in 0.1 dB

steps

Global delay offset Up to +1.5s in 1 ms steps, common to all

processed audio

Variable audio delay control source Tone frequency,

Up to 0.5s from RollTrack + GPI

amplitude and ident 2 channel tone generator. 100 Hz to 15 kHz in

100 Hz steps

Tone Setup

Frequency 00 Hz to 15 kHz in 100 Hz steps Channel ident 0.5s interruption every 2s

Other Controls

Returns settings to factory defaults Preset unit

User memories Name, clear, save and read 8 user memories GPI/O set-up May be attached to any memory function/

polarity

Reporting (* also Logged)

Audio silence, high level,

low level, overflow For processed audio channelsonly

Input AES audio state Pair present

RollTrack Input

RollTrack + fixed Delay

RollTrack Output

Current audio delay Delay Audio state PCM, Non-PCM, LOST **GPI** High, Low, Inactive

Specifications

Digital Audio Input (Balanced)

25 W D Connector / format 25 – 96 kHz Sample frequency

Input cable length >150 m of AES3 cable

Impedance 110 Ω

Digital Audio Input (Unbalanced)

Connector / format **BNC** Sample frequency 25 – 96 kHz

Input cable length >500 m of RG59 cable

Impedance 75 Ω

Analog Audio Outputs

Output impedance ~25 Ohms

THD+N -92 dB @ 23 dBu typical, at 1 kHz Conversion 24-bit - Min 105 dB dynamic range

Sampling

Power Consumption

Module power

consumption 8.5 W max (A Frames)

6.5 PR (B Frames)

Blank Page

Routing

The IQ Modular range has the capability to switch between multiple sources in HD or SD SDI and AES audio. Functions include up to 8x8 crosspoint routing, intelligent change-over switching and GPI remote control.

Control can be via card edge, a 1U active front panel, a PC running RollCall or RollMap network management software or a third party automation system. In addition they can be controlled from the RPAN or RollPod 1U router control panels.

For Related Modules see: IQSDA35 in Distribution IQOTR32 in Fiber IQDLY00 in Audio Processing

3G/HD/SD-SDI Signal Protection Module

The IQHCO30 provides back up protection for SDI signal paths based on input monitoring detection of signal errors resulting in automatic change-over to a back up feed on error state detection. A powerful rules engine is available to provide logical conditions for auto-switching, whilst GPI (or RollTrack) inputs can force the unit to switch independent of signal state. Additional features include monitoring of the unselected input for video and audio signal confidence with group selectable AES audio monitoring.

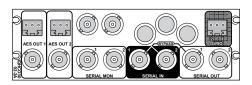
Features

- 3Gbps SDI, HD-SDI and SD-SDI operation
- Auto change-over from either input on pre-defined error conditions
- User definable change-over delay
- Input signal monitoring including SDI lock, EDH/CRC error, Freeze detection, Black detection, embedded audio loss and standard mismatch
- AES monitoring outputs for embedded audio signal monitoring
- Selectable SDI monitoring outputs enable either input to be monitored independent of the main signal selection
- In-built test pattern generator and AES audio tone generator
- 16 x user memories, save/recall/rename
- Input signal relay bypass versions available (options for either basic input 1 to output 1, or follow input select bypass)
- RollCall monitoring allows all signal paths to be managed

Why should you choose this module?

- Ideal for multi-format workflows where signal redundancy is an essential requirement
- Flexible control interfacing including fully automatic, RollCall and GPI operation
- RollCall integration ensures real time alarm reporting of potential failure conditions

Order codes



IQHCO3092-2A3, IQHCO3092-2B3

3G/HD/SD-SDI signal protection module with input follow relay bypass. 2 inputs, 2 main outputs, 2 monitoring outputs, 2 AES outputs, 2 GPI/O



IQHCO3047-1A3, IQHCO3047-1B3

3G/HD/SD-SDI signal protection module. 2 inputs, 2 main outputs, 2 monitoring outputs, 2 GPI/O

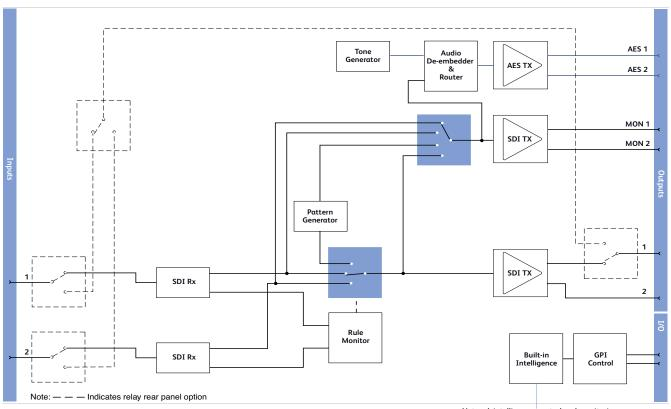


IQHCO3093-1A3, IQHCO3093-1B3

3G/HD/SD-SDI signal protection module with relay bypass. 2 inputs, 2 main outputs, 1 monitoring output, 2 GPI/O

For more details on enclosure types please refer to Frames and Hardware section.

3G/HD/SD-SDI Signal Protection Module



Network intelligence, control and monitoring

Block Diagram for IQHCO30 range

Technical Specification

Inn	arite.	and	Out	nute.
шь	1012	unu	OUI	POIS

Signal Inputs Primary switch

Input 1 Cable Length

Up to 160m Belden 1694A @ 1.5 Gbit/s >350m Belden 1694A @ 270 Mbit/s Input 2 Cable Length Up to 60m Belden 1694A @ 3 Gbit/s

Up to 100m Belden 1694A @ 1.5 Gbit/s Up to 100m Belden 1694A @ 270 Mbit/s

2 x SDI via BNC connectors

Up to 70m Belden 1694A @ 3 Gbit/s

Signal Outputs Primary switch

2 x SDI via BNC connector Monitoring switch 2 x SDI via BNC connector AES audio 2 x AES/EBU (BNC & ST)

Control Interface

2 x closing contact via BNC GPI I/O

Controls

Indicators Power O.K.

CPU Running Input Loss 1 Input Loss 2

RollCall Controls

1125(1080)/50P, 1125(1080)/59P, 1125(1080)/29i, Input Standard

1125(1080)/25i, 750(720)/59P, 750(720)/50P,

525(480)/29i,625(576)/25i

Default Video Output Type

Pattern, Black

Default Video Output Standard

Last Known Good, 1125(1080)/50P, 1125(1080)/59P, 1125(1080)/29i, 1125(1080)/25i, 750(720)/59P, 750(720)/50P, 525(480)/29i,

625(576)/25i

Main Output switch Rules selection, Master input, Backup input,

Pattern, Caption

Monitor Output switch Follow Main, Master input, Backup input,

Pattern, Caption

Switch rules Logical combinations of warnings, GPI and

RollTrack triggers

Change-over Parameters No SDI Lock, Standard mismatch, CRC (EDH)

Error, Video freeze, Video black, Embedded audio loss, embedded audio quiet, audio overload, pair type detection (Dolby E, Data,

PCM)

Switch delay Video 0.1 to 10 s from trigger condition(s)

Audio 0 to 120s from trigger condition(s) Audio type 0 to 10s from trigger condtion(s)

Internal Rules Preset Priorities

Master, Backup, None

GPI Rules Preset Priorities

Master, Backup, None

RollTrack Rules Preset Priorities

Master, Backup, None

AES output Pair select Any pair from video monitor output Groups 1-4,

Tone, silence

GPI/O program TALLY any input state or warning or set as trigger

Pattern Select Color Bars, Black **Edit Caption** 19 characters available

Reporting & Logging Input Loss; Input Line Standard; EDH error; Audio

& data presence, change over status, main

video output

3G/HD/SD-SDI Signal Protection Module

Technical Specification

AES Tone Setup

Frequency L/R 100Hz to 10kHz in 100Hz steps

Channel Ident On/Off

Audio Monitoring

Silence Detect 0 to -80dB in steps of 1dB Signal Overload Detect 0 to -80dB in steps of 1dB

Other Controls

User Memories 16 x Save, Recall, Rename

Memory Naming User configurable naming of memories 1 - 16 Information Window Video Input Status, Audio Input Status, Rules

status

Up to 70 RollTrack destinations RollTrack Index

RollTrack Sources Unused, Main output selection, Backup output

selection, Input Std

Factory Default Resets all module settings to factory specified

default values and clears memories

Default Settings Resets all module settings to factory specified

defaults but does not clear memories

Restart Software restart of the module Module Information "Reports following module information:

Software version, Serial number, Build number, KOS version, Firmware version, PCB version

Specifications

Electrical 3Gbit/s SDI, SMPTE 424M, 1.5Gbit/s HD-SDI,

SMPTE 292M, 270 Mbit/s SDI, SMPTE 259M-C

Connector / Format BNC/75ohm panel jack on standard IQ

connector panel

>-15dB (270Mbit/s, 1.5Gbit/s) Return loss

>-10dB (3Gbit/s)

SD-SDI 0.2 UI (10Hz) / 0.2 UI (1KHz) Output Jitter

3G/HD-SDI 1.0 UI (10Hz) / 0.2 UI (100KHz)

GPI I/O (x4) Characteristics

Closing Contact Type with Internal Source

Input Threshold Voltage 1 V typical

Video Standards

1125(1080)/50p (A & B), 1125(1080)/59p (A & B)

750(720)/50p, 750(720)/59p, 1125(1080)/25i, 1125(1080)/29i 625(576)/25i, 525(480)/29i

Digital Audio Output (Balanced)

Connector/Format Screw Terminal (ST)

3 V p-p typical into 110 Ohms Level

Standard AES3, SMPTE 272M A-1994, SMPTE 299M

Digital Audio Output (Unbalanced)

Connector/Format BNC.

Level 1 V p-p typical into 75 Ohms

Standard AES3-1992, SMPTE 272M A-1994, SMPTE 299M

Power Consumption

Module Power Consumption

IQHCO3047-1A/B3, IQHCO3076-2A/B3

8 W Max (A Frames)

8 PR Max (B Frames)

Relay Rear Versions

IQHC03092-2A/B3 9 W Max (A Frames)

8 PR Max (B Frames)

IQHCO3093-1A/B3 8.5 W Max (A Frames)

8 PR Max (B Frames)

3G/HD/SD-SDI Synchronized Signal Protection Module

The IQHCO31 provides back up protection for SDI signal paths with a clean switching feature. Based on input monitoring detection of signal errors an automatic change-over to a back up feed can be initiated on error state detection. A powerful rules engine is available to provide logical conditions for auto-switching, whilst GPI (or RollTrack) inputs can force the unit to switch independent of signal state. Additional features include monitoring of the unselected input for video and audio signal confidence with group selectable AES audio monitoring.

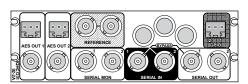
Features

- 3Gbps SDI, HD-SDI and SD-SDI operation
- Auto change-over from either input on pre-defined error conditions with user definable change-over delay
- Input signal monitoring including SDI lock, EDH/CRC error, Freeze detection, Black detection, embedded audio loss and standard mismatch
- Agile frame synchronizer per input with independently adjustable 3 frames of video delay and Proc. amp controls
- Loop-though reference capable of detecting and referencing to a bi-level or tri-level signal, with selection from either external input directly or from the internal IQH3B chassis reference bus
- Selectable SDI and AES monitoring outputs enable either input to be monitored independent of the main signal selection
- Embedded Dolby E support Handles Dolby E, or data, and PCM audio present in the same group
- In-built test pattern generator and AES audio tone generator
- 16 x user memories, save/recall/rename
- Input signal relay bypass versions available (options for either basic input 1 to output 1, or follow input select bypass)
- RollCall monitoring allows all signal paths to be managed

Why should you choose this module?

- Ideal for multi-format workflows where signal redundancy is an essential requirement
- Flexible control interfacing including fully automatic, RollCall and GPI operation
- RollCall integration ensures real time alarm reporting of potential failure conditions

Order codes



IQHCO3192-2A3

3G/HD/SD-SDI synchronized signal protection module with input follow relay bypass. 2 inputs, ref loop, 2 main outputs, 2 monitoring outputs, 2 AES outputs, 2 GPI/O

IQHCO3192-2B3

3G/HD/SD-SDI synchronized signal protection module with input follow relay bypass. 2 inputs, external ref loop and Frame ref input, 2 main outputs, 2 monitoring outputs, 2 AES outputs, 2 GPI/O



IQHCO3147-1A3

3G/HD/SD-SDI synchronized signal protection module. 2 inputs, ref input, 2 main outputs, 2 monitoring outputs, 2 GPI/O

IQHCO3147-1B3

3G/HD/SD-SDI synchronized signal protection module. 2 inputs, external and Frame ref input, 2 main outputs, 2 monitoring outputs, 2 GPI/O



IQHCO3193-1A3

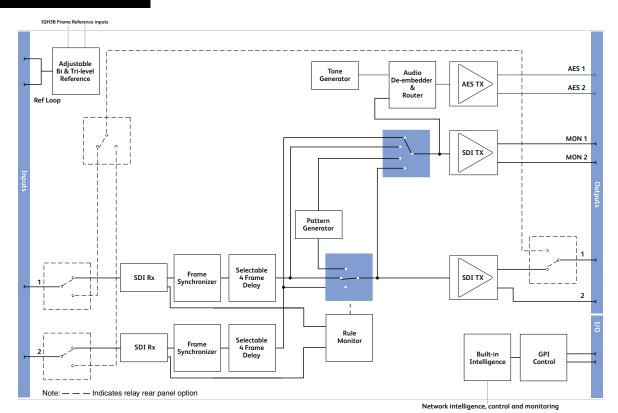
3G/HD/SD-SDI synchronized signal protection module with relay bypass. 2 inputs, ref input, 2 main outputs, 1 monitoring output, 2 GPI/O

IQHCO3193-1B3

3G/HD/SDI synchronized signal protection module with relay bypass. 2 inputs, external and Frame ref input, 2 main outputs, 1 monitoring output, 2 GPI/O

For more details on enclosure types please refer to Frames and Hardware section.

3G/HD/SD-SDI Synchronized Signal Protection Module



○ Block Diagram for IQHCO30 range

Technical Specification

Inputs (and O	utputs
----------	-------	--------

Signal Inputs

Primary switch Input 1 Cable Length

out 1 Cable Lengt

Input 2 Cable Length

Analog Reference

Signal Outputs
Primary switch

Primary switch Monitoring switch AES audio

Control Interface

Controls Indicators

Power O.K. CPU Running Input Loss 1 Input Loss 2 Reference lock

RollCall Controls

Genlock Mode Genlock H-Phase Genlock V-Phase Video Delay Frames 2 x SDI via BNC connectors Up to 70m Belden 1694A @ 3 Gbit/s Up to 160m Belden 1694A @ 1.5 Gbi

Up to 160m Belden 1694A @ 1.5 Gbit/s >350m Belden 1694A @ 270 Mbit/s

Up to 60m Belden 1694A @ 270 Mbil/s Up to 100m Belden 1694A @ 3 Gbit/s Up to 100m Belden 1694A @ 1.5 Gbit/s

Up to 100m Belden 1694A @ 270 Mbit/s 1 x Analog Reference with passive loop-through Black (HD tri-level and SD bi-level) and Black Burst (SD bi-level), SD bi-level – RS170A,

HD Tri-level - SMPTE 240M, 274M and 296M

2 x SDI via BNC connector 2 x SDI via BNC connector 2 x AES/EBU (BNC & ST)

2 x closing contact via Screw Terminal connectors

OK or Cross-locking (Green), Std error (Green

flashing)

Free-run, Lock to Reference ±0.5H in pixel clock steps ±0.5F in 1 line steps

elay Frames 0 - 3 F

Input Standard 1125(1080)/50P, 1125(1080)/59P, 1125(1080)/29i,

1125(1080)/25i, 750(720)/59P, 750(720)/50P,

525(480)/29i,625(576)/25i

Default Video Output Type

Pattern, Black, Freeze

Default Video Output Standard

Last Known Good, 1125(1080)/50P,

1125(1080)/59P, 1125(1080)/29i, 1125(1080)/25i, 750(720)/59P, 750(720)/50P, 525(480)/29i,

625(576)/25i

Main Output switch Rules selection, Master input, Backup input,

Pattern, Caption

Monitor Output switch Follow Main, Master input, Backup input,

Pattern, Caption

Switch rules Logical combinations of warnings, GPI and

RollTrack triggers

 ${\it Change-over Parameters No SDI Lock, Standard \, mismatch, \, CRC \, (EDH)}$

Error, Video freeze, Video black, Embedded audio loss, embedded audio quiet, audio overload, pair type detection (Dolby E, Data,

PCM)

Switch delay Video 0.1 to 10 s from trigger condition(s)

Audio 0 to 120s from trigger condition(s)
Audio type 0 to 10s from trigger condition(s)

Internal Rules Preset Priorities

Master, Backup, None

GPI Rules Preset Priorities

Master, Backup, None

RollTrack Rules Preset Priorities

Master, Backup, None

AES output Pair select Any pair from video monitor output Groups 1-4,

Tone, silence

Embedded group EnableMaster Group 1-4 select

Backup Group 1-4 select
Audio delay sources
Audio delay

Course 0-1.75s in 5ms steps
Fine +/- 250ms in 0.5ms steps

348

3G/HD/SD-SDI Synchronized Signal Protection Module

Technical Specification

Controls

GPI/O program TALLY any input state or warning or set as trigger

Manual Freeze On/Off
Freeze Field/Frame
VANC Data Blank VANC

SD VANC Data Line blanking (6 controls)

HANC Data

Blank HANC (Removes all HANC data, including

audio)

ProcAmp Enable On/Off

 Black Level
 ±100 mV in steps of 0.8 mV

 Hue Adjust
 ±180° in steps of 1°

 Master Video Gain
 ±6 dB in steps of 0.1 dB

 Y-Gain
 ±6 dB in steps of 0.1 dB

 Cb/Cr Gain
 ±6 dB in steps of 0.1 dB

 Y/C Timing
 ±8 pixels in 2 pixel steps (SD)

 ±16 pixels in 2 pixel steps (HD/3G)

±8 pixels in 2 pixel steps (SD) ±16 pixels in 2 pixel steps (HD/3G)

Pattern Select Color Bars, Black
Edit Caption 19 characters available

Reporting & Logging Input Loss; Input Line Standard; EDH error;

Audio & data presence, change over status, reference logging, main video output

AES Tone Setup

Picture Position

Frequency L/R 100Hz to10kHz in 100Hz steps

Channel Ident On/Off

Audio Monitoring

Silence Detect 0 to -80dB in steps of 1dB Signal Overload Detect 0 to -80dB in steps of 1dB

Other Controls

User Memories 16 x Save, Recall, Rename

Memory Naming

User configurable naming of memories 1 – 16

Information Window Video Input Status, Audio Input Status, Reference ststus, Rules status

RollTrack Index Up to 70 RollTrack destinations

RollTrack Sources Unused, Video Delay, Audio delay, Main output

selection, Backup output selection, Input Std,

Reference OK & Loss

Factory Default Resets all module settings to factory specified

default values and clears memories

Default Settings Resets all module settings to factory specified

defaults but does not clear memories Software restart of the module

Restart Software restart of the module Module Information "Reports following module information:

Software version, Serial number, Build number, KOS version, Firmware version, PCB version

Specifications

Electrical 3Gbit/s SDI, SMPTE 424M, 1.5Gbit/s HD-SDI,

SMPTE 292M, 270 Mbit/s SDI, SMPTE 259M-C

Connector / Format BNC/75ohm panel jack on standard IQ

connector panel

Return loss >-15dB (270Mbit/s, 1.5Gbit/s)

>-10dB (3Gbit/s)

Output Jitter SD-SDI 0.2 UI (10Hz) / 0.2 UI (1KHz)

3G/HD-SDI 1.0 UI (10Hz) / 0.2 UI (100KHz)

Reference Source External – HD Tri-Level / SD Bi-level / Input Video

sync

Electrical Black (HD tri-level and SD bi-level) and Black

Burst (SD bi-level)

SD bi-level – RS170A

HD Tr-level – SMPTE 240M, 274M and 296M

Connector / Format BNC/75 ohm panel jack on standard IQ

connector panel

Analog Reference Return Loss

SD bi-level > 40 dB to 5.5 MHz HD tri-level > 35 dB to 30 MHz

GPI I/O (x4) Characteristics

Closing Contact Type with Internal Source

Input Threshold Voltage 1 V typical

Video Standards

1125(1080)/50p (A & B), 1125(1080)/59p (A & B)

750(720)/50p, 750(720)/59p, 1125(1080)/25i, 1125(1080)/29i 625(576)/25i, 525(480)/29i

Minimum Delay (Reference lock or free run)

SD: 67us HD: 28us 3G-A: 15us 3G-B: 25us

Synchronizer Hysteresis Window

5us

Embedded Audio Delay Minimum (PCM) 2 ms

Maximum (non-PCM)

SD: 67us HD: 28us 3G-A: 15us 3G-B: 25us

Digital Audio Output (Balanced)

Connector/Format Screw Terminal (ST)

Level 3 V p-p typical into 110 Ohms

Standard AES3, SMPTE 272M A-1994, SMPTE 299M

Digital Audio Output (Unbalanced)

Connector/Format BNC

Level 1 V p-p typical into 75 Ohms

Standard AES3-1992, SMPTE 272M A-1994, SMPTE 299M

Power Consumption

IQHCO3147-1A/B3, IQHCO3176-2A/B3

12 W Max (A Frames) 12 PR Max (B Frames)

Relay Rear Versions

IQHC03192-2A/B3 13.5 W Max (A Frames)

12.5 PR Max (B Frames)

IQHCO3193-1A/B3 13 W Max (A Frames)

12.5 PR Max (B Frames)

IQASI25

ASI Transport Stream Switch and DA

The IQASI25 is a cost effective ASI-switched Distribution Amplifier that continuously monitors two MPEG-2 DVB ASI transport streams (TS) and routes the preferred input to the 5 identical outputs. It monitors various critical parameters within the transport stream and their status will effect switching and alarms. It is compliant to the ETSI TR 101290 specification for Digital Video Broadcasting and supports both DVB and ATSC transport streams in Packet, Byte & Burst modes. Automatic operation is configurable by the user and the switch may also be externally controlled via the RollCall control and monitoring system or external GPI's.

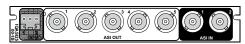
Features

- Monitors two ASI inputs for loss of carrier signal, loss of TS sync and loss of PAT with automatic input switching on error
- Designed to minimise switching and prevent unnecessary disruption of the TS.
- Remains on an input until that input fails. If the alternate input has also failed, no switch occurs.
- If both inputs return to a good state, the switch remains static on the selected input
- Manual switch to force the module to Input 1 or 2
- 2 configurable GPIO ports (2 in or 2 out or one of each)
- LED indicators to show if Input 1 absent, input 2 absent and if outputs are derived from input 1 or input 2
- · RollCall control and monitoring compatible

Why should you choose this module?

- Cost effective ASI switched distribution amplifier able to automatically switch on critical error detection
- Flexible automatic or manual control for application specific scenarios
- Full RollCall compatibility allows easy integration with SAM network management systems providing an all-inclusive monitoring and control solution

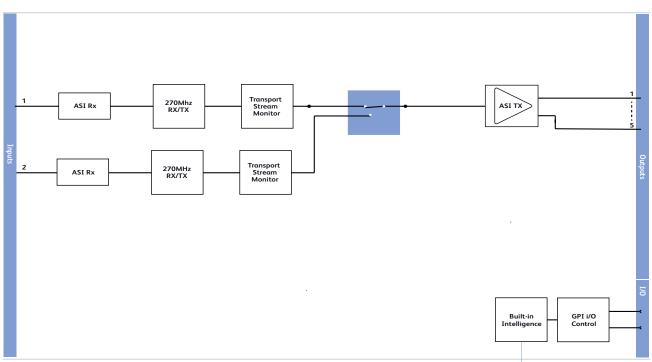
Order codes



IQASI2500-1B

ASI Transport Stream Switch & DA. 2 ASI inputs, 5 ASI outputs, 2 GPI/Os.

For more details on enclosure types please refer to Frames and Hardware section.



Block Diagram for IQASI2500-1B

Network intelligence, control and monitoring

IQASI25

ASI Transport Stream Switch and DA

Technical Specification

Inputs and Outputs Signal Inputs

ASI 1 ASI (270 Mbit/s) ASI 2 ASI (270 Mbit/s) Standards DVB-ASI, EN50083-9

Electrical Transformer coupled 75R 800mV p-p

Input Cable Length 100m (Image 1000HD)

Signal Outputs

Serial data 5 ASI (270 MBit/s)

Control Interface

GPI 2 (shared connector)
Connector / Format Standard SAM screw terminal

GPI Opto input 2.2KΩ to +5V, (1.6mA to ground)
GPO Relay rated 1A @ 30V DC switching to ground

Indicators

 Power
 OK
 (Green)

 CPU
 OK
 (Green flashing)

 Input Status
 OK
 (Green)

 Fail
 (Red)

Auto Green Lit = selected
Output source 1 Yellow Lit = selected
Output source 2 Yellow Lit = selected

RollCall Features

Status Input and Output alarm statuses
Input Input select: Auto, forced our GPI based

GPIO GPIO configuration
User memories 16 User configurable

Logging Input Status
Input Alarms
Output Status

Misc

RollTrack Controls On/off, Index, Source, Address, Command, Status,

Sending

Setup Versions, reset defaults, restart

Specifications

Electrical ASI transport stream

Connector / Format BNC

Standard SAM screw terminal

Power Consumption

Module power

consumption 4.5 W max (A frames)

4.5 PR (B frames)

IQDCO

SDI Changeover Switch

The IQDCO is a passive changeover switch with SDI video presence detection.

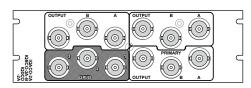
Features

- Passive SDI changeover switch
- Detection of carrier, SDI lock, line standard, EDH and embedded audio /data presence
- Automatic switch over on programmable condition(s)
- Continuity (A input) maintained with power loss or module removal
- Three programmable GPI/O's for control or tally
- Programmable switch over time delay
- · RollCall remote and card edge control
- RollCall fault logging
- Can be linked to trigger other changeover modules via RollTrack

Why should you choose this module?

- Ideal for conditions where switch over needs to be fully programmable. For example, carrier loss, the absence of embedded audio or any logical combination of conditions may trigger switchover
- Continuity (A input) maintained with power loss or module removal
- Three programmable GPI/O's for control or tally
- Programmable switch over time delay

Order codes

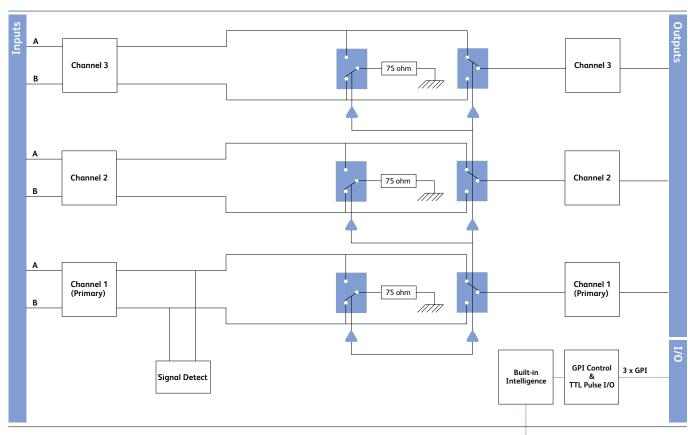


IQDCO-2A

SDI Video changeover switch.

1 primary, 2 secondary switches.

For more details on enclosure types please refer to Frames and Hardware Section.



IQDCO

SDI Changeover Switch

Technical Specification

Inputs and Outputs

Signal InputsPrimary switch 2 x SDI via BNC connectors

Standards SMPTE 259M-C-1997

Secondary switch 2 per channel (2 channels) via BNC

Signal Outputs

Primary switch 1 x SDI via BNC connector Standards SMPTE 259M-C-1997

Secondary switch 1 per channel (2 channels) via BNC

GPI I/O 3 x closing contact via BNC

Card Edge and RollCall Controls

Card Edge Controls (also available via RollCall)

Switch mode Manual / Auto

Manual switch A / B

EDH Reset Resets error flags (both inputs)

Local Selects default mode (cancels any RollCall

programmed conditions)

Indicators

Power OK Input Loss A Input Loss B

Audio presence A At least one channel of embedded audio

detected

Audio presence B At least one channel of embedded audio

detected

EDH A Present; Error-Minute: Error-Hour EDH B Present; Error-Minute: Error-Hour

Functions Available via RollCall Only

Switch rules Any logical combination of warnings and GPI

triggers

GPI/O program TALLY any input state or warning or set as trigger

Switch delay 0 to 10 s from trigger condition(s)

Reporting and logging Input Loss; Input Line Standard; EDH error; Audio

and data presence

Specifications

Signal Inputs Primary SDI (x 2)

Input return loss Better than 15 dB to 270 MHz (Output

terminated)

Maximum cable length >100 m PSF1/2 or equivalent Cable length is

defined as input cable length + output cable

nengn

Secondary (2 Channels)

Input return loss Better than –38 dB @ 5 MHz Note that the

secondary switches are not guaranteed to work with 270 Mbit SDI signals, but may do so in

some installations

Signal Outputs (Passive)

Primary

Output return loss Better than 15 dB to 270 MHz (Inputs A and B

terminated)

Secondary (2 Channels)

Output return loss GPI I/O (x 3) Better than –38 dB @ 5 MHz

Closing Contact Type
Output Sink Current 100 mA
Input Source Current 1 mA typical
Input Threshold Voltage 1 V typical

Power Consumption

Module power

characteristics

consumption 4 W Max (A frames)

3.5 PR (B Frames

IQACO

Analog Video Changeover Switch

The IQACO is a passive changeover switch with composite video presence detection. Both inputs are monitored for sync presence, sync amplitude and line standard. The condition for switch over may be programmed to be sync loss or video standard change.

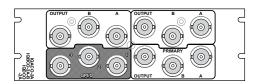
Features

- Passive composite / pulse changeover switch
- Automatic switch over on programmable condition(s)
- Detection of sync presence, sync amplitude and line standard
- Continuity (A input) maintained with power loss or module removal
- Three programmable GPI/O's for control or tally
- Programmable switch over time delay
- RollCall remote and card edge control
- RollCall fault logging

Why should you choose this module?

- Switch over on programmable condition(s) for fully automatic operation
- Fault detection triggers the unit to switch over to the alternative input and creates an alarm trigger to flag the problem
- All fault or warning conditions can be reported and logged over RollCall

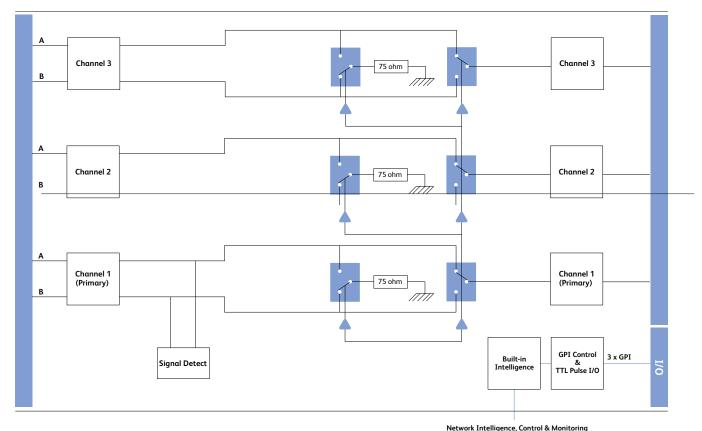
Order codes



IQACO-2A

Analog Video Changeover Switch. 1 primary, 2 secondary switches.

For more details on enclosure types please refer to Frames and Hardware Section.



Network Intelligence, Control & Monitorii

[○] Block Diagram for IQACO-2A

IQACO

Analog Video Changeover Switch

Technical Specification

Inputs and Outputs

Signal Inputs

Primary analog 2 per channel (1 channel) Composite/Black

Burst video via BNC

Secondary analog 2 per channel (2 channels) For low data rate

signals via BNC

Signal Outputs

Primary analog 1 per channel (1 channel) via BNC Secondary analog 1 per channel (2 channels) via BNC

GPI I/O 3 x closing contact via BNC

Card Edge and RollCall Controls

Card Edge Controls (also available via RollCall)

Switch mode Manual / Auto

Manual switch A / B

Local Selects default mode (cancels any RollCall

programmed conditions)

Indicators

Power OK

Input loss A Input loss B

Input standard A 525/625 Input standard B 525/625

Low sync A Low sync B

Functions Available via RollCall Only

Switch condition Any logical combination of warnings and GPI

triggers

GPI/O program Tally any input state or warning or set as trigger

Switch delay 0 to 10s from trigger condition(s)

Reporting and logging Input Loss; Input Line Standard; Low Sync Level

Specifications

Analog input level Standard levels ±6 dB

Input return loss

(primary) Better than 35 dB to 6 MHz (Output terminated)

Input return loss (secondary)

Better than 35 dB to 5 MHz (Output terminated)

Output return loss (primary)

Better than 35 dB to 6 MHz (Inputs A and B

terminated)

Output return loss (secondary)

Better than 35 dB to 5 MHz (Inputs A and B

terminated)

GPI I/O characteristics

Closing Contact Type
Output Sink Current 100 mA
Input Source Current 1 mA typical
Input Threshold Voltage 1 V typical

Power Consumption

Module power consumption

1 W Max (A Frames) 1 PR (B Frames)

HD/SD-SDI 5 x 2 Router

The IQSRT00 is a five input router/switcher for HD-SDI 1.5 Gbit/s, SD-SDI/DVB-ASI 270 Mbit/s and wide-band signals. This module provides a mixed HD/SD solution and includes both a bonus input and a bonus output when compared with the common 4 x 1 specification. Dual outputs and using just one slot in a 3RU enclosure mean that very powerful routing solutions can be built in a very compact space. Ideal as a comprehensive local HD/SD router, a range of RPAN control panels are available for easy construction of comprehensive control environments.

Features

- HD/SD-SDI router with SMPTE RP168 switching when timed to an external reference
- Standards supported:
 - HD-SDI to SMPTE292M
 - SD-SDI to SMPTE259M-C
 - DVB-ASI
- Choice of SD bi-level or HD tri-level reference switching
- Can be used to select between inputs of different standards
- Handles HD-SDI or SD-SDI/ASI sources with re-clocking
- Handles other wide-band signals without re-clocking
- Comprehensive button per cross-point, or multi-destination control from RPAN router control panel
- Optional RS-422 control with separate IQSPI00 module

Why should you choose this module?

- Very high density HD/SD-SDI routing, with over 53 cross-points per rack unit
- Second output for preview, monitoring, redundant path feeds and other purposes
- Will work with the RPAN control panels for simple network-connected routing installations
- HD and SD capable for mixed operation or to provide a future upgrade path
- Can be combined with other IQ Modular routers for mixed-format multi-level routing
- Can be used with HD and SD inputs simultaneously, with one output feeding HD and the other SD, ideal for wrapping around up and down converters

Order codes

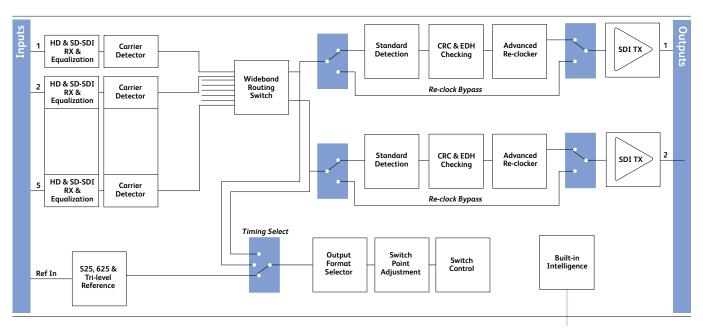


IQSRT0026-1A

HD/SD-SDI 5 x 2 Router. 2 HD/SD-SDI outputs.

For more details on enclosure types please refer to Frames and Hardware section.

HD/SD-SDI 5 x 2 Router



Block Diagram for IQSRT0026-1A

Network Intelligence, Control & Monitoring

Technical Specification

L _m		and	0	musta.
m	DUTS	ana	OUT	DUIS

Signal Input

Inputs 5 x Serial Digital Input(s)

Electrical 1.5Gbit/s HD-SDI, SMPTE 292M 270 Mbit/s SDI,

SMPTE 259M-C/DVB-ASI

Up to 140m Belden 1694A @ 1.5 Gbit/s Input cable length

Up to 350m Belden 1694A @ 270 Mbit/s

Analog reference 1 x Analog Reference to SMPTE240/ 274M and

Connector / format BNC/75ohm panel jack on standard SAM

connector panel

Return loss >-15dB

Signal Outputs

2 x Serial Digital Outputs Outputs

1.5Gbit/s HD-SDI, SMPTE 292M 270 Mbit/s SDI, Electrical

SMPTE 259M-C/DVB-ASI

Connector / format BNC/75ohm panel jack on standard SAM

connector panel

Return loss >-15dB

Controls

Indicators

Power OK CPU OK

OK (Green), Warning (Yellow), Error (Red) Status

RollCall Features

Router control Switching control of input to output channels Router configuration Displays current router channel allocation

Channel renaming Labelling of all input and output channels 16 x Save / Recall / Rename

User memories Logging Input Status (1-5)

CRC/EDH Error Input Standard Ref Status

Output 1/2 standard

RollTrack controls On/Off, Index, Source, Address, Command, Status, Sending

Input present - 1 to 5 Output 1 Tallies Output 2 Tallies

Reference OK Input Loss - 1 to 5

Unused

Specifications Inputs

RollTrack outputs

Reference source External – HD Tri-Level / SD Bi-level / Output

Video syncs

Power Consumption

Module power consumption

9W Max (A Frames) 8.5 PR (B Frames)

HD/SD-SDI 8 x 2 Router

The IQSRT10 is an eight input router/switcher for HD-SDI 1.5Gbit/s, SD-SDI 270Mbit/s, DVB-ASI and wide-band signals. This module offers a complete routing solution in a tiny package with GPI control, true tallies and 16 HD cross-points. By offering a full eight inputs and two outputs many local HD/SD routing requirements can be solved. The two feeds can be used as two independent destinations. Examples include main and redundant feeds, or main and preset outputs or even as a main and a preview output. The inclusion of true tallies in straight-forward tally per cross-point form enhances the robustness of compact low-cost routing solution over simpler dumb modular solutions.

Features

- HD/SD-SDI router with SMPTE RP168 switching when timed to an external reference
- Standards supported:
 - HD-SDI to SMPTE292M
 - SD-SDI to SMPTE259M-C
 - DVB-ASI
- Can be used to select between inputs of different standards
- Sixteen true tallies, providing feedback for all inputs on both outputs
- Two outputs of each destination
- Choice of SD bi-level or HD tri-level reference switching
- Handles HD-SDI or SD-SDI/ASI sources with re-clocking
- Handles other wide-band signals without re-clocking
- Comprehensive button per cross-point, or multi-destination control from RPAN router control panel, or from GPIs
- Optional RS-422 control with separate IQSPI00 module

Why should you choose this module?

- Very easy to control for creating simple solutions with built in GPIs and a choice of other control methods
- Suitable for critical applications such as main feed change-over with true tallies and duplicate outputs in an enclosure with dual redundant PSUs
- Second output for preview, monitoring, redundant path feeds and other purposes
- Can be combined with other IQ Modular routers for mixed-format multi-level routing
- Can be used with HD and SD inputs simultaneously, with one output feeding HD and the other SD, ideal for wrapping around up and down converters

Order codes

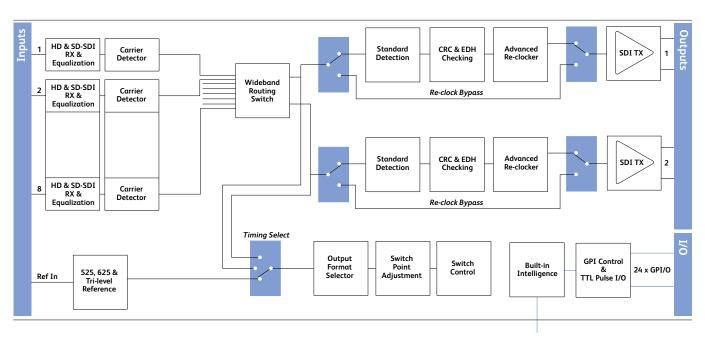


IQSRT1028-2A

HD/SD-SDI 8 x 2 Router. 2 x 2 HD/SD-SDI outputs.

For more details on enclosure types please refer to Frames and Hardware section.

HD/SD-SDI 8 x 2 Router



☐ Block Diagram for IQSRT1028-2A

Network Intelligence, Control & Monitoring

Technical Specification

Inputs and Outputs

Signal Input

Inputs 8 x Serial Digital Input(s)

Electrical 1.5Gbit/s HD-SDI, SMPTE 292M 270 Mbit/s SDI,

SMPTE 259M-C/DVB-ASI

Input cable length Up to 140m Belden 1694A @ 1.5 Gbit/s

Up to 350m Belden 1694A @ 270 Mbit/s

Analog reference 1 x Analog Reference to SMPTE240/274M and

RS1/0A

Connector / format BNC/75ohm panel jack on standard SAM

connector panel

Return loss >-15dB

Signal Outputs

Outputs 2 x 2 Serial Digital Outputs

Electrical 1.5Gbit/s HD-SDI, SMPTE 292M 270 Mbit/s SDI,

SMPTE 259M-C/DVB-ASI

Connector / format BNC/75ohm panel jack on standard SAM connector panel

Return loss >-15dB

Controls

Indicators

Power OK CPU OK

Status OK (Green), Warning (Yellow), Error (Red)

GPI Control

24 programmable

GPI/Os 8 Tallies Output 1 8 Tallies Output 2

8 Router Selection

8 Router Selection

RollCall FeaturesRouter control

Router control Switching control of input to output channels Router configuration Displays current router channel allocation

Channel renaming Labelling of all input channels

User memories 16 x Save / Recall / Rename

Logging Input Status (1-8)

CRC/EDH Error Input Standard

Ref Status Output 1/2 standard

RollTrack controls On/Off, Index, Source, Address, Command,

Status, Sending

RollTrack outputs Input present - 1 to 8

Output 1 Tallies Output 2 Tallies Reference OK Input Loss - 1 to 8

Unused

Specifications

Inputs

Reference source External – HD Tri-Level / SD Bi-level / Output

Video syncs

Power Consumption

Module power

consumption 11 W Max (A Frames)

10.5 PR (B Frames)

SAM offers high quality, technologically advanced yet cost effective solutions

IQ Modular





Loudness monitoring and control

Variations in loudness between programs and stations is a well known issue. Not only is the problem found during programs – the issue of loud commercials, where volume levels jump during commercial breaks, is a common complaint amongst digital television viewers and can even drive them away from a channel.

The solution is monitoring of channel output, however in today's cost-concious business environment there is little scope to provide appropriate levels of staffing to monitor and control audio levels manually. There exists a requirement for intelligent technologies that can address the issue as part of a wider scale transmission system.

IQ has a range of modules with built in loudness measurement and control for either stereo or 5.1 surround sound audio.

Using proven technology developed by Linear Acoustic, a leader in this field, IQ ensures your HD transmissions to contain high quality sound at the correct levels without the need for additional equipment and expense.

LT LINEAR ACOUSTIC

Audio processing from Linear Acoustic

Intelligent monitoring

Building on their experience of modern broadcast monitoring requirements SAM has developed Hyperion and Media Biometrics, entirely new ways to monitor the integrity of content that passes through every stage of the broadcast infrastructure. Designed on the belief that opinion-based human intelligence is a more effective way to validate content quality than simply monitoring the technical parameters of a video signal, Hyperion and Media Biometrics provides a set of intuitive processes that enable an in depth analysis of the video and audio data.

- They evaluate the content of a television signal as well as measuring the absolute technical properties of the signal carrying that content.
- They enable more sophisticated multi-channel content monitoring and significant new protections when airing premium, high-value television programs. Included with Hyperion are additional tools including
- Remote monitoring over IP via low bit rate video thumbnails
- Timecode logging for accurate event tracking
- Content identification from source to output using UMID metadata. In addition all IQ modules with RollCall capability contain standard monitoring parameters to aid total system monitoring.

Signal path protection

IQ signal protection modules employ dual synchronizers to enable re-timing of input signals and provides clean switch to/from backup feed.

Key benefits include;

- Rules based change-over with detection on both video and embedded audio parameters
- Change-over externally controllable via GPI and RollTrack messages from other modules, including Hyperion content analyzers
- Main, backup or follow selections for monitor outputs provide flexibility and enables preview of backup channel
- Full 16 channel audio passing around the synchronizers, delayed to match the video
- Auto PCM and Dolby detect to remove SRCs as required

Index

Control & Monitoring Bringing Peace of Mind to Broadcast Operations	30
Hyperion - Bringing Human Intelligence to Automated Broadcast Monitoring	44
Introduction	2
IQAAD00 4 Channel Audio Analog to Digital Converter	338
IQACO Analog Video Changeover Switch	354
IQADA00 Single/Dual Channel Analog Audio Distribution Amplifier	292
IQADA01 Analog Audio Distribution Amplifier - 2 x 7 Outputs	294
IQADBBG Multi-standard Analog Black Burst Generator with Genlock	296
IQAES00 Single/Dual Stream AES/EBU Distribution Amplifier	289
IQASI25 ASI Transport Stream Switch and DA	350
IQASI82 Dual ASI Transport Stream Monitor and Switch	64
IQBRK30 3G/HD/SD-SDI Re-embedder for 4 AES/EBU Audio Streams	265
IQCWM09-16 Fiber Optic Coarse Wave Division Multiplexer Module	189
IQDAA00 4 Channel Digital to Analog Audio Converter	340
IQDAVM Video and Audio Monitoring Encoder	333
IQDBD00/01 HD/SD-SDI 16 Channel AES/EBU Re-embedder with Dolby E/D Decoder	310
IQDBE00-03 HD/SD-SDI 16 Channel AES/EBU Re-embedder with Dolby E/D Encoder	314
IQDBT105 DVB-T2 & DVB-T Monitoring Receiver	66
IQDCO SDI Changeover Switch	352
IQDEC02 Golden Gate Decoder, Sync, Audio Embedder with Noise Reduction and Aux SDI Input	
– 12 bit	324
IQDEC04 Golden Gate Decoder, Synchronizer with Noise Reduction – 12 bit	328
IQDLY20/21 AES and Analog Audio Delay and Shuffler Module	320
IQDLY30 3G/HD/SD-SDI Video Delay Module	300
IQDMSES Multi-standard (PAL/PAL-N/ PAL-M/NTSC/SECAM) Encoder with Synchronizer - 12 bit	331
IQDMX10/12 SDI Synchronizer and 8 Channel AES De-embedder	221
IQDMX20 Frame Synchronizer with 4 Channel Analog Audio De-embedder	224
IQDMX30 3G/HD/SD-SDI De-embedder for 8 AES/EBU Audio Streams	252
IQDMX31 3G/HD/SD-SDI De-embedder for 4 AES/EBU Audio Streams	255
IQDMX32 Dual 3G/HD/SD-SDI De-embedder for 4 AES/EBU Audio Streams	258
IQDMX33 3G/HD/SD-SDI De-embedder and Frame Sync with AES/EBU and Analog Audio Outputs	248
IQDMX34 3G/HD/SD-SDI De-embedder for 8 Analog Audio Channels	262
IQDNC00 3G/HD/SD-SDI Down Converter with Synchronizer	85
IQDNC01 3G/HD/SD-SDI Down Converter with Analog Monitoring Outputs	106
IQDNC30 3G/HD-SDI Down Converter with Frame Synchronizer	81
IQDNC31 Dual Channel 3G/HD-SDI Down Converter with Frame Synchronizer	89
IQDNC32 3G/HD/SD-SDI Down Converter with AES I/O	93
IQDNC33 3G/HD/SD-SDI Dual Down Converter with AES I/O	97
IQDNC34 Dual Channel 3G/HD-SDI Down Converter with Analog Outputs	102

IQDSDES Monitoring Encoder and Distribution Amplifier	336
IQDSK00 HD/SD-SDI Linear Keyer	305
IQEAS00 3G/HD/SD-SDI Embedded Audio Shuffler and Processor	317
IQFDA30 3G/HD/SD-SDI Re-clocking Distribution Amplifier with Fiber I/O	177
IQFDA31 Dual Channel 3G/HD/SD-SDI Re-clocking Distribution Amplifier with Fiber I/O	179
IQGBE40/80 Ethernet Fiber Converter with 4/8 Port Switch	162
IQGP100-04 Configurable General Purpose Interface	27
IQH1A IQ 1U Modular Enclosure	18
IQH1P IQ 1U Passive Modular Enclosure	19
IQH3B IQ 3U Modular Enclosure	16
IQHCO30 3G/HD/SD-SDI Signal Protection Module	344
IQHCO31 3G/HD/SD-SDI Synchronized Signal Protection Module	347
IQHIP10 3G/HD/SD-SDI Hyperion Intelligent Processor Module	48
IQLOG00 HD/SD-SDI Logo Inserter	302
IQMBG80 8 Channel 3G/HD/SD-SDI Media Biometrics Generator	60
IQMCC30 3G/HD/SD-SDI Motion Compensated Frame Rate Converter	70
IQMDA00 HD/SD-SDI Monitoring Down Converter & Distribution Amplifier	270
IQMUX10/12 8 Channel Digital Audio Embedder with Synchronizer	217
IQMUX30 3G/HD/SD-SDI Embedder for 8 AES/EBU Audio Streams	232
IQMUX31 3G/HD/SD-SDI Embedder for 4 AES/EBU Audio Streams	235
IQMUX32 Dual 3G/HD/SD-SDI Embedder for 4 AES/EBU Audio Streams	238
IQMUX33 3G/HD/SD-SDI Embedder and Frame Synchronizer with AES/EBU and Analog Audio Inputs	228
IQMUX34 3G/HD/SD-SDI Embedder for 8 Analog Audio Channels	242
IQMUX60/61 Universal Audio Embedder	245
IQORX80 3G/HD/SD-SDI Multi-Channel Fiber Receiver	184
IQOSY10 3G/HD/SD-SDI Utility Frame Synchronizer with Fiber Interfacing	164
IQOSY30 3G/HD/SD-SDI Frame Synchronizer with Fiber Interfacing	169
IQOTR32 3G/HD/SD-SDI Flexible Fiber Optic Interfacing Module	173
IQOTR40-45 3G/HD/SD-SDI Multi-Channel Fiber Transceiver	186
IQOTX80-84 3G/HD/SD-SDI Multi-Channel Fiber Transmitter	182
IQPFC21-23 Single, Dual and Triple 2 x 2 Fiber Optic Coupler Modules	195
IQPFS22/24 Dual and Quad 1 x 2 Fiber Optic Splitter Modules	191
IQPFS41-43 Single, Dual and Triple 1 x 4 Fiber Optic Splitter Modules	193
IQQMD00 Quad-link-SDI Down Converter for Ultra HD Signals	79
IQQSM00 3G/HD/SD-SDI Quad Split Monitor	62
IQSAM00 3G/HD/SD-SDI Signal Assurance Module	56
IQSDA10/11 Reclocking SD-SDI Distribution Amplifier	282
IQSDA30 Dual Channel 3G/HD/SD-SDI Re-clocking Distribution Amplifier with RollCall	274
IQSDA31 Dual Channel 3G/HD/SD-SDI Equalizing Distribution Amplifier	278
IQSDA32 3G/HD/SD-SDI Re-clocking Distribution Amplifier with RollCall	276
IQSDA33 3G/HD/SD-SDI Fan-out Distribution Amplifier	279
IQSDA34 Triple Channel 3G/HD/SD-SDI Reclocking Distribution Amplifier with RollCall	280
IQSDA35 Dual Channel 3G/HD/SD-SDI Reclocking Distribution Amplifier with selectable outputs	272

IQSPI00 Serial Port Interface with RollNet	26
IQSRT00 HD/SD-SDI 5 x 2 Router	356
IQSRT10 HD/SD-SDI 8 x 2 Router	358
IQSYN00 SDI Frame Synchronizer with Embedded Audio Processing	215
IQSYN10 3G/HD/SD-SDI Frame Synchronizer	205
IQSYN11 3G/HD/SD-SDI Dual Channel Frame Synchronizer	212
IQSYN30 3G/HD/SD-SDI Frame Synchronizer with Embedded Audio Processing	202
IQSYN31 Dual 3G/HD/SD-SDI Frame Synchronizer with Embedded Audio Processing	208
IQSYN33 3G/HD/SD-SDI Frame Synchronizer with Advanced Audio Processing	198
IQUDC10 3G/HD/SD-SDI Up, Down and Cross Converter with Synchronizer	139
IQUDC12 3G/HD/SD-SDI Up, Down and Cross Converter with Sync and AES I/O	143
IQUDC30 3G/HD/SD-SDI Up, Down and Cross Converter	135
IQUDC31 Dual Channel 3G/HD/SD-SDI Up, Down and Cross Converter	147
IQUDC32 3G/HD/SD-SDI Up, Down and Cross Converter with AES I/O	151
IQUDC33 3G/HD/SD-SDI Dual Up, Down and Cross Converter with AES I/O	155
IQUDC34 3G/HD/SD-SDI Universal Up, Down and Cross Converter	74
IQUPC00 HD/SD-SDI Up Converter with Synchronizer	114
IQUPC01 HD/SD-SDI Up Converter with Synchronizer and Analog Interfacing	131
IQUPC30 SDI Upconverter with Frame Synchronizer	110
IQUPC31 Dual Channel SDI Upconverter with Frame Synchronizer	118
IQUPC32 3G/HD/SD-SDI Up Converter with AES I/O	122
IQUPC33 3G/HD/SD-SDI Dual Up Converter with AES I/O	126
IQVDA00/01 Analog Video Distribution Amplifier with RollCall Control	285
IQVDA02/03 Analog Video Distribution Amplifier	287
Media Biometrics - Tracking Content – The Power Of Media Biometrics	52
RollCall Control Panel - Windows PC Based Configuration and Control	40
RollMap Infrastructure Management System for Broadcast Operations	34
RollMechanic RollCall Network Managment Tool	41
RollMIDSRV RollCall Middleware Services - System Logging and Monitoring Services for RollCall	38
RollPod 1U Configurable Control Panel	24
RollPod 3U Configurable Control Panel	22
RollSNMP Monitor SNMP Compliant Agents from other Vendors within RollMap	36
RPAN Router Control Panel	21
RollUSB RollCall USB Interface Unit	28

